

ALAMEDA COUNTY TRANSPORTATION COMMISSION

2021 Priority Development Area Investment and Growth Strategy





A presentation to the Planning, Policy and Legislation Committee Alameda CTC Staff

January 2022

Overview

- Background
 - Priority Development Areas (PDAs)
 - > PDA Investment & Growth Strategy (IGS)
- Key Findings
 - Mobility & Housing Trends
 - Planned Transportation Investments
- Action: It is recommended that the Commission approve the 2021 Priority Development Area Investment & Growth Strategy (PDA IGS) for submittal to MTC by January 30, 2022.



2021 PDA IGS Update

Linking Transportation and Land Use

Priority Development Areas

- Regional framework for focusing future growth around transit
- Locally nominated and implemented
- Over half of region's PDAs are in Alameda and Santa Clara counties



PDAs in Dublin and Pleasanton with rail stations and major bus lines (2019).



2021 PDA IGS Update

3

PDAs in Plan Bay Area 2050

- Transit-Rich Area: Have existing highquality transportation infrastructure to support additional growth in their communities.
- Connected Community: Offer basic transit services and have committed to policies that increase mobility options and reduce automobile travel.



BART at Fruitvale Village, Oakland



2021 PDA IGS Update

Advancing 2020 CTP Goals

2020 CTP Economic Vitality Goal:

Support the growth of Alameda County's economy and vibrant local communities through a transportation system that is safe, reliable, efficient, cost-effective, high-capacity and integrated with sustainable transit-oriented development facilitating multimodal travel.

90% of priority projects in 2020 CTP are in or provide access to county's PDAs





2021 PDA IGS Update

5

PDA Investment & Growth Strategy (PDA IGS)

- IGS shows linkages between planned investments & growth
- Periodic updates to IGS:
 2014 first submittal, 2017 update
- MTC: Required IGS for Cycle 2 of One Bay Area Grant (OBAG) program funding for transportation
- Upcoming OBAG Cycle 3 call for projects will continue to emphasize investments in PDAs



Image credit: Noah Berger via MTC website

ALAMEDA County Emportation Commission

2021 PDA IGS Update

2021 PDA IGS

Required Elements:

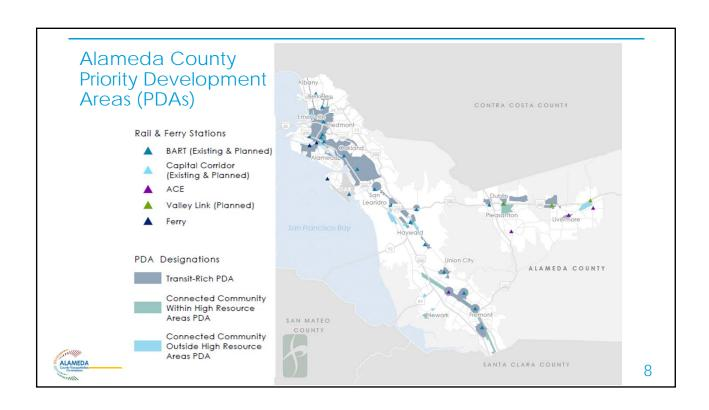
- 1. Mobility & housing trends in PDAs
- 2. Affordable housing project pipeline
- 3. Planned transportation projects & programs in PDAs

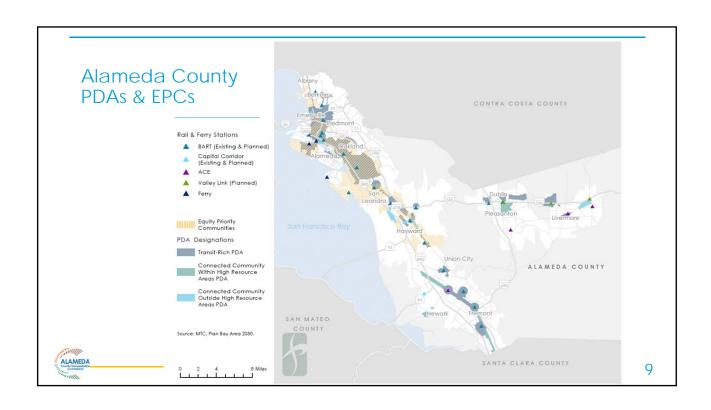
Next Steps:

- Summer 2021: MTC released guidelines for 2021 PDA IGS
- Fall 2021: Staff worked with ACTAC to draft update
- Jan 30th, 2022: Final 2021 PDA IGS due to MTC



2021 PDA IGS Update



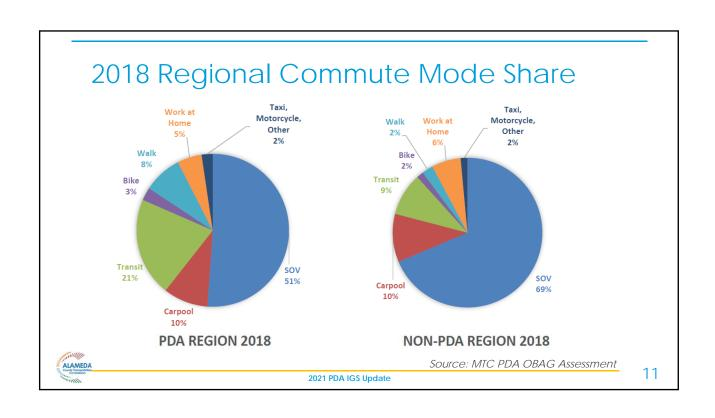


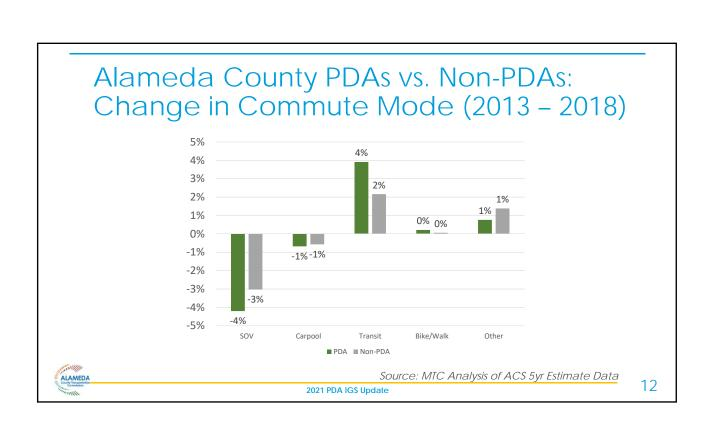
PDA Trends: Mobility & Housing

Key Findings

- Commute mode share was more multimodal in PDAs vs. non-PDAs, a trend that has been increasing over time
- Alameda County jurisdictions permitted over a quarter of all regional housing units between 2014 – 2019
- The majority of recently permitted housing and planned affordable developments in the pipeline are in PDAs







Permitted Housing in PDAs (2014 – 2019)

Jurisdiction	Total Permitted Units	Units in PDAs	Affordable Units*
Alameda County	~ 37,000	~ 70%	~ 10%
Bay Area Region	~ 137,000	~ 60%	~ 10%

^{*}Affordable to low or very low-income households (those earning less than 80% of the AMI). Note: Figures are approximate due to ongoing issues with permit data.

Affordable Housing in Alameda County

- Higher share of units permitted in PDAs between 2014 2019 were affordable compared to non-PDAs
- Going forward, the majority of deed-restricted affordable units currently in the pipeline are located in PDAs



Source: Annual Progress Reports, verified by Jurisdictions

2021 PDA IGS Update

13

PDA Transportation Needs: Planned Investments

Key Findings

- Majority of priority projects in 2020 CTP are in PDAs
- Projects serving PDAs support CTP and regional goals
- Significant needs identified for general infrastructure upgrades in PDAs, in addition to transportation



2021 PDA IGS Update 14

Planned Transportation Projects in PDAs

91 Projects from 2020 CTP 10-Year Priority List are in or serve PDAs

- ➤ 40% Multimodal corridors & complete streets
- > 35% Transit
- ➤ 20% Active transportation & safety
- Project Location
 - > 60% in Equity Priority Communities (EPCs)
 - > 80% on High Injury Network (HIN)
 - ➤ 65% will serve affordable housing in the pipeline
- Planned Investment: \$8 Billion



2021 PDA IGS Update

15

General Investments Needed for PDAs

- Transportation Infrastructure Needs
 - Local streets & general upgrades
 - Travel Demand Management (TDM)
 - Active Transportation & Safety
- Planned Investment: \$13.5 Billion
- Non-Transportation Needs
 - Parks & open space, broadband networks, public utilities



Doyle Street Bike/Ped Improvements in Emeryville



2021 PDA IGS Update

Conclusion

The 2021 PDA IGS:

- Affirms 2020 CTP goals
- Highlights need for integrating transportation investments and land use
- Fulfills MTC requirements

Going Forward:

 Well poised for upcoming OBAG Cycle 3 with significant transportation investments identified in or serving PDAs



2021 PDA IGS Update

17

Summary of Revisions

Revisions for Final PDA IGS & January Commission Action

- Update affordable housing pipeline map to reflect additional developments identified by ACTAC
- Sort project list by sponsor agency
- Incorporate comments from January ACTAC and PPLC
 - Alameda & Livermore minor map updates



2021 PDA IGS Update 18

Action

It is recommended that the Commission approve the 2021 Priority Development Area Investment & Growth Strategy (PDA IGS), which provides information on planned transportation projects in Priority Development Areas (PDAs) in Alameda County and documents housing data, for submittal to MTC by their deadline of January 30, 2022.



2021 PDA IGS Update

19

20

Questions?



2021 PDA IGS Update