Vehicle Registration Fee Expenditures Across All Programs FY 13-14 Report Card

City of Piedmont

FY 13-14 Planned Projects

Program		Expenditures (13-14	penditures L3-14	Unspent Amount FY 13-14		Unspent Percentage
Local Road Improvement/Repair Program	\$	-	\$ - \$		-	-
Tota	ls: \$	-	\$ - \$		-	-

FY 13-14 Capital Fund Reserve (FY 13-16 Capital Reserve Window)

Program		Planned FY 13-14	Actual Expend FY 13-14		Unspent Amount FY 13-14	Unspent Percentage
Local Road Improvement/Repair Program	\$	91,575	\$	- \$	91,575	100%
Totals	:\$	91,575	\$	- \$	91,575	100%

FY 13-14 Capital Fund Reserve (FY 14-17 Capital Reserve Window)

Program		Planned FY 13-14	Actual Expenditures FY 13-14	Unspent Amount FY 13-14	Unspent Percentage
Local Road Improvement/Repair Program	\$	39,425	\$ -	\$ 39,425	100%
То	tals: \$	39,425	\$-	\$ 39,425	100%

FY 13-14 Operations Fund Reserve

Program		Planned FY 13-14		al Expenditures FY 13-14	Unspent Amount FY 13-14	Unspent Percentage
Local Road Improvement/Repair Program	\$		- \$	- \$	-	-
Tota	ls: \$		- \$	- \$	-	-

FY 13-14 Undesignated Fund Reserve

Program		Planned FY 13-14		Actual Expenditures FY 13-14	Unspent Amount FY 13-14	Unspent Percentage
Local Road Improvement/Repair Program	\$	6,30)2 \$	-	\$ 6,302	100%
т	otals: \$	6,30	2\$	-	\$ 6,302	100%

TABLE 1

LOCAL STREETS AND ROADS PROGRAM

Vehicle Registration Fee Revenues and Expenditures

AGENCY NAME :	City of Piedmont
DATE :	11/14/2014

Column A	Column B	Column C	Column D	Column E	Column F	Column J	Column K	Column L	
Vehicle R	legistration Fee Di	rect Local Distribut	tions Fund Balance	e FY 13-14	Other VRF E	Expenditures	Non-VRF Funds	FY 13-14	
Beginning	VRF Revenues and Expenditures Ending					List the specific types of non-VRF Funding including MB.*			
FY 13-14 Beginning of Year VRF Fund Balance	· ,	FY 13-14 VRF Interest		FY 13-14 End of Year VRF Fund Balance \$ 141,877	Other VRF Expenditures (Must match Table 2: Column M) \$ - \$ -	Total Other VRF Expenditures	Non-VRF Funding Source Measure B Funds**	Non-VRF Expenditures (Must match Table 2: Column N + 0)	
automatically drawn from Table 2	1 and Table 2 (corresponding	Total from Table 2:	\$ -		\$-				
expenditures fund totals) to ensu number must match each other.	. –								
number must match each other.		J							
Column Descriptions									
	VRF Direct Local Distribution	VRF Interest:	VRF Expenditures:		Other VRF Expenditures:				
	Program Revenue:	Value is the VRF Interest earned			This includes VRF grant funds. F				
0 /	Value is the actual VRF revenues for FY 13-14.	on unspent funds.	audit report figure AND total sum of VRF Direct Local		expenditures calculated on Tabl	le 2: Column M.			
balance reported in FY 13-14.	Tevenues for FT 15-14.		Distribution Program						
If there is a variance, explain in			expenditures calculated on						
the additional information			Table 2: Column L.						
section below.									
						the bottom right are automatically	Total Non-VRF:	\$-	
						2 (Sum of Column N and Column O) able 1's non-VRF expenditures values	Total Non-VRF Table 1:	\$ -	
					must match the sum of Table 2'		Total Non-VRF Table 2:	\$ -	

Additional Information: Use the Box Below to clarify revenues and expenditures.

There were no expenditures in FY 13/14

* Non-VRF Funding includes any non-VRF funding sources such as state, federal, or local funding.

**Report Measure B expenditures for Local Streets and Roads in this section. Inputted MB values must match reported MB expenditures in the MB Local Streets and Road Compliance Reporting Form (completed separately) i.e. Table 2 (Column L).

		AGENCY NAME :	City of Piedmont													
		DATE:	11/14/2014													
Project Description						Status		De	iverables	Expenditures FY 1				3-14		
	Index	Column A	Column B	Column C	Column D	Column E	Column F	Column G	Column H	Column I	Column J	Column K*	Column L**	Column M**	Column N	Column (
Index No.		Project	Project Phase (Drop-down Menu)	Project Type (Drop-down Menu)	Project Name	Project Description	Project Benefits (describe project's benefit to the implementation area)	Project Status (at the end of FY 13-14) (Drop-down Menu)	Quantity Completed in FY 13-14	Units for Quantity (Drop-down Menu)	Description (other details about unit or quantity)	Estimated Completed Quantity Funded by VRF (auto calculates)	VRF LSR Direct Local	Other VRF LSR Expenditures (Grants)	Non-VRF Funding Expenditures (Measure B)	Non-VRI Funding Expenditu (federal & sta grants, city/lo funds, etc.)
1																
2																
3																
4																
5																
6																
/																
8																
10																
10																
12																-
13																
14																
15																
16																
17																
18																
19																
20																
21																
22																
23																
24																
25																
	itions for each drop-down	n menu appear as Commo	ents (scroll over the column title	e or in the Review mode, choose	"Show All Comments"). The document is s	set up to print Comments at the e	nd.					TOTALS:	\$	- \$ -	- \$ -	- \$

Additional Information: Use the Box Below to clarify expenses or to provide additional information.

There were no expenditures in FY 13/14

Pull Down Menu Options			
	Bike/Ped	Scoping, Feasibility, Planning	Bike Parking
	Mass Transit	Environmental	Bikeways and Multiuse Paths
	Streets and Roads	PS&E	Bridges and Tunnels
	Other	Right-of-Way	Education and Promotion
		Construction	Equipment and New Vehicles
		Maintenance	Operations
		Operations	Pedestrian Crossing Improvements
		Project Completion/Closeout	Sidewalks and Ramps
		Other	Signage
			Signals
			Staffing
			Street Resurfacing and Maintenance
			Streetscape / Complete Streets (describe in Column E)
			Traffic Calming
			Welfare to Work Operations
			Other (describe in Column E)

Alameda CTC Programs Annual Compliance Report 2013-2014 Reporting Year TABLE 2 LOCAL STREETS AND ROADS PROGRAM

Vehicle Registration Fee Expenditures and Accomplishments (FY 2013-14)

* Column K: (Total VRF Dollars Spent X Total Quantity) / Total Project Cost = Total VRF-Funded Quantity

** Columns L: The dollar figures inputted must be consistent with your agency's Audited Financial Statements.

Planning in FY 13-14 Initiated in FY 13-14 Continuing or Ongoing Closed Out in FY 13-14

Bike Parking Spaces

Intersections Lane Miles Linear Feet Number of People/Passengers Number of One-Way Unduplicated Trips Square Feet Vehicles Purchased Other (describe in Column J)

		Approvals
umn O	Column P	Column Q
n-VRF	Column P	
nding nditures ral & state c, city/local	Total Project Cost (L+M+N+0=P)	Did the Governing Board Approve this Project?
ds, etc.)	(auto calculates)	(Drop-down Menu)
	\$-	
	\$-	
	\$-	
	\$ - \$ - \$ - \$ - \$ - \$ - \$ - \$ - \$ - \$ -	
	\$-	
	\$-	
	\$-	
	\$-	
	\$-	
	\$ -	
	\$-	
	\$ - \$ - \$ - \$ - \$ - \$ -	
	\$-	
	\$ -	
	\$ -	
	\$ - \$ - \$ - \$ - \$ - \$ -	
	\$ -	
	\$ -	
	\$ -	
	\$ - \$ - \$ -	
	\$ -	
	\$ -	
	\$ -	
	\$ - \$ - \$ - \$ -	
-	\$ -	

Yes No

Cell: C11

Comment: Project Category:

Bicycle: Bicycle project. Bike/Pedestrian: Bicycle and pedestrian project.

Pedestrian: Pedestrian project.

Cell: D11

Comment: Project Phase:

Scoping, Feasibility, Planning: Early capital project phases, such as project scoping, feasibility studies, and planning.

Environmental: Preparation of environmental documents, such as those related to the California Environmental Quality Act (CEQA) or the National Environmental Policy Act (NEPA). Right-of-Way: Preparing documentation needed to secure or dispose of property rights for project.

Plans, Specifications and Engineering (PS&E): Development of the preliminary engineering and engineering estimates.

Construction: Construction of a new capital project,

Maintenance: Maintenance, repairs, renovation, or upgrade of existing facility or infrastructure.

Operations: Operations such as transit, which may include routine maintenance and procurement, or lease of vehicles/equipment; intelligent transportation systems; or corridor system management. Project Completion/Closeout: Inspection/project acceptance, final invoicing, final reporting, and processes for closing out project.

Other: Use if none of the above apply, and define the project phase by selecting Project Type (Column C) and describe the phase under Project Description (Column E).

Cell: E11

Comment: Project Type:

Bike Parking: Bike racks and lockers, bike shelters, attended bike parking facilities, and bike parking infrastructure.

- Bikeways (non-Class I): Bike lanes (Class II), bike boulevards, side paths, bike routes (Class III), at-grade bike crossings. Includes bikeway maintenance.
- Bridges and Tunnels: Bicycle-pedestrian crossings above or below grade.
- Education and Promotion: Marketing, education, information, outreach, promotional campaigns, and programs.
- Master Plan: Bicycle and/or pedestrian master plan development.

Multiuse Paths (Class I): Pathways (Class I) for bicyclists, pedestrians, and other non-motorized modes. Includes maintenance of multiuse paths.

Operations: Operations such as transit, which may include routine maintenance and procurement, or lease of vehicles/equipment; intelligent transportation systems; corridor system management or program management. Pedestrian Crossing Improvements: At-grade pedestrian crossing improvements such as crosswalks, roadway/geometric changes, or reconfiguration specifically benefiting pedestrians. Safety Improvements: Infrastructure improvements for bicyclists and pedestrians not covered by other project types on the list.

Sidewalks and Ramps: New sidewalks, sidewalk maintenance, curb ramps, stairs/ramps for pedestrian and Americans with Disabilities Act access.

Signage: Warning, regulatory, way finding, or informational signage. Includes signage maintenance.

Signals: New traffic signals or crossing signals for pedestrians and/or bicyclist, signal upgrades, countdown signals, audible signals, and video detection.

Staffing: Salary and benefits for staff to support projects, programs, or services.

Streetscape / Complete Streets: Improvements that are part of a complete streets or streetscaping improvement project. Describe project in the Project Description and specific accomplished improvements in the deliverables section.

Traffic Calming: Infrastructure primarily aimed at slowing down motor vehicle traffic.

Other: Use if none of the Project Types apply or for projects that consist of multiple types of improvements. Describe the type under Project Description (Column E).

Cell: |11

Comment: Project Status:

Choose project status on June 30, 2014:

- Planning in FY 13-14,
- Initiated in FY 13-14,
- Continuing or Ongoing, or
- Closed Out in FY 13-14.

Cell: J11

Comment: Quantity Complete includes itemizations such as square feet, lane miles, linear feet, etc.

Cell: K11

Comment: Units for Quantity:

Select from the drop-down menu and add any details about the unit or quantity in Column J.

Bike Parking Spaces: Number of bike parking spaces created. Indicate Number of racks or lockers installed in Column J.

Lane Miles: Measurement to describe length of roadway, street improvements, and bicycle facilities.

Linear Feet: Measurement to describe sidewalk and pedestrian facilities improvement lengths.

Square Feet: Measurement to describe building, floor plan specifications, landscaping, etc.

Cell: M11

Comment: Completed Quantity funded by Measure B: This column auto-calculates based on the following.

(Total Measure Dollars Spent X Total Quantity) / Total Project Cost = Total MB-Funded Quantity

Cell: S11

Comment: Governing Board Approval

All VRF funded projects must have governing board approval i.e. approval as part of a Capital Improvement Program, Budgetary document, grant/resolution, bike/pedestrian plan, etc.

AGENCY NAME : City of Piedmont

DATE : 11/14/2014

DASHBOARD SUMMARY - AUTO CALCULATED REFERENCE TABLES

Total Vehicle Registration Fee Ava	allable in i	-14-15	
FY 13-14 VRF Ending Direct Local Distribution Balance	\$	141,877	
FY 13-14 Balances			VRF Plan
Planned Project Balance ¹	\$	-	VRF FY 1
FY 13-16 Capital Reserve Window Balance ²	\$	91,575	VRF FY 1
FY 14-17 Capital Reserve Window Balance ²	\$	39,425	VRF Ope
FY 13/14 Operational Reserve Balance ³	\$	-	VRF Und
FY 13/14 Undesignated Reserve Balance ⁴	\$	6,302	
FY 13/14 Actual vs. Projected Revenue ⁵	\$	17,307	
Sub-total ⁶	\$	154,609	
Subtract FY 13-16 Capital Reserve Commitment	\$	(91,575)	
Subtract FY 14-17 Capital Reserve Commitment	\$	(39,425)	
FY 14-15 Uncommitted Rollover Funds	\$	23,609	
FY 14-15 VRF Projected Revenue	\$	44,662	Prepopulated proje
Total FY 14-15 VRF Funds Available7	\$	68,271	This amount must e
Box 1 Notes: 1. Auto populated from Box 4's Balance, only shows	positive balances	S.	
2. Last Year's Identified Capital Reserve Total subtra	ct FY 13/14 Exper	nditures	
3. Auto populated from Box 8's Operation Balance.			

3. Auto populated from Box 8's Operation Balance.

4. Auto populated from Box 10's Undesignated Balance. 5. Amount is Actual Distributions subtract Last Year's provided Revenue Projections.

6. Sub-total Balance should match FY 13-14 VRF Ending Balance, noted in the top of Box 1.

7. Funds Available to Allocate to planned and reserve (ODD Numbered Boxes) project/categories. This amount should equal the total in Box 3.

SECTION 1: VRF Planned Projects (unreserved funds)

	BOX 4 VRF PLANNED PROJECTS (unreserved fun FY 13-14 PLANNED VS ACTUAL EXPENDITU			BOX 5 FY 14-15 VRF PLANNED PROJECTS (unreserved funds)				
ndex Local Project No. No. Project Name	Phase .	Planned	TRACKING FY 13-14 (Prior Year's) PLANActual Expenditures FY 13-14Provide an explanation for positive or negative balance & fund reallocation. Indicate N/A if no balance or reallocation.	Index No. Local Project No. Project Name	Phase Planned Projects FY 14-15 Governing Body Approved? (Yes or No)	Describe the Project's Status as of June 30, 2014.		
1	Total	FY 13-14	\$ - \$ - \$ -	1	Söge Image: Solution of the second			
2	Total	s + s	\$ - \$ - \$ - \$ - \$ -	2	Total \$ -			
3	Total		\$ - \$ - \$ - - \$ - \$ - \$ -	3	See			
4 E	Total	\$	\$ - \$ - \$ - \$ - \$ - \$ -	4 E	Jave Total Same			
6	Total	\$	\$ - - \$ - \$ - \$ - \$ - \$ -	6	Image: Constraint of the second se			
,	Total		\$ - \$ - \$ - \$ -	7	Total \$ See - Total \$ Total \$			
	So Se Contraction of the second secon		\$ - \$ - \$ -	8	Total \$ -			
	Total	s - 5	\$ - \$ - \$ - \$ - \$ - \$ -	9	Jage Jage <td></td>			
	Total	s ;	\$ - \$ - - \$ - \$ - \$ - \$ -	10	Total \$ -			
1	Total	\$	3 - \$ - - \$ \$ - \$ - \$ -	11	Total \$ -			
3	Total		\$ - - \$ \$ - \$ - \$ - \$ -	13	Total \$ -			
	Total TOTAL FY 13-14 PLANNED VS ACTUAL EXPENDITURES	\$ - \$	- \$ - - S - Unspent		Total \$ TOTAL FY 14-15 \$ PLANNED PROJECTS \$			

Alameda CTC Programs Annual Compliance Report 2013-2014 Reporting Year TABLE 3 LOCAL STREETS AND ROADS PROGRAM Vehicle Registration Fee Planned Projects and Fund Reserves

		BOX 2						
Total Vehicle Registration	on Fee l	FY 13-14	Plai	nned vs. A	ctu	al Expendit	ures	
	P	Planned		Actual		Unspent	% Unspent	
VRF Planned Projects	\$	-	\$	-	\$	-	-	
VRF FY 13-16 Capital Reserve Window	\$	91,575	\$	-	\$	91,575	100%	Unspent VRF Capital Fund Reserve Dollars must be explained and reallocated
VRF FY 14-17 Capital Reserve Window	\$	39,425	\$	-	\$	39,425	100%	within the respective Windows.
VRF Operation Reserve	\$	-	\$	-	\$	-	-	
VRF Undesignated Reserve	Ś	6,302	\$	-	\$	6,302	100%	

			BOX 2a				
			CAPITAL RESERVE T	RACKING			Box 2a Notes:
		REA	LLOCATION VERIFIC	ATION TOOL			1. Original identified is the amount set in prior year's compliance report.
l projection		Original	Expended	Amount To	Amount	Remaining	2. Unspent fund balance originally committed to the reserves that must be reallocated within the respective reserve windows.
nust equal Box 3.	Window	Allocation ¹	FY 13-14	Allocate ²	Allocated ³	to Allocate ⁴	3. Amount identified by Recipient in the Capital Reserve Box 6 and 7.
	FY 13-16	\$ 91,575	\$-	\$ 91,575	\$ 91,575	\$-	4. Remaining amount should be zero to indicate identification of all originally identified Capital Reserve Funds.
	FY 14-17	\$ 39,425	\$ -	\$ 39,425	\$ 39,425	\$ -	5. Alameda CTC may request additional information to determine recipient's compliance with the Timely Use of Funds Policies.

General Directions

There are FOUR Sections on this worksheet to be completed by the local agency. Complete the EVEN Boxes first, and then the ODD Boxes.

1. In the EVEN Numbered Boxes, enter the FY 13-14 Actual Expenditures that occurred. 2. In the ODD Numbered Boxes, allocate the Total VRF FY 14-15 Funds Available (Box 1, Total in ORANGE) to planned and reserve projects/categories.

Note Box 1-3 are auto populated for reference based on information inputted in Box 4-11

	BO	X 3						
Total Vehicle R	egistration Fee FY 14-1		Allocation 9	Summary				
Category	FY 14-15	FY 15-16	FY 16-17	FY 17-18	TOTAL			
VRF Planned Projects	\$			\dots	\$-	Max.	%	Max. %
VRF Capital Reserve	\$ -	\$-	\$ 68,271	\$-	\$ 68,271	Allocation	Allocated	Allowed
VRF Operational Reserve	\$ -			χ	\$-	\$ 22,331	0%	50%
VRF Undesignated Reserve	\$			χ	\$-	\$ 4,466	0%	10%
TOTAL VRF	\$-	\$-	\$ 68,271	\$-	\$ 68,271	Total amount must	equal Box 1.	

BUX 3a		
VRF FY 14/15 Allocation V	/eri	fication
BOX 1: Available VRF Funds	\$	68,271
BOX 3: Allocated VRF Funds	\$	68,271
Remaining Amount	\$	(0
Remaining Amount should reflect ZERO to	indi	cate identification
of all available VRF fun	ds.	

DOV 2a

AGENCY NAME : City of Piedmont

DATE : 11/14/2014

				BOX 6					BOX 7	
	CAPITAL FUND RESERVE FY 13-14 PLANNED VS ACTUAL EXPENDITURES								CAPITAL FUND RESERVE FY 14-15 THROUGH FY 17-18	
Index No.	Local Project No.	Project Name	Original and Revised Reserve Windows	Phases	Planned FY 13-14	Actual Expenditures FY 13-14	Unspent Amount FY 13-14			FY 13-16 1
1	CR-0602	Corporation Yard Paving Project	Original Plan: FY 13-16Actual / Confirm Original PlanFY 14-17 WindowNew FY 15-18 WindowOriginal Plan: FY 13-16Actual / Confirm Original PlanOriginal Plan: FY 14-17FY 14-17 WindowNew FY 15-18 WindowNew Phase - Using FY 13-16 FundsNew Phase - Using FY 14-17 FundsNew Phase - Using FY 15-18 FundsYEARLY TOTALS	PS&E PS&E PS&E PS&E Construction Constr	\$ 30,000	\$ - \$ - \$ - \$ - \$ - \$ - \$ - \$ - \$ - \$ - \$ - \$ - \$ - \$ - \$ - \$ - \$ - \$ - \$ -	\$ 30,000 \$ \$ 61,575 \$ 39,425 \$ 39,425 \$ \$ \$ \$ 131,000	100%	FY 14-15FY 15-16FY 16-17FY 17-18 $\$$ $\$$ \blacksquare \blacksquare \blacksquare $\$$ $\$$ \blacksquare \blacksquare \blacksquare $\$$ $\$$ \blacksquare \blacksquare \blacksquare $\$$ $\$$ $\$$ \blacksquare \blacksquare $\$$ $\$$ \blacksquare \blacksquare \blacksquare $\$$ $\$$ \bullet \blacksquare \blacksquare $\$$ \bullet \blacksquare \blacksquare \blacksquare $\$$ \bullet \bullet \bullet \blacksquare $\$$ \bullet $\$$ \bullet \bullet $\$$ \bullet \bullet \bullet \bullet $\$$ \bullet	\$ 33 \$ \$ \$ \$ \$ \$ \$
Index No.	Local Project No.	Project Name	Original and Revised Reserve Windows	Phases	Planned FY 13-14	Actual Expenditures FY 13-14			FY 14-15 FY 15-16 FY 16-17 FY 17-18	FY 13-16 T
2		Annual Paving Project	FY 13-16 Window FY 14-17 Window New FY 15-18 Window New Phase - Using FY 13-16 Funds New Phase - Using FY 14-17 Funds New Phase - Using FY 15-18 Funds	Construction Construction Construction Total Project Cost		\$ - \$ - \$ - \$ - \$ - \$ - \$ - \$ - \$ -			\$ $$$ <td>\$9 \$ \$ \$ 9</td>	\$9 \$ \$ \$ 9

SECTION 2: VRF Capital Fund Reserve

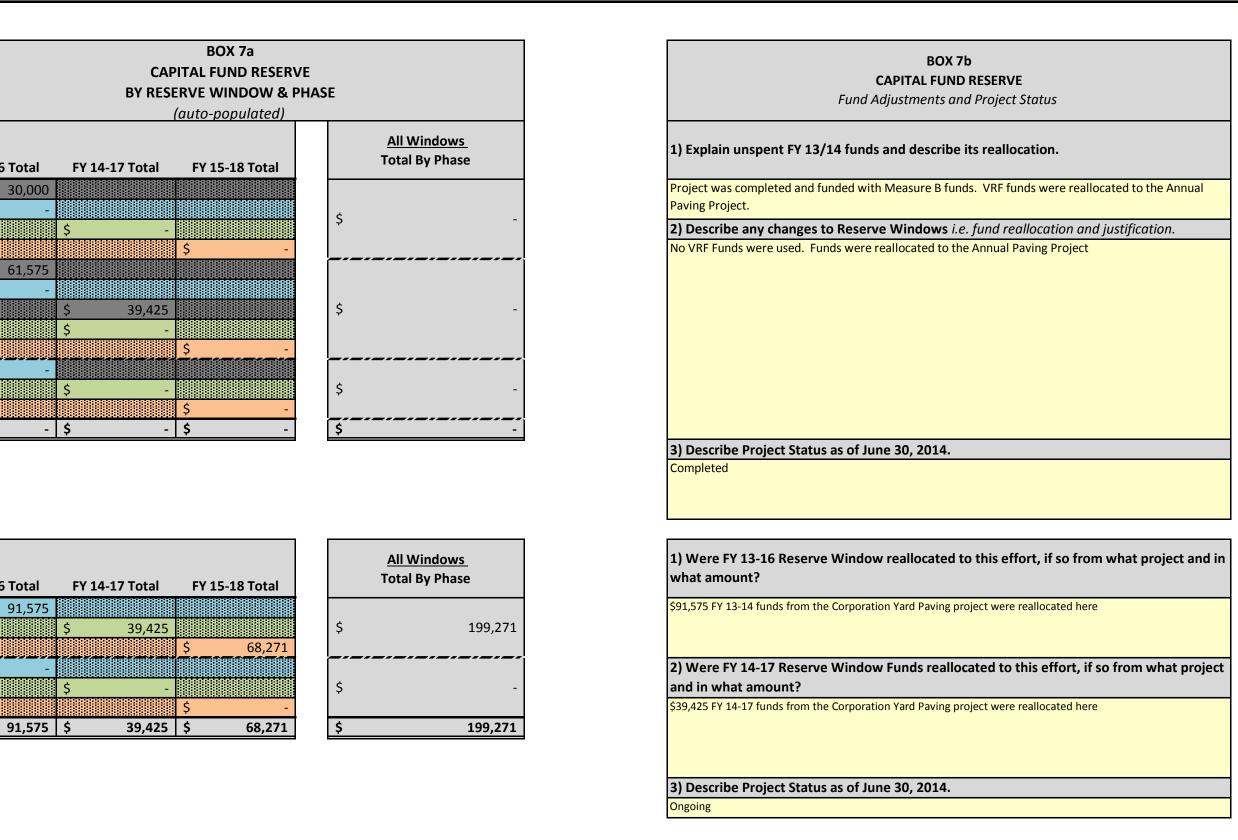
Alameda CTC Programs Annual Compliance Report 2013-2014 Reporting Year TABLE 3 LOCAL STREETS AND ROADS PROGRAM Vehicle Registration Fee Planned Projects and Fund Reserves


General Directions

There are FOUR Sections on this worksheet to be completed by the local agency. Complete the EVEN Boxes first, and then the ODD Boxes.

In the EVEN Numbered Boxes, enter the FY 13-14 Actual Expenditures that occurred.
 In the ODD Numbered Boxes, allocate the Total VRF FY 14-15 Funds Available (Box 1, Total in ORANGE) to planned and reserve projects/categories.

Note Box 1-3 are auto populated for reference based on information inputted in Box 4-11





AGENCY NAME : City of Piedmont DATE : 11/14/2014

Index No. Local Project No. Original and Revised Phases Actual Phases Phases Phases Phases 1) Were FY 13-16 Reserve Window reallocated to this effort, if Reserve Windows No. Phases FY 13-14 FY 13-16 FY 13-16 FY 13-16 FY 13-16 Total By Phase 1) Were FY 13-16 Reserve Window reallocated to this effort, if what amount?	
No. No. P(13-16 Multicity) P(13-16 Mul	
Index No. Original and Revised Reserve Windows Phases Phases Actual Expenditures Phases Actual Expenditures Phases Actual Expenditures Phases Actual Expenditures Phases Actual Phases Solution Phases Solution Phases Solution Phases Solution Phases Actual Phases Solution Phases Actual Phases Phases <	
Index No. Original and Revised Reserve Vindows Original and Revised Reserve Vindows Plane Plane<	
Index No. Project Name Original and Revised Reserve Windows Phases Plane Actual Expenditures Pri 3:40 No. Pri 3:16 Windows Pri 3:16 Windows S <td></td>	
Index No. Original and Revised Rescryc Windows Phases Phases Actual Expenditures Pr 13-14 Pr 15-16 Pr 16-17 Pr 17-18 Pr 13-16 Pr 13-16 All Windows Total By Phase All Windows Total By Phase 1 No. Original and Revised Rescryc Windows Pr 13-16 S	
CAPITAL FUND RESERVE \$ 131,000 \$ - \$ 131,000 unspent	


FY 13-16 Window:	Total Funds Used & Identified						
FY 13-14		FY 14-15	FY 15-16			Wind	ow One
\$-		\$-	\$ 91,575			\$	91,57
FY 14-17 Window:	Total Funds Used & Identified						
FY 13-14		FY 14-15	FY 15-16	FY 16-17			
\$-		\$-	\$ 39,425	\$-			
		FY 15-18 Windo	ow: Total Funds	Used & Identifie	ed		
		FY 14-15	FY 15-16	FY 16-17	FY 17-18		
		\$-	\$-	\$ 68,271	\$-		

General Directions

There are FOUR Sections on this worksheet to be completed by the local agency. Complete the EVEN Boxes first, and then the ODD Boxes.

1. In the EVEN Numbered Boxes, enter the FY 13-14 Actual Expenditures that occurred. 2. In the ODD Numbered Boxes, allocate the Total VRF FY 14-15 Funds Available (Box 1, Total in ORANGE) to planned and reserve projects/categories.

Note Box 1-3 are auto populated for reference based on information inputted in Box 4-11



AGENCY NAME : City of Piedmont

DATE : 11/14/2014

SECTION 3: VRF Operation Fund Reserve

The Operation Fund Reserve may be established to address operational fluctuations. Maximum 50% of annual revenue.

Directions

For previously identified Operation Fund Reserves, funds should be use only after balances in the Planned Projects (Box 4) have been exhausted. Thereafter, if the agency needs to use this reserve, then report expenses in Box 8 and in Box 4.

To establish a new annual reserve, complete Box 9.

SECTION 4: VRF Undesignated Fund Reserve

The Undesignated Fund Reserve may be established to address transportation needs. Maximum 10% of annual revenue.

<u>Directions</u>

For previously identified, Undesignated Fund Reserves, funds should be use only after balances in the Planned Projects (Box 4) have been exhausted. Thereafter, if the agency needs to use this reserve, then report expenses in Box 8 and in Box 4.

To establish a new annual reserve, complete Box 11.

Alameda CTC Programs Annual Compliance Report 2013-2014 Reporting Year TABLE 3 LOCAL STREETS AND ROADS PROGRAM Vehicle Registration Fee Planned Projects and Fund Reserves

BOX 8									
	VRF OPE	RATION FUND	RESERVE						
FY	13-14 PLANN	IED VS ACTUA	L EXPENDITUR	RES					
PlannedActualOp ReserveExpendituresFY 13-14FY 13-14Unspent AmountDescribe reason for fund balance & any fundsreallocated to projects in Box 4.									
FY 13-14 Operation Fund Reserve	\$ -	\$ -	\$-						
TOTAL FY 13-14 \$ - \$ - Unspent OPERATION FUND RESERVE \$ - • • •									

BOX 10											
	VRF UNDESIGNATED FUND RESERVE										
F١	′ 13-14 PLANN	IED VS ACTUA	L EXPENDITUR	ES							
PlannedActualUnspent AmountDescribe reason for fund balance & any fundsUndesignatedExpendituresFY 13-14FY 13-14reallocated to projects in Box 4.											
FY 13-14 Undesignated Fund Reserve	\$ 6,302	\$ -	\$ 6,302								
TOTAL FY 13-14 UNDESIGNATED FUND RESERVE	\$ 6,302	\$-	\$ 6,302	Unspent 100% Percentage							

BOX 11 FY 14-15 VRF UNDESIGNATED FUND RESERVE	
FY 14-15 Undesignated Fund Reserve	\$ -
TOTAL FY 14-15 UNDESIGNATED FUND RESERVE	\$ -

General Directions

There are FOUR Sections on this worksheet to be completed by the local agency. Complete the EVEN Boxes first, and then the ODD Boxes.

In the EVEN Numbered Boxes, enter the FY 13-14 Actual Expenditures that occurred.
 In the ODD Numbered Boxes, allocate the Total VRF FY 14-15 Funds Available (Box 1, Total in ORANGE) to planned and reserve projects/categories.

Note Box 1-3 are auto populated for reference based on information inputted in Box 4-11

\$ -
\$-

City of Piedmont

VEHICLE REGISTRATION FEE CAPITAL FUND RESERVE EXPENDITURE TRACKING SUMMARY

Local Road Improvement and Repair Program

This Form is automatically populated from Table 3. This is an informational summary of established Capital Fund Reserve Windows, adjustments, and expenditure timelines.

FY 13-16 Capital Fund Reserve Window

91,575 **Original Start Amount** \$

	FY 12-13	FY 13-14	FY 14-15	FY 15-16	Total
Last Year's Plan	N/A	\$ 91,575	\$ -	\$ -	\$ 91,575
Adjustment	N/A	\$ (91,575)	\$ -	\$ 91,575	\$ -
Revised Plan	\$-	\$ -	\$ -	\$ 91,575	\$ 91,575

FY 14-17 Capital Fund Reserve Window

Original Start Amount	\$ 39,425					
		FY 13-14	FY 14-15	FY 15-16	FY 16-17	Total
	Last Year's Plan	\$ -	\$ 39,425	\$ -	\$ -	\$ 39,425
	Adjustment	\$ -	\$ (39,425)	\$ 39,425	\$ -	\$ -
	Revised Plan	\$ -	\$ -	\$ 39,425	\$ -	\$ 39,425

FY 15-18 Capital Fund Reserve	Window								
Original Start Amount	\$	68,271							
			FY 14-15	FY 15-16	F۱	/ 16-17	FY	17-18	Total
	Ident	ified Plan \$	-	\$ -	\$	68,271	\$	-	\$ 68,271

AL	WINDOW S	UMMARY													
Š		FY 12/13	FY 13/14	FY 14/15	FY 15/16	FY 16/17	FY 18/19	FY 19/20	Original Amount		E	Expended		maining	
Nopu									08.			To Date		Balance	
<u>V</u>	FY 13-16	\$0	\$0	\$91,	,575					91,575	\$	-	\$	91,575	
Ş	FY 14-17		\$0		\$39,425				\$	39,425	\$	-	\$	39,425	
esel	FY 15-18			\$68,271				\$	68,271	\$	-	\$	68,271		
l a	FY 16-19					Future Potential	Reserve Window			TBD		TBD		TBD	

Window Expires:		June 30, 2016 (End of FY 15/16)					
		(110 0) 11 13/10/					
FY 13-16	Win	dow					
Expenditure Summary							
Original Start	\$	91,575					
Spent in FY 12/13	\$	-					
Spent in FY 13/14	\$	-					
Spent in FY 14/15		TBD					
Spent in FY 15/16		TBD					
Remaining	\$	91,575					

Window Expires:

June 30, 2017 (End of FY 16/17)

		-								
FY 14-17 Window										
Expenditure Summary										
Original Start	\$	39,425								
Spent in FY 13/14	\$	-								
Spent in FY 14/15		TBD								
Spent in FY 15/16		TBD								
Spent in FY 16/17		TBD								
Remaining	\$	39,425								

Window Expires:

June 30, 2018 (End of FY 17/18)

FY 15-18 Window									
Expenditure Summary									
Original Start	\$	68,271							
Spent in FY 14/15		TBD							
Spent in FY 15/16		TBD							
Spent in FY 16/17		TBD							
Spent in FY 17/18		TBD							
Remaining	\$	68,271							