

SUNOL SMART CARPOOL LANE JOINT POWERS AUTHORITY GOVERNING BOARD

MEETING NOTICE

Monday, May 09, 2011 9:30 A.M.

Alameda CTC Board Room 1333 Broadway, Suite 300 Oakland, CA 94612 Chair: Supervisor Scott Haggerty, ACTIA/Alameda CTC

Vice Chair: Councilmember Bill Harrison, ACTIA/

Alameda CTC

Members:

Mayor Mark Green, ACCMA/Alameda CTC Mayor Jennifer Hosterman, ACCMA/Alameda CTC Vice Mayor Pete McHugh, VTA

Staff Liaison: Frank R. Furger Secretary: Christina Ramos

AGENDA

1.0 PLEDGE OF ALLEGIANCE

2.0 ROLL CALL

3.0 PUBLIC COMMENT

Members of the public may address the Board during "Public Comment" on any item <u>not</u> on the agenda. Public comment on an agenda item will be heard when that item is before the Board. Anyone wishing to comment should make their desire known to the Chair.

4.0 CONSENT CALENDAR

4.1 Minutes of April 11, 2011* – page 1

The Board is requested to approve the Minutes of April 11, 2011.

5.0 ADMINISTRATIVE MATTERS

5.1 Quarterly Financial Statement for I-680 JPA*- page 5

The JPA is requested to approve the attached Year-to-Date Operating Statement of Revenues and Expenditures of the Sunol Smart Carpool Lane for the period ended march 31, 2011.

5.2 Draft 2011/12 Express Lane Budget*- page 9

 \mathbf{A}

A

A

A

It is recommended the JPA Board review and comment on the draft FY 2011/12 Express Lane operating budget. The final budget is scheduled for adoption by the JPA at the June meeting.

5.3 Authorization for Executive Director to Execute Funding Agreement with Alameda CTC* - page 13

It is recommended that the JPA Board Authorize the Executive Director to execute an agreement with the Alameda CTC that will specify the expenditure and implementation plan for use of Measure B, state and federal grant funds that have been programmed to the I-680 Express Lane project.

Sunol Smart Carpool Lane Joint Powers Authority Governing Board May 9, 2011 Page 2

6.0 HOV/ EXPRESS LANE PROJECT STATUS UPDATE

6.1 HOV Widening Status Update**

T

On behalf of the JPA, ACCMA/Alameda CTC is the sponsor of the HOT element of the I-680 Express Lane. However, the construction phase of the civil elements of this project is administered by Caltrans. A verbal report will be presented by Caltrans staff at the meeting.

A.0 JOINT MEETING WITH I-580 POLICY ADVISORY COMMITTEE 9:45 A.M.

A.1 Convene joint meeting with I-580 Express Lane Policy Advisory Committee (PAC)

A.2 PAC Roll Call – Confirm PAC Quorum (no action by JPA Board)

A.3 I-680 Express Lane Status Update* - page 15

I

Attached is a summary of operations of the I-680 Express Lane through the end of April.

A.4 Update on Enforcement Activities*

A

Staff will provide an update on enforcement activities in the Corridor and recommended next steps for a modified enforcement strategy in the Corridor.

A.5 Recess Joint Meeting

7.0 ADJOURNMENT/ NEXT MEETING: JUNE 13, 2011

Key: A- Action Item; I – Information Item

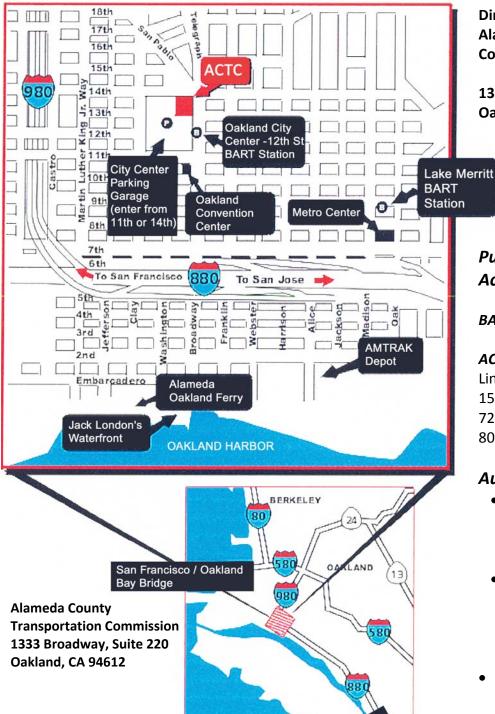
- * Materials enclosed
- ** Verbal presentation will be made or materials will be available at the meeting
- # All items on the agenda are subject to action and/or change by the JPA Board.

PLEASE DO NOT WEAR SCENTED PRODUCTS SO INDIVIDUALS WITH ENVIRONMENTAL SENSITIVITIES MAY ATTEND

Glossary of Acronyms

ABAG	Association of Bay Area Governments	MTC	Metropolitan Transportation Commission
ACCMA	Alameda County Congestion Management	MTS	Metropolitan Transportation System
. 677	Agency	NEPA	National Environmental Policy Act
ACE	Altamont Commuter Express	NOP	Notice of Preparation
ACTA	Alameda County Transportation Authority (1986 Measure B authority)	PCI	Pavement Condition Index
ACTAC	Alameda County Technical Advisory	PSR	Project Study Report
	Committee	RM 2	Regional Measure 2 (Bridge toll)
ACTC	Alameda County Transportation Commission	RTIP	Regional Transportation Improvement Program
ACTIA	Alameda County Transportation Improvement Authority (2000 Measure B	RTP	Regional Transportation Plan (MTC's Transportation 2035)
ADA	authority) Americans with Disabilities Act	SAFETEA-	LU Safe, Accountable, Flexible, Efficient Transportation Equity Act
BAAQMD	Bay Area Air Quality Management District	SCS	Sustainable Community Strategy
BART	Bay Area Rapid Transit District	SR	State Route
BRT	Bus Rapid Transit	SRS	Safe Routes to Schools
Caltrans	California Department of Transportation	STA	State Transit Assistance
CEQA	California Environmental Quality Act	STIP	State Transportation Improvement Program
CIP	Capital Investment Program	STP	Federal Surface Transportation Program
CMAQ	Federal Congestion Mitigation and Air Quality	TCM	Transportation Control Measures
CMP	Congestion Management Program	TCRP	Transportation Congestion Relief Program
CTC		TDA	Transportation Development Act
CWTP	California Transportation Commission Countywide Transportation Plan	TDM	Travel-Demand Management
	1	TEP	Transportation Expenditure Plan
EIR	Environmental Impact Report	TFCA	Transportation Fund for Clean Air
FHWA FTA	Federal Highway Administration	TIP	Federal Transportation Improvement
GHG	Federal Transit Administration Greenhouse Gas		Program
		TLC	Transportation for Livable Communities
HOT	High occupancy toll	TMP	Traffic Management Plan
HOV	High occupancy vehicle	TMS	Transportation Management System
ITIP	State Interregional Transportation Improvement Program	TOD	Transit-Oriented Development
LATIP	Local Area Transportation Improvement	TOS	Transportation Operations Systems
	Program	TVTC	Tri Valley Transportation Committee
LAVTA	Livermore-Amador Valley Transportation	VHD	Vehicle Hours of Delay
1.00	Authority	VMT	Vehicle miles traveled
LOS	Level of service		





Directions to the Offices of the Alameda County Transportation Commission:

1333 Broadway, Suite 220 Oakland, CA 94612

Public Transportation Access:

BART: City Center / 12th Street Station

AC Transit:

Lines 1,1R, 11, 12, 13, 14, 15, 18, 40, 51, 63, 72, 72M, 72R, 314, 800, 801, 802, 805, 840

Auto Access:

- Traveling South: Take 11th
 Street exit from I-980 to
 11th Street
- Traveling North: Take 11th
 Street/Convention Center
 Exit from I-980 to 11th
 Street
- Parking:

 City Center Garage –
 Underground Parking,
 (Parking entrances located on 11th or 14th Street)



May 9, 2011 Agenda Item 4.1

SUNOL SMART CARPOOL LANE JOINT POWERS AUTHORITY GOVERNING BOARD MINUTES OF APRIL 11, 2011

Chair Supervisor Haggerty convened the Sunol Smart Carpool Lane JPA at 9:44 a.m.

1.0 PLEDGE OF ALLEGIANCE

The Pledge of Allegiance was led by Board member McHugh.

2.0 ROLL CALL

Leyva conducted the roll call and confirmed a quorum.

3.0 PUBLIC COMMENT

There was no public comment.

4.0 MINUTES OF MARCH 14, 2011

A motion was made by McHugh to approve the Minutes of March 14, 2011; a second was made by Harrison. The motion passed unanimously.

5.0 ADMINISTRATIVE MATTERS

There were no items to report.

6.0 HOV/ EXPRESS LANE PROJECT STATUS UPDATE

6.1 HOV Widening Status Update

Akkawi gave a brief update to the JPA Board regarding the HOV Express Lane. Akkawi stated that the two contracts were in the process of being completed and the third contract, the Northern contract from Washington to Route 84 is on winter suspension and expected to lift the winter suspension in May. The work is expected to be completed by June 2011. The project is to be followed by a mitigation and landscape project which is on a winter suspension but will resume shortly. This item was presented for information only.

6.2 Approval of the I-680 Northbound Sunol Express Lane Project Delivery Plan

Akkawi requested the JPA Board to approve the project delivery plan for the Northbound I-680 Sunol Express Lane Project. A PowerPoint Presentation was given. Haggerty expressed concern with the length of time that is projected to complete the Northbound Project. Dao stated that because of funding and ongoing litigation between the City of Pleasanton and the State there is a delay. Haggerty requested that staff work to collapse the timeline of the project. Dao asked the JPA Board to give staff one meeting to come back with information on becoming more involved with the litigation. A motion was made by Green to approve the project delivery plan for the Northbound I-680 Sunol Express Lane Project; Harrison made a second. The motion passed unanimously.

6.3 Authorization to Execute a Contract Extension with the California Highway Patrol for Enforcement of the Express Lane

Furger requested the JPA Board to authorize the Executive Director to execute a one year extension to the existing agreement with the CHP for enforcement of the I-680 Express Lane for an amount not to exceed \$300,000 for fiscal year 2011/2012. A motion was made by Green to approve the Contract Extension with California Highway Patrol; McHugh made a second. The motion passes unanimously.

A.0 JOINT MEETING WITH I-580 POLICY ADVISORY COMMITTEE

A.1 Convene joint meeting with I-580 Express Lane Policy Advisory Committee (PAC)

A.2 PAC Roll Call – Confirm PAC Quorum (no action by JPA Board)

A.3 I-680 Express Lane Status Update

Furger provided a power point presentation reflecting operating activities through March, 2011. This item was presented for information only.

A.4 Review of Express Lane Toll Policy

Furger requested the I-680 JPA Board to approve the changes outlined in the memo to the existing Toll Policy for the I-680 Express Lane. A motion was made by Green to approve the changes outlined in the memo to the existing Toll Policy for the I-680 Express Lane; Kamena made a second. The motion passed unanimously.

A.5 Occupancy and Toll Violation Study

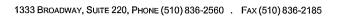
Furger provided a power point presentation reflecting the results of a vehicle occupancy and classification study that was conducted on the I-680 Express Lane. This item was presented for information only.

A.6 Assumptions for 2011/2012 Budget

Furger provided a power point presentation reviewing the budget assumptions for the FY 2011/12 budget. Furger reviewed assumptions for the development of the toll revenue forecast as well as the anticipated expenditures. This item was presented for information only.

A.7 Recess Joint Meeting

7.0 ADJOURNMENT/ NEXT MEETING: MAY 9, 2011





10._

SUNOL SMART CARPOOL LANE JOINT POWERS AUTHORITY GOVERNING BOARD

March 14, 2011 ACTIA/CTC Board Room 1333 Broadway, Suite 300, Oakland, CA

MEMBERS	Initials	CMA STAFF	Initials			
Supervisor Scott Haggerty, ACTIA Chair JPA	AR	Art Dao, ACTC Executive Director	acl			
Council Member Bill Harrison, ACTIA Vice Chair	H	Frank Furger, JPA Executive Director	#			
Mayor Mark Green, ACCMA	\bigcap_{X}	Ray Akkawi, Mgr of Project Delivery	LOPA			
Mayor Jennifer Hosterman, ACCMA	Burk	Christina Muller, Secretary	Oh			
Vice Mayor Pete McHugh, VTA		Claudia Leyva, Administrative Assistant	CDL			
LEGAL COUNSEL/OTHERS	Initia ls					
Zack Wasserman - WRBD Parmela Minge	(0)	James O'Bres ALCTE Pe	7 -500			
Neal Parish, - WRBD	10	,				
Pamela Schock Mintzer, WRBD	<u></u>					
Emily Landin-Lowe - Caltrans	Et					
Mark Zabaneh - Caltrans	MZ					
Leo Scott – Gray-Bowen, Inc						
NAME JURISDICTION/ORGANIZATION PHONE # E-MAIL						
1. PATRICIA REAVEY	ACTC	(570) 208-7422	preavey@alam			
2. Carlos Contreras	CEM	(570) 208-7422 (916) 760-7418 cm	rcontreas@			
3. Dan Hoyels Alpho So	,t= \	925-551-6995 dec 408/321-7544 scot	So. Carpen - association			
	TA	408 321-7544 Scot	1. haywood @ uter.org			
5. Steve Chan	Pilpītus	408-586-3524 SCHAN	QU.MUPITAS, CA, GO			
6. Pob Vinn	verme	_ 925-960 45/6				
7. KAMSEY HISSON 1	JRS	408-297-9585				
8						
9						



Memorandum

May 9, 2011 Agenda Item 5.1

Date: April 20, 2011

To: Sunol Smart Carpool Lane JPA

From: Patricia Reavey, Director of Finance

Subject: Approval of the Sunol Smart Carpool Lane Year-to-Date Operating

Statement of Revenues and Expenditures for the period ended March 31,

2011

Recommendation:

It is recommended that the JPA Board approve the attached Year-to-Date (YTD) Operating Statement of Revenues and Expenditures of the Sunol Smart Carpool Lane for the period ended March 31, 2011 (Attachment A).

Summary:

The YTD financial report summarizes expenditures related to Express Lane operations from September 20, 2010 through March 31, 2011. Most operating expenditures through June, 2012 are being paid with grant funding through the ACCMA's I-680 Southbound Hot Lane Project which has eliminated operating expenditures in the YTD Statement of Revenues and Expenditures report. The Alameda County Transportation Commission (Alameda CTC) is in the process of drawing up a contract with the JPA to document this agreement. This agreement will ensure that the bulk of operating revenues earned through June, 2012 are reserved to assist in funding FY2012/13 operations and future JPA needs when most grant funds will no longer be available.

Since most operating costs are being funded through the ACCMA's Sunol Smart Carpool Lane Project, the JPA's Statement of Revenues and Expenditures is not very useful for informational purposes. To help understand what operating costs for the Express Lane really are for the September 20, 2010 through March 31, 2011 timeframe, staff also has included an additional statement which summarizes total costs incurred to operate the Sunol Smart Carpool Lane which were funded through the ACCMA's project (Attachment B).

Background:

The I-680 Express Lane opened for operations on September 20, 2010. The budget approved by the JPA Board projected toll revenue for the FY2010/11 budget year of \$630,000 and identified \$289,200 in operations related expenditures to be funded from toll revenue. An additional \$1.7 million in expenditures related to the first year of start-up and operations was anticipated to be funded with existing state, federal and local grant funds.

May 9, 2011 **Fiscal Impact:** Agenda Item 5.1

There is no fiscal impact to the approval of this item.

Attachments:

Statement of Operating Revenues and Expenditures for the period Attachment A -

September 20, 2010 through March 31, 2011

Sunol Smart Carpool Lane Operating Expenditures for the period Attachment B -

September 20, 2010 through March 31, 2011

	SUNOL SMART CARPOOL L	.ANE		
	Statement of Operating Revenues and	d Expenditur	es	
	For the Period September 20 through	•		
	ļ	,		
			Annual	
		Period	Adopted	
<u>OPER</u>	ATING REVENUES	To Date	Budget	
	Toll Revenue	\$418,110	\$630,000	
	Adjustments/Rejects	(868)	-	
	Promotions	(10,310)	-	
	Grant reimbursed	-		
	Interest	-	1,400	
	Total Operating Revenues:	406,932	631,400	
OPER	ATING EXPENSES			
	Express Lane Maintenance (Caltrans)	-	135,200	
	Project Controls	-	100,000	
	Data Communications	-	30,000	
	Data Server Maintenance	-	22,800	
	Utilities	-	1,200	
	Total Operating Expenses:	-	289,200	
	Operating Surplus (Deficit)	\$406,932	\$342,200	
Notes:				
110103.	- No Caltrans maintenance costs were incurred in this	period		
	- All other operating expenditures through June 2012	•	ith grant funding	
	through the ACCMA's I-680 Southbound HOT Lane			ГC
	are in the process of drawing up a contract to document this agreement.			
	are in the process of diaming up a confident to docum	ion and agreem	, inc.	

May 9, 2011 Agenda Item 5.1 Attachment B

OPER	RATING EXPENDITU	RES		
For the Period September 20 through March 31, 2011				
		Revenues	Souces	
	Operating	ACCMA	Operating	
	Expenditures	Capital Grants	Revenues	
Executive Director Compensation	\$ 93,884	\$ 93,884	\$ -	
BATA Transaction Fees	78,826	78,826	-	
CHP Enforcement	94,960	94,960	-	
Insurance	28,414	28,414	_	
Legal Fees	42,201	42,201	-	
Traffic Management Center Rent	15,502	15,502	-	
ACTC Staff Time Charges	39,103	39,103	-	
Utilities	8,450	8,450	-	
IT Support and TMC Construction	1,072	1,072	-	
Miscellaneous	4,525	4,525	-	
Total Operating Expenditures	\$ 406,937	\$ 406,937	\$ -	



Memorandum

May 9, 2011 Agenda Item 5.2

Date: April 25, 2011

To: Sunol SMART Carpool Lane JPA

From: Frank Furger, Executive Director

Patricia Reavey, Director of Finance

Subject: Fiscal Year 2011/12 Draft Budget

Action

It is recommended the JPA Board review and comment on the draft FY 2011/12 Express Lane operating budget. The final budget is scheduled for adoption by the JPA at the June meeting.

Discussion

The I-680 Express Lane opened for operations on September 20, 2010. The draft FY 2011/12 budget reflects the first full year of operations of the facility and assumes toll revenues of \$850,000 for the year.

Consistent with the funding plan adopted for the project, existing grant funds will be used for the majority of the costs associated with startup and management of the facility through June 2012. These costs are shown in attachment B for informational purposes only.

Key Budget Assumptions

- A cash balance of \$595.000 will be carried forward from FY 2010/11
- Toll revenue for FY 2011/12 is estimated at \$850,000 based on current growth trends in the usage of the Express Lane
- The budget includes a \$150,000 reserve for replacement of toll system equipment, software and hardware at the end of the projected useful lifecycle of the components. The reserve will also serve as an emergency contingency to address costs associated with unanticipated equipment failure or damage.
- The budget includes a \$100,000 reserve for future roadway rehabilitation. This reserve sets aside funding for the Express Lanes share for rehabilitation of the roadway at the end of the pavement lifecycle. The reserve will also serve as a contingency to address costs associated with unanticipated emergency roadway repairs that may be required.
- Approximately \$1.7 million in costs associated with the operations, maintenance and management of the facility will be funded with existing state/federal/local grant funds programmed to the Managing Agency (the Alameda County Transportation Commission).
- The operating reserves included in the budget could also be used to pay for the operations, maintenance and management costs and be reimbursed by the existing state/federal/local grants through the Alameda CTC. A funding and implementation agreement is being

developed between the Alameda CTC and the JPA to document the fund transfer arrangement between the respective agencies.

The FY 2011/12 budget projects a year-end fund balance of \$1,298,000 which includes \$500,000 of programmed reserves.

Attachments:

Attachment A - FY2011/12 Draft Budget

Attachment B - Sunol Smart Carpool Lane Draft FY2011/12 Operating Expenditures

SUNOL SMART CARPOOL LANE		
Fiscal Year 2011-12		
Draft Budget		
	FY 11-12 Proposed	
	l l	Budget
Beginning Fund Balance	\$	595,000
OPERATING REVENUES		
Toll Revenue		850,000
Interest Income		3,000
Total Operating Revenues		853,000
OPERATING EXPENSES		
Express Lane Maintenance (Caltrans)		100,000
Other Consultant Costs		50,000
Total Operating Expenses		150,000
Operating Surplus/(Deficit)	\$	703,000
Ending Fund Balance	\$	1,298,000
Less Reserves:		
Toll System/Software/Hardware Replacement		300,000
Roadway Rehabilitation		200,000
Total Reserves		500,000
Ending Fund Balance net of Reserves	\$	798,000

	SMART CARPOOL I					
OPERA	TING EXPENDITUR	RES				
Fiscal Year 2011-12						
		Operating Expenditures by				
		Revenues Souce				
	Operating	ACCMA	Operating			
	Expenditures	Capital Grants	Revenues			
Operations & Maintenance Contract	\$ 795,000	\$ 795,000	\$ -			
CHP Enforcement	300,000	300,000	Ψ -			
Executive Director Compensation	170,000	170,000	_			
Project Controls/System Manager	110,000	110,000	_			
Revenue Collection Fees	110,000	110,000	_			
ACTC Staff	125,000	125,000	-			
Express Lane Maintenance	100,000	-	100,000			
Other Consultant Costs	50,000	-	50,000			
Legal Fees	40,000	40,000	-			
Insurance	30,000	30,000	_			
Data Server Maintenance	12,000	12,000	_			
Audit Fees	10,000	10,000	-			
IT Support	10,000	10,000	-			
Traffic Studies	10,000	10,000	-			
Marketing/Public Outreach	10,000	10,000	-			
Travel	10,000	10,000	-			
Miscellaneous	3,000	3,000	-			
Total Operating Expenditures	\$ 1,895,000	\$ 1,745,000	\$ 150,000			



Memorandum

May 9, 2011 Agenda Item 5.3

Date: April 28, 2011

To: Sunol Smart Carpool Lane JPA

From: Frank R. Furger, Executive Director

Subject: Authorization for Executive Director to Execute

Funding Agreement with Alameda CTC

Action Requested

It is recommended that the JPA Board Authorize the Executive Director to execute an agreement with the Alameda CTC that will specify the expenditure and implementation plan for use of Measure B, state and federal grant funds that have been programmed to the I-680 Express Lane project.

Discussion

The I-680 Express Lane funding plan includes funding from state and federal programs as well as Measure B funds. These various grants were originally programmed to the Alameda County Congestion Management Agency (ACCMA) and are now being administered by the Alameda CTC.

The funding plan for the Express Lane calls for the use of these various grant funds for management of the Express Lane through the end of fiscal year 2011/12. Activities that will be funded with grant funds include staff and consultant time associated with the management of the facility and various other support activities such as CHP enforcement, customer service and transaction processing by BATA and project controls.

The subject agreement will specify the activities and budget amounts for each of the fund sources that will be used to support the Express Lane. The agreement is not intended to change any of the existing funding commitments, but will document the planned expenditures for planning and budgetary purposes.



Memorandum

May 9, 2011 Agenda Item A.3

Date: **May 1, 2011**

To: Sunol Smart Carpool Lane JPA

From: Frank R. Furger, Executive Director

Subject: Express Lane Operations Summary

The following summarizes the operations of the I-680 Express Lane through the end of April 2011, totaling 32 weeks of operations.

I-680 Express Lane Summary Through Week 32

	Sept 20, 2010 - Week 32	Last Month	Last Week
Total Revenue	\$496,811.95	\$64,136.00	\$11,214.60
Average Daily Revenue	\$3,105.07	\$3,054.10	\$2,242.92
Total Trips	212,347	28,893	6,930
Average Number of Trips Per Day	1,327	1,376	1,386
Average Toll	\$2.34	\$2.22	\$1.62
Min Toll	\$0.30	\$0.30	\$0.30
Max Toll	\$7.50	\$7.50	\$7.50
Average Peak Period Toll	\$2.97	\$2.70	\$2.99
Average Off-Peak Period Toll	\$0.48	\$0.43	\$0.45

Summary of April Operations

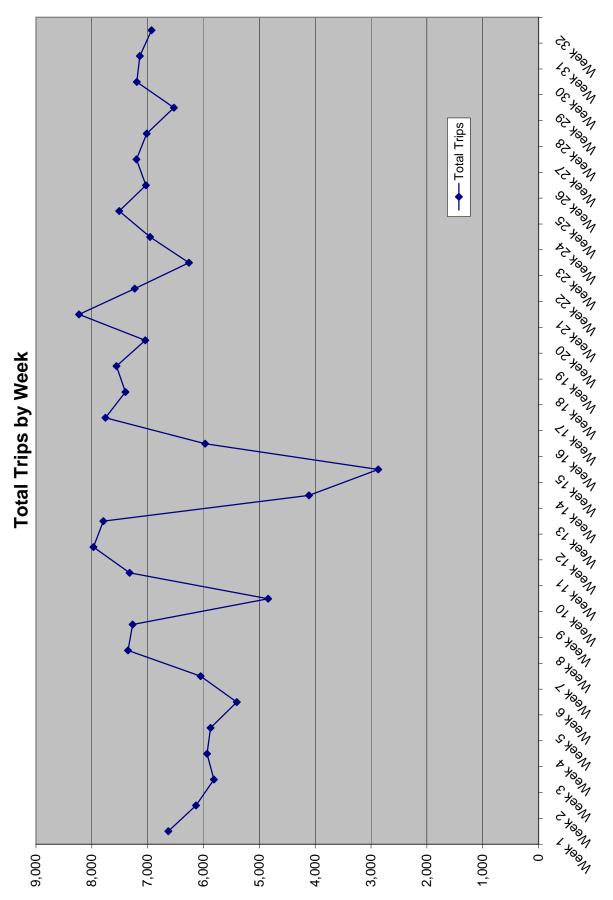
- Spring break and Easter resulted in less traffic in the Corridor during the month of April
- Average daily revenue in April decreased to \$3,054 compared to \$3,944 in March
- Easter week produced the lowest revenue week of the month with an average daily revenue of \$2,243
- Total revenue continues to track consistent with the anticipated \$630,000 for the current fiscal year
- The facility continues to attract new users with an additional 4,000 new accounts using the facility in April

Closure of the Express Lane

On April 26th a gravel spill blocked two of the general purpose lanes near Washington Blvd. Because of the blockage in the general purpose lanes, the CHP directed traffic into the Express Lane. As a result, the Express Lane was "Open to All" between approximately 2 pm and 3:30 pm. Staff coordinated with Caltrans personnel and CHP officers at the scene to change the dynamic message signs for the facility to allow all traffic to use the lane and then to re-establish toll operations once the incident was cleared. Based on typical usage of the facility at this time of day, the closure resulted in approximately 35 lost trips and \$14 in lost revenue.

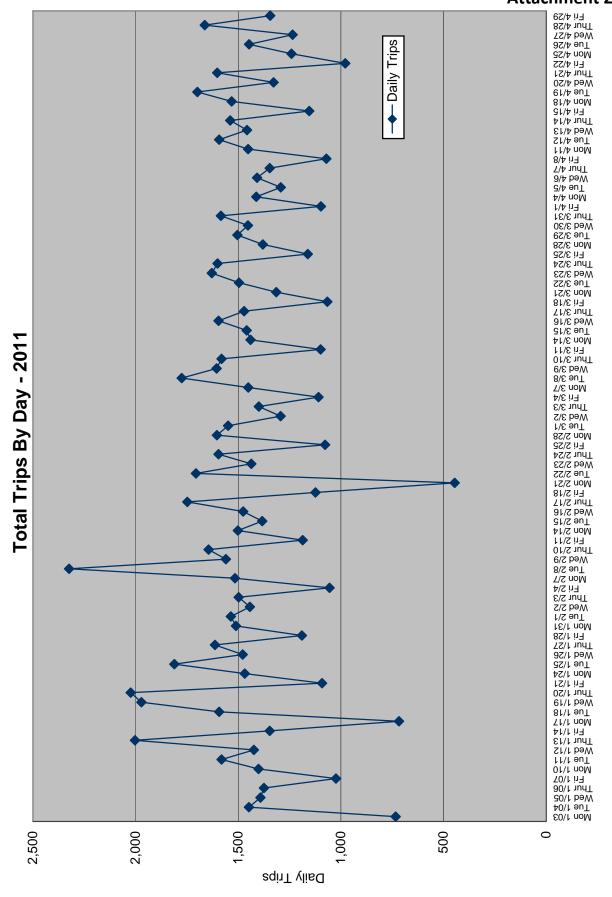
Attachments 1-7:

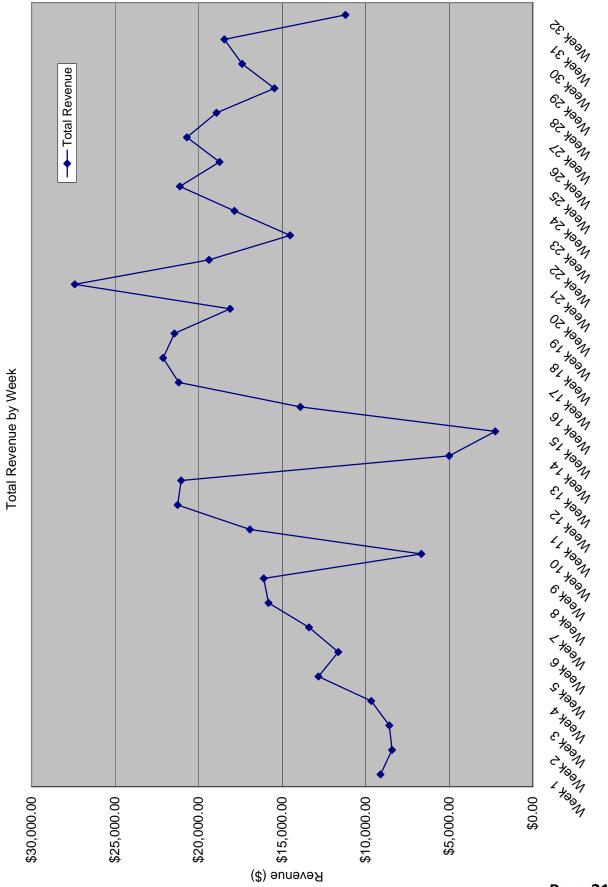
- 1. Total Trips by Week
- 2. Total Trips by Day
- 3. Total Revenue by Week
- 4. Projected Cumulative Revenue by Week
- 5. Express Lane First Time Users by Month
- 6. Express Lane Usage by City
- 7. Express Lane Usage by County



Page 17

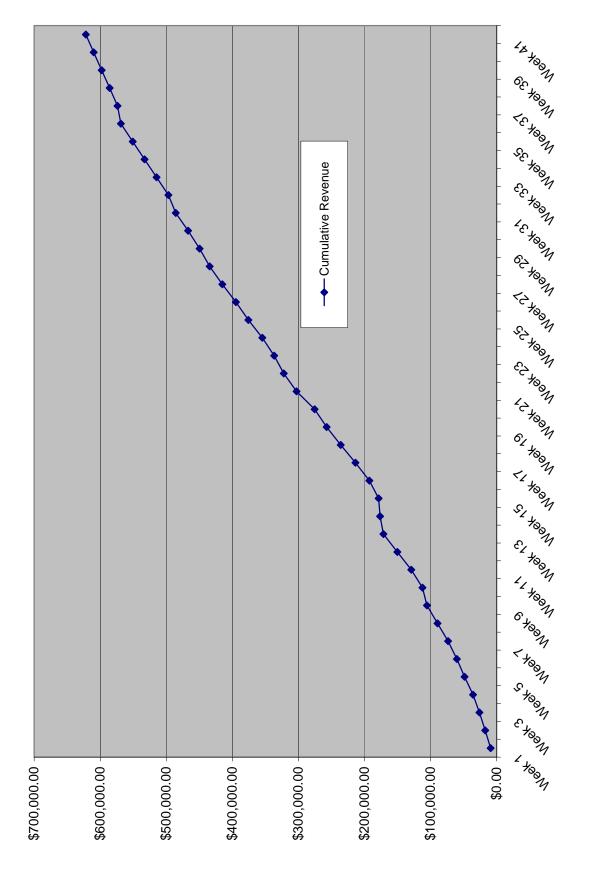
May 9, 2011 Agenda Item A.3 Attachment 2



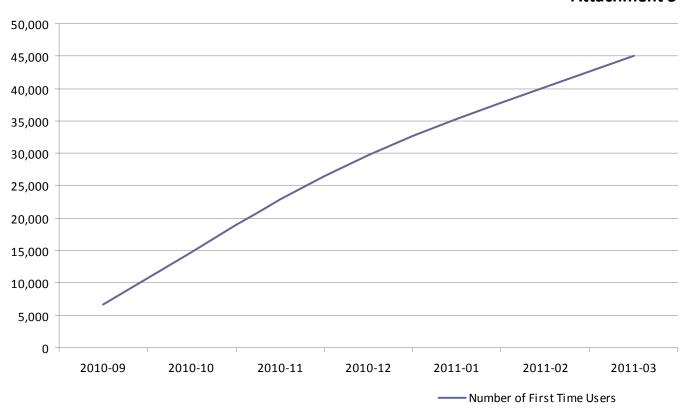


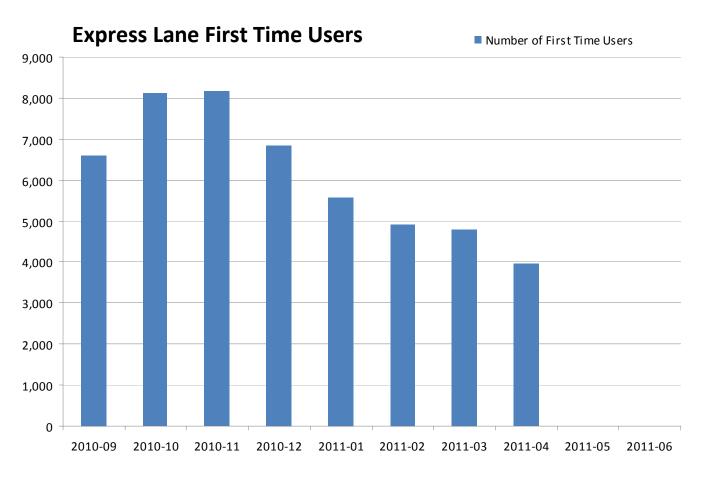
Page 21





Express Lane First Time Users Running Total





Agenda Item A.3 O. W. **Attachment 6** ONE S THE WASHINGTON OIN SING OF S OSIONAL NAS COONING OF Chryso Od Mary TOMA The state of the s OKONOO Thomas, THE LINION TON WINN No No Adonas, Nowayns NOINDONS 15000 2000 0 25000 10000 30000 20000 **NO. OF TRIPS** 3010 9486 9046 6478 4559 4043 2218 27122 15477 12357 11495 6512 6124 4302 3684 2282 2255 2033 1850 7 WALNUT CREEK 16 SAN FRANCISCO **18 PLEASANT HILL** 17 SACRAMENTO 15 BRENTWOOD 1 PLEASANTON 2 SAN RAMON 10 BLACKHAWK 3 LIVERMORE **12 LAFAYETTE** 13 HAYWARD 9 CONCORD **5** DANVILLE 14 OAKLAND 4 SAN JOSE 8 FREMONT 20 VALLEJO 6 DUBLIN 19 ALAMO 11 TRACY CH

EXPRESS LANE USAGE - Number of Trips by City

Page 27

May 9, 2011

May 9, 2011 Agenda Item A.3 Attachment 7

SHIP NA SO > POUT HADA Mayon bho_{Nos} town which They king OSONAH NAS STATE OF THE PARTY A BONTA Trips to the same of the OHLINN OHNSWAD TO STATE NINO NO NAS **EXPRESS LANE USAGE: Number of Trips by County** PANDA PALNOS 70000 00009 50000 40000 30000 20000 10000 80000 72306 NO. OF TRIPS 69184 19816 10339 2753 2313 2290 2268 2092 1628 1069 922 799 099 606 577 10121 7071 3221 2821 **12 SAN FRANCISCO** 1 CONTRA COSTA **6 SACRAMENTO** 3 SANTA CLARA **5 SAN JOAQUIN** 20 LOS ANGELES **14 SANTA CRUZ** 11 STANISLAUS 7 SAN MATEO 10 EL DORADO 2 ALAMEDA 16 SONOMA 4 SOLANO 15 NEVADA 9 PLACER COUNTY 17 MARIN 18 BUTTE 8 NAPA 19 YUBA 13 YOLO

Page 29