

#### Overview

- Gas Tax
  - > SB 1 Overview
- SB 1 Education
- Proposition 6 Recommendation



2

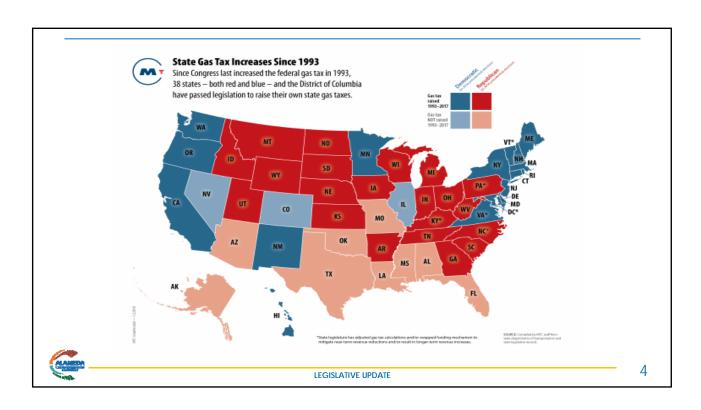
### California Gas Tax History

- Proposition 111 (1990)
  - > Increased truck weight fees by 55%
  - Added 5 cent/gallon gas tax increase, with an additional penny every year over four years through 1994
  - > Gas tax at 18 cents/gallon since 1994
- SB 1 (2017)
  - > Increased gas and diesel taxes
  - > Modified and added new registration fees
- Federal Gas Tax has not been increased since 1993



LEGISLATIVE UPDATE

3



### Senate Bill 1



#### Senate Bill 1

#### \$52 billion funding package over 10 years

Funding Source/Use	10-Year Revenue Estimate	Commencement of New Revenue
Gas Tax: 12-cent gallon increase: Road maintenance and SHOPP	\$24.4 billion	November 1, 2017
Diesel Excise Tax: 20-cent gallon increase: Trade corridors and road maintenance	\$7.2 billion	November 1, 2017
Diesel Sales Tax: 4 percent increase: Transit and intercity rail	\$3.5 billion	November 1, 2017
Vehicle Registration Fees (VRF): Road maintenance and public transportation	\$16.3 billion	January 1, 2018
Zero Emission Vehicle Fee: Road maintenance	\$200 million	January 1, 2020
Loan Repayments	\$706 million	3-year payback from FY2017-18 through FY2019-20
TOTAL	\$52.4 billion	

### SB 1 Programs: Local/Regional

Program Name	Annual Statewide	Ten Years
Local Street and Road Maintenance and Rehabilitation	\$1.5 billion	\$15 billion
Transit Operations and Capital	\$750 million	\$7.5 billion
Local Partnership Program	\$200 million	\$2 billion
Active Transportation Program	\$100 million	\$1 billion
State Transportation Improvement Program – Regional Share	\$82.5 million	\$825 million
Local Planning Grants	\$25 million	\$250 million



Source: California Transportation Commission: http://www.catc.ca.gov/programs/sb1

LEGISLATIVE UPDATE

7

## SB 1 Programs: State Programs

Program Name	Annual Statewide	Ten Years
State Highway Maintenance and Rehabilitation	\$1.9 billion	\$19 billion
Trade Corridor Enhancement Program	\$300 million	\$3 billion
Solutions for Congested Corridors Program	\$250 million	\$2.5 billion
Transportation Programs for Parks, Off-Highway Vehicles, Boating, and Agricultural	\$80 million	\$800 million
State Transportation Improvement Program – Interregional Share	\$27.5 million	\$275 million
Freeway Service Patrol	\$25 million	\$250 million
Transportation Research Programs	\$7 million	\$70 million



Source: California Transportation Commission: http://www.catc.ca.gov/programs/sb1.

LEGISLATIVE UPDATE

8

# SB 1 New Annual Local Street and Road Funding in Alameda County

City Total: \$59,561,251

County Total: \$43,070,475

Grand Total: \$102,631,726



Alameda County and Cities	Annual Funding*
Alameda	\$3,197,931
Albany	\$767,988
Berkeley	\$4,833,410
Dublin	\$2,316,786
Emeryville	\$478,792
Fremont	\$9,229,852
Hayward	\$6,403,381
Livermore	\$3,553,997
Newark	\$1,808,331
Oakland	\$17,006,654
Piedmont	\$458,619
Pleasanton	\$3,025,343
San Leandro	\$3,536,397
Union City	\$2,943,770
County of Alameda	\$43,070,475
TOTA	L \$102,631,726



<sup>\*</sup> Represents increase expected in FY2018-19 with new vehicle fee, phasing in of taxes and adjustment of variable excise tax rate Data Source: http://californiacityfinance.com/

LEGISLATIVE UPDATE

9

### SB 1 New Transit Funding

SB 1 FY2018-19 Estimates

Revenue-Based State Transit Assistance (STA) and State of Good Repair (SGR)

Alameda County Transit Operators	Base STA Distribution (A)	STA SB 1 Augmentation (B)	State of Good Repair (SGR) Program ( C)	Total SB 1 Augmentation (STA + SGR) (D) = (B+C)	Total (E) = (A+D)
AC Transit	\$8,309,164	\$8,309,164	\$3,149,541	\$11,458,705	\$19,767,869
BART	\$16,098,558	\$16,098,558	\$6,102,066	\$22,200,624	\$38,299,182
LAVTA	\$146,790	\$146,790	\$55,640	\$202,430	\$349,220
Union City	\$45,153	\$45,153	\$17,115	\$62,268	\$107,421
ACE (Alameda County)	\$98,681	\$98,681	\$37,404	\$136,085	\$234,766
TOTAL	\$24,698,346	\$24,698,346	\$9,361,766	\$34,060,112	\$58,758,458



#### SB 1 State Transit Funding Program: Rail

#### **Intercity Rail**

- Intercity and Commuter Rail
  - > Allocation: Determined by CalSTA
  - > Amount: \$37.5 million per year
    - 50 percent to intercity rail: Capitol Corridor, San Joaquin, Pacific Surfliner routes
    - 50 percent to commuter rail: ACE, Caltrain, SMART
- Transit and Intercity Rail Capital (competitive)
  - Administered by CalSTA





LEGISLATIVE UPDATE

11

## State Transportation Improvement Program (STIP)

- Recipients: Cities, counties, state
- Eligible uses: Same as current STIP
  - State highways
  - > Local streets and roads
  - Rail and other public transit capital improvements
  - > Bicycle and pedestrian facilities
  - Grade separations
  - > Transportation system management activities
  - Soundwalls
  - Intermodal facilities





#### SB1 Local Partnership Program

- Recipients: agencies with voterapproved taxes, tolls and fees dedicated solely to transportation
  - > Alameda CTC
  - AC Transit
  - ▶ BART
  - > MTC
- Alameda CTC: Almost \$4 million per year via a formula program





LEGISLATIVE UPDATE

13

#### SB 1 Competitive Programs

- Trade Corridors Enhancement Program:
   \$300 million per year
  - > Alameda CTC awarded \$187.4 million
  - > Emeryville awarded \$4.2 million
- Congested Corridors:
   \$250 million per year available
- Active Transportation: \$100 million per year
  - > Safe Routes to Schools
  - East Bay Greenway





#### SB 1 Accountability and Transparency

#### Accountability and Transparency

Cities and counties must publically adopt and submit to the state a planned list of projects and year-end reporting that accounts for all SB 1 revenue they receive

#### Oversight

- SB 1 establishes an independent Inspector General who is appointed by the Governor to oversee programs to ensure all funds are spent as promised
- > The Inspector General is also required to report annually to the state legislature.

#### Protecting Funds

Proposition 69 approved in June 2018 ballot ensures that all SB 1 resources go to transportation and the funding cannot be used for other purposes



LEGISLATIVE UPDATE


15

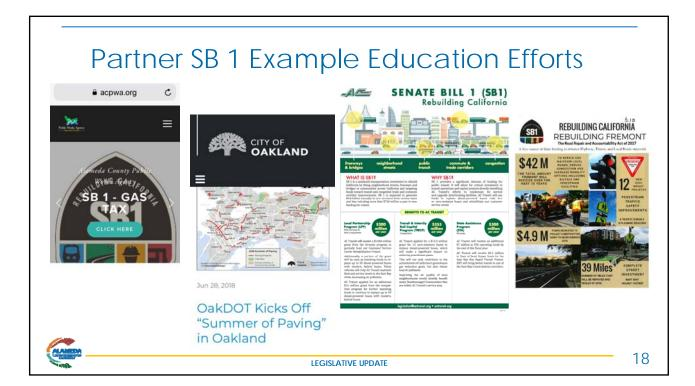
## Alameda CTC Seeks Additional SB 1 Funding

- Measure BB expected to leverage external funds to deliver projects
- Opportunities for all modes to be funded with SB 1

MODE	ID	EXAMPLES OF PROJECTS THAT CAN LEVERAGE SB 1 FUNDING
Bikeways	1	East Bay Greenway (Lake Merritt to South Hayward)
Express Lanes	2	I-680 Express Lanes from SR-84 to Alcosta Boulevard
Express Lanes	3	I-680 Sunol Express Lanes
Goods Movement	4	Go Port: 7th Street Grade Separation and Port Arterial Improvements*
	5	I-80 Ashby (SR 13) Interchange Improvements
	6	I-80 Gilman Interchange Improvements
	7	I-580/I-680 Interchange Improvements
Interchanges and	8	I-880 Interchange Improvements (Whipple Road/Industrial Parkway Southwest and Industrial Parkway)
Highways	9	I-880 Interchange Improvements (Winton Avenue/A Street)
	10	SR-262 (Mission Boulevard) Cross Connector
	11	SR-84 Widening From South of Ruby Hill Drive to I-680 and SR-84/I-680 Interchange Improvements*
Rail	12	Countywide Alameda County Grade Crossing Program
Kali	13	Interregional Rail Services: ACE, Capital Corridor
M ultimodal Arterial Corridors	14	Dublin Boulevard Extension
	15	East 14th Street/Mission and Fremont Boulevard Multimodal Corridor
	16	Oakland/Alameda Access Project
	17	San Pablo Avenue (SR-123) Multimodal Corridor
	18	Telegraph Avenue Multimodal Corridor
	19	University Ave Multimodal Corridor
	20	West Grand/Grand Avenue/MacArthur Boulevard Multimodal Corridor
	-"	Trock orang orang Arongom advisital podiovara waterinodal confiden







#### Statewide Education on SB 1

- SB 1 public information, outreach and educational materials can be found at the links below:
  - > California Transportation Commission
    - http://www.catc.ca.gov/programs/sb1/
  - > California League of Cities
    - https://www.cacities.org/Policy-Advocacy/Hot-Issues/Transportation-Funding
  - California State Association of Counties
    - http://www.counties.org/post/sb-1-road-repair-and-accountability-act-2017



LEGISLATIVE UPDATE

19

### Proposition 6

- Text: Eliminates Recently Enacted Road Repair and Transportation Funding by Repealing Revenues Dedicated for those Purposes.
   Requires any Measure to Enact Certain Vehicle Fuel Taxes and Vehicle Fees be Submitted to and Approved by the Electorate.
   Initiative Constitutional Amendment.
- Implications:
  - > Repeals SB 1 funding sources and reduces transportation funding in state
  - Requires Legislature to submit <u>any</u> measure enacting specified taxes or fees on gas or diesel fuel, or on the privilege to operate a vehicle on public highways, to the electorate for approval
    - Potentially lowers transportation tax revenues in the future due to requiring voter approval of such tax increases, with the impact dependent on future actions by the Legislature and voters



## Proposition 6 Position Recommendation

- Alameda CTC Legislative Program
  - > Transportation Funding/ Increase Transportation Funding
  - Oppose efforts to repeal transportation revenues streams enacted through SB 1
- Position Recommendation
  - Oppose Proposition 6



LEGISLATIVE UPDATE

21

## Questions



Alameda County Transportation Commission • 1111 Broadway, Suite 800 Oakland, CA 94607 • 510.208.7400