#### **MEASURE B AND MEASURE BB**

#### Annual Program Compliance Report

#### Reporting Fiscal Year 2014-2015

	AGENCY CONTACT INFORMATION
Agency Name:	City of Dublin
Date:	11/6/2015 (FEB 2016)
Primary Point of C	ontact
Name:	Obaid Khan
Title:	Transportation & Operations Manager
Phone:	(925) 833-6634
Email:	obaid.khan@dublin.ca.gov

#### Agency's Certification of True and Accurate Reporting by Submission

By submitting this Compliance Report to the Alameda County Transportation Commission, the submitting agency certifies the compliance information reported is true and complete to the best of their knowledge, and the dollar figures in the agency's Audited Financial Statement <u>matches exactly</u> to the revenues and expenditures reported herein.

#### Program Compliance Report Structure

This Reporting Form is broken into the following sections for the Measure B and BB Direct Local Distribution Programs applicable to the recipient agency.

- \* Cover Agency Contact
- \* General Compliance Reporting
- \* Table 1 Revenue and Expenditures
- \* Table 2 Detailed Summary of Expenditures and Accomplishments
- \* Table 3 Annual Implementation Plan and Fund Reserves
- \* Measure B/BB Tracking Summary (auto populated from Table 3)
- \* FY 14-15 Expenditure Summary (auto populated from Table 3)

Intentionally Left Blank

#### Bicycle and Pedestrian Direct Local Distribution Program Reporting Period - Fiscal Year 2014-15

GENERAL COMPLIANCE REPORTING

Complete the questions below to confirm/document completion of the Master Programs Funding Agreements Reporting Requirements.

 Verify Bicycle/Pedestrian Master Plan Adoption. Per Section 7 of the Master Programs Fund Agreement Bicycle/Pedestrian Safety Program Implementation Guidelines, Alameda CTC requires local jurisdictions to have current individual or combined Bicycle and Pedestrian Master Plans (updated every five years) or demonstrate these plans will be adopted by December 31, 2015.

Specify the adoption year of the most current Bicycle and Pedestrian Master Plans, as applicable.	Adoption Year
Bicycle Master Plan	
Pedestrian Master Plan	
Bicycle and Pedestrian Master Plan	2014

Describe the your agency's plan to ensure a Bicycle and/or Pedestrian Master Plans will be adopted by the December 31, 2015 deadline, or updated. *Indicate N/A, if not applicable.* 

N/A

#### 2. Bicycle and Pedestrian Master Plans Core Elements.

Required core elements for pedestrian plans are described in the Toolkit for Improving Walkability linked below. <a href="http://www.alamedactc.org/files/managed/Document/11852/ACTIA\_Ped\_Toolkit\_UPDATE\_FINAL\_EL\_web\_2009.pdf">http://www.alamedactc.org/files/managed/Document/11852/ACTIA\_Ped\_Toolkit\_UPDATE\_FINAL\_EL\_web\_2009.pdf</a>

Alameda CTC is currently developing guidelines that outline required core elements for bicycle plans. Until these guidelines are developed, bicycle plans should demonstrate that they contain the core elements from the California Streets and Highways Code Section 891.2 linked below.

http://www.dot.ca.gov/hq/LocalPrograms/bta/PDFs/Sec891 2.pdf

# Which core elements are included in your agency's Bicycle and Pedestrian Master Plan(s)? A link or separate attachments to your Master Plan(s) core elements may be provided in response to this question.

All core elements are included in the City of Dublin Bicycle and Pedestrian Master Plan. Please see the below link to the Plan: http://www.dublin.ca.gov/DocumentCenter/View/7738

### Bicycle and Pedestrian Direct Local Distribution Program Reporting Period - Fiscal Year 2014-15

	GENERAL COMPLIANCE REPORTING											
Ρι	blicity Requirements											
	Complete the questions below. Attach a copy of the a	article, example pho	otos of posted signage, and website printou	ts.								
					Yes/No							
3.	Did your agency publish an article highlighting Meas	sure B/BB funded a	ctivities?	Measure B	Yes							
			1	Measure BB	Yes							
				_								
	List Publication(s) and Date of Publication	Measure B or BB?	If no article was published, explain below	Ν.								
	2015 City Annual Report - March 2015	Measure B	N/A									
	2015 City Annual Report - March 2015	Measure BB										
					Yes/No							
4.	Did your agency publish an website information hig	hlighting Measure	B/BB funded activities?	Measure B	Yes							
				Measure BB	Yes							
	Website link(s)	Measure B or BB?	If no website information published, exp	olain below	•							
	http://www.dublin.ca.gov/1354/		N/A									
	Measure-BB-Funding	Both										
				1	Yes/No							
5.	Did your agency post signage highlighting Measure	B/BB funded activi	ties?	Measure B	Yes							
				Measure BB	No							
				,								
	Estimated # of Measure B Signs Posted	3	Estimated # of Measure BB Sig	gns Posted	3							
	Project(s) associated with signage.		If no signage posted, explain below.									
	Walk and Roll to School, Bike to Work Day, other bike and	ped events (See	No signs were posted as the Measure BB fund	ling has not l	been used yet							
	attached B1 through B4)											

#### Bicycle and Pedestrian Direct Local Distribution Program Reporting Period - Fiscal Year 2014-15

### **TABLE 1: REVENUE AND EXPENDITURES**

Complete the questions below based on the Measure B and BB Audited Financial Statements.


- All values must correspond to your Audited Financial Statements.

- Expenditures must match the total expenditures calculated on Table 2 and 3 for the fiscal year.

#### **MEASURE B**

			If expenditures are less than the revenue received during the fiscal year,
			explain why revenues exceed expenditures.
			If not applicable, indicate N/A.
Beginning of Year Balance	\$ 52,780		The City is accumulating funds in Capital Reserve Fund to conduct a larger
			project to address maintenance needs of Bike and Ped infrastructure
Revenue	\$ 149,070		
Interest	\$ 526		
		Expenses = Table 2?	
Expenditures	\$ 70,219	TRUE	Additional information on revenues, interest, expenditures,
			restatements, etc. (optional)
End of Year Fund Balance	\$ 132,157		N/A

#### **MEASURE BB**



If expenditures are less than the revenue received during the fiscal year, explain why revenues exceed expenditures.

If not applicable, indicate N/A.

Spending the Measure BB funding was not possible as the Measure BB funding was not made available in time to be expended before the end of the FY.

Additional information on revenues, interest, expenditures, restatements, etc. (optional)

N/A

## TABLE 2: DETAILED SUMMARY OF EXPENDITURES AND ACCOMPLISHMENTS

Provide a detailed summary of Measure B and BB Expenditures for the reporting fiscal year.

- Expenditure total must correspond to your Audited Financial Statements.

- Expenditures must match the total expenditures reported on Table 1 and 3 for the fiscal year.

No.	Project Category (Drop-down Menu)	Project Phase (Drop-down Menu)	Project Type (Drop-down Menu)	Project Name	Project Description/Benefits	Quantity Completed in FY 14-15	Units for Quantity (Drop-down Menu)	Additional description on units or accomplishments	ure B xpenditures	Measure BB DLD Expenditures	Governing Board Approved?
1	Pedestrian	PS&E	Pedestrian Crossing	ST1413 Amador Valley Blvd. Crosswalk Improvements	Added Rectangular Rapid Flashing Beacon at two commercila driveway intersection, which provided enhanced crossing for pedstrians in the Downtown area.		Intersections	crosswalk improvement	\$ 15,381	\$ -	Yes
2	Bike/Ped	Maintenance	Streetscape / Complete Streets	ST5114 Annual Slurry Seal Program FY 13/14	Installed	2.2	Lane Miles	Bike lanes	\$ 5,211	\$ -	Yes
3		Scoping, Feasibility, Planning	Education and Promotion	Bicycle and Pedestrian Program Implementation	This project includes educational and promotional projects recommended in the Bike and Ped Plan, including Bike to Work, Safety Classes, etc.	8 events	Other (describe in Column J)	4 safety classes and 4 other outreach events	\$ 9,349	\$ -	Yes
4	Bike/Ped	Maintenance	Multiuse Paths (Class I)	Class I shared Path Maintenance needs	Prepared the maitenance plan	Plan Completed	Other (describe in Column J)	New maintennance Plan	\$ 25,650	\$ -	Yes
5		Scoping, Feasibility, Planning	Master Plan	City of Dublin Bicycle & Pedestrian Master Plan Update	This project updated the City's 2007 Bicycle Master Plan and developed the City's first Pedestrian Master Plan combining them into one document.	Updated Plan	Other (describe in Column J)	Updated the Bike and Ped Plan	\$ 14,628	\$ -	Yes
								TOTAL	\$ 70,219	\$ -	
								Match to Table 1?	TRUE	TRUE	

**Bicycle and Pedestrian Direct Local Distribution Program** 

**Reporting Period - Fiscal Year 2014-15** 

## TABLE 3a: MEASURE B ANNUAL IMPLEMENTATION PLAN AND FUND RESERVES

There are FOUR Sections on this worksheet. Note the Dashboard Summary Box 1-3 are auto populated for reference/evaluation purposes; based on information inputted in Box 4-11.

- 1. Complete the EVEN Boxes first (starting with Box 4) with the fiscal year's expenditures, and then proceed to the ODD Boxes.
- 2. In the EVEN Numbered Boxes, enter the FY 14-15 Actual Expenditures that occurred.
- 3. In the ODD Numbered Boxes, demonstrate the use of total available funds (Box 1, Total Funds Available in PURPLE) to proposed planned and reserve projects/categories.

# MEASURE B DASHBOARD SUMMARY - Boxes 1-3 are Auto populated Reference Tables based on reported information from Box 4-11. Do not modify or input information in Boxes 1-3.

BOX 1		
MB Funds Available for FY 15-16 A	llo	cation
FY 14-15 MB End of Year Fund Balance (From Table 1)	\$	132,157
FY 14-15 Summary of End of Year Balance		
FY 14-15 Planned Project Balance <sup>1</sup>	\$	24,891
FY 13-16 Capital Reserve Window Balance <sup>2</sup>	\$	-
FY 14-17 Capital Reserve Window Balance <sup>2</sup>	\$	-
FY 15-18 Capital Reserve Window Balance <sup>2</sup>	\$	23,490
FY 14-15 Operations Reserve Balance <sup>3</sup>	\$	56,540
FY 14-15 Undesignated Reserve Balance <sup>4</sup>	\$	13,595
FY 14/15 Actual vs. Projected Revenue <sup>5</sup>	\$	13,641
Sub-total <sup>6</sup>	\$	132,157
Subtract FY 13-16 Capital Reserve Commitment	\$	-
Subtract FY 14-17 Capital Reserve Commitment	\$	-
Subtract FY 15-18 Capital Reserve Commitment	\$	(23,490)
FY 14-15 Uncommitted Rollover Balance	\$	108,667
FY 15-16 MB Projected Revenue	\$	159,962
Total FY 15-16 MB Funds Available <sup>7</sup>	\$	268,629

	BOX 2a												
FY 14-15 MB Planned vs. Actual Expenditures													
	Р	lanned		Actual	U	nspent	% Unspent						
Planned	\$	95,110	\$	70,219	\$	24,891	26%						
FY 13-16 Cap	\$	-	\$	-	\$	-	-						
FY 14-17 Cap	\$	-	\$	-	\$	-	-						
FY 15-18 Cap	\$	-	\$	-	\$	-	-						
Operations	\$	56,540	\$	-	\$	56,540	100%						
Undesignated	\$	13,595	\$	-	\$	13,595	100%						

Box 2b Notes

	BOX 2b												
	CAPITAL RESERVE TRACKING REALLOCATION VERIFICATION TOOL												
	Original Expended Amount To Amount Remaining												
	Window Allocation <sup>1</sup> FY 14-15 Allocate <sup>2</sup> Allocated <sup>3</sup> to Allocate <sup>4</sup>												
Window	Allo	cation <sup>1</sup>	FY	14-15	Al	locate <sup>2</sup>	All	ocated <sup>3</sup>	to /	Allocate <sup>4</sup>	allocated?		
Window FY 13-16	Allo \$	cation <sup>1</sup>	<b>FY</b> \$	<b>14-15</b> -	<b>Al</b> \$	locate <sup>2</sup>	<b>All</b> \$	ocated <sup>3</sup>	<b>to /</b> \$	Allocate <sup>4</sup>	allocated? TRUE		
	Allo \$ \$	cation <sup>1</sup> - -	<b>FY</b> \$ \$	<b>14-15</b> - -	<b>Al</b> \$ \$	locate <sup>2</sup>	All \$ \$	ocated <sup>3</sup> - -	<b>to /</b> \$ \$	Allocate <sup>4</sup> - -			

1. Original identified is the amount set in prior year's compliance report.

3. Amount re-identified by recipient in the Capital Reserve Box 6 and 7.

Box 1 Notes

1. Auto populated from Box 4's Balance, only shows positive balances.

2. Last Year's identified Capital Reserve commitment subtract FY 14/15 Expenditures.

3. Auto populated from Box 8's Operation Balance.

4. Auto populated from Box 10's Undesignated Balance.

5. Amount is Actual Distributions/interest subtract Last Year's provided revenue projections.

6. Sub-total Balance should match FY 14-15 Ending Balance, noted in the top of Box 1. Box will turn GREEN if true.

7. Funds available (not previously committed in a Capital Fund Reserve) to allocate to FY 15-16 planned and/or reserves categories (ODD Numbered Boxes).

SE	CTION	1: ANNUAL PLANNED PROJECTS (UNRESERVED FU	JNDS)											
		PLANN FY 14-15 P				FY 15-16 PLANNED PR	BOX 5 OJECTS (unre	served funds)						
No	Local ID No	. Project Name	Planned Expenditures FY 14-15	Actual Expenditures FY 14-15	Unspent Balance	Unspent Percent	Provide an explanation for positive or negative fund balances.	]	Index No.	Local Project No.		Planned openditures FY 15-16	Governing Board Approved?	Describe Project Status as of June 30, 2015.
1	FY14-1 P1		\$ 20,110	\$ 9,349	\$ 10,761	54%			1		FY15-16 Bicycle/Pedestrian Plan Program	10,110	Yes	On-Going
2	FY14-15	P2 Bicycle/Pedestrian Master Plan Update	\$ 15,000	\$ 14,628	\$ 372	2%			2		\$	-		
3	FY14-15	P3 FY14-15 Slurry Seal Program	\$ 30,000	\$ 5,211	\$ 24,789	83%			3		\$	-		
4	N/A	Class I Shared Use Path Condition Assessment	\$ 30,000	\$ 25,650	\$ 4,350	15%			4		\$	-		
5	ST1413	Amador Valley Blvd. Crosswalk Improvements		\$ 15,381	\$ (15,381)	-			5		\$	-		
		TOTAL FY 14-15 PLANNED VS ACTUAL EXPENDITURES	\$ 95,110	\$ 70,219	\$ 24,891	26%		_			FOTAL FY 15-16 \$	10,110		

		BOX 3								
FY 15-16 Allo	ocation Su	ummary of	f Available	e MB Func	ls					
Category	FY 15-16	FY 16-17	FY 17-18	FY 18-19		TOTAL				
Planned Projects	\$ 10,110				\$	10,110		%	Max. %	Allocation
FY 16-19 Capital Reserve	\$-	\$ 200,000	\$-	\$-	\$	200,000	Max. Allocation	Allocated	Allowed	under max.?
Operations Reserve	\$ 58,519				\$	58,519	\$ 79,981	37%	50%	TRUE
Undesignated Reserve	\$-				\$	-	\$ 15,996	0%	10%	TRUE
TOTAL Measure B	\$ 68,629	\$ 200,000	\$-	\$-	\$	268,629	Total amount must equ	ial Box 1. See Bo	x 3a.	

BC	)X	<b>3</b> a	
MB FY 15-16 Allocation	Ve	rification	All funds available
BOX 1: Available Funds	\$	268,629	for FY 15-16
BOX 3: Allocated Funds	\$	268,629	Allocated ?
Remaining Amount	\$	0	TRUE
Demoising and such result reflect 700 t	a tra d	teres and televise of Character	and a fearly as a flately to

Remaining amount must reflect ZERO to indicate identification of all available Measure B funds. +/- \$1 differences acceptable.

2. Unspent fund balance originally committed to the reserves that must be reallocated within the respective reserve windows.

4. Remaining amount should be zero to indicate identification of all originally identified Capital Reserve Funds. +/- \$1 differences acceptable.

SEC	TION 2	: CAPITAL FUND RESER	VE									
			BOX 6				BOX 7a					BOX 7b
			CAPITAL FUND RESERVE					CAPITAL FU	ND RESERVE			CAPITAL FUND RESERVE
		<b>FY 14</b> -1	5 PLANNED VS ACTUAL EXPENDITURES					FY 15-16 thro	ough FY 18-19			Fund Adjustments and Project Status
				Planned	Actual							1) Explain unexpended funds in FY 14-15 and any reallocation.
	Local			Expenditures	Expenditures	Unspent						The City has reallocated the funds as per the timely use of funds policy
No.	ID No.	Project Name	Reserve Window	FY 14-15	FY 14-15	Balance	FY 15-16	FY 16-17	FY 17-18	FY 18-19		
			FY 13-16 Window			\$-	\$-		_			2) Describe changes to the reserve for this project.
		Citywide Class I Shatred Use Path	FY 14-17 Window			\$-	\$-	\$-				The City has added additional funding to accumulate adequate funding for this CIP project
1	N/A	Maintenance	Prior Yr's Plan for FY 15-18 Window				\$ 23,490			_		
		Wantenance	Actual / Confirm Plan FY 15-18			\$-		\$ 23,490				
			FY 16-19 Window				\$ -	\$ 200,000	\$ -	\$ -		3) Describe project status as of June 30, 2015.
			Tota	I\$ -	\$ -	\$ -	\$ -	\$ 223,490	\$ -	\$ -		On schedule
											-	

TOTAL FY 14-15 CAPITAL RESERVE	Planned	Actual	Unspent	Unspent %
PLANNED VS. ACTUAL	\$-	\$-	\$-	-

	Summary	of Capital Fund Reserve - Fur	nds l	Jsed and Ic	lent	ified from F	Y 1	4-15 throug	h FY 18	-19	Summary of Capital Fund Reserve - Funds Used and Identified from FY 14-15 through FY 18-19														
Window	FY 14-15		F	Y 15-16		FY 16-17		FY 17-18	FY	18-19		Total													
FY 13-16	\$-		\$	-							\$	-													
FY 14-17	\$-		\$	-	\$	-					\$	-													
FY 15-18	\$-		\$	-	\$	23,490	\$	-			\$	23,49													
FY 16-19			\$	-	\$	200,000	\$	-	\$	-	\$	200,00													
Tota	I\$-		\$	-	\$	223,490	\$	-	\$	-	\$	223,49													

## **SECTION 3:OPERATIONS FUND RESERVE**

The Operation Fund Reserve may be established to address operational

fluctuations. Maximum 50% of annual revenue.

**Directions** 

For previously identified Operations Fund Reserve, funds should be use only after balances in the Planned Projects (Box 4) have been exhausted. Thereafter, if the agency needs to use this reserve, then withdraw expenses in Box 8 and report use in Box 4.

To establish a new annual undesignated reserve, complete Box 9.

## SECTION 4:UNDESIGNATED FUND RESERVE

The Undesignated Fund Reserve may be established to address undefined transportation needs. Maximum 10% of annual revenue.

#### **Directions** For previously identified Undesignated Fund Reserves, funds should be use only

after balances in the Planned Projects (Box 4) have been exhausted. Thereafter, if the agency needs to use this reserve, then withdraw expenses in Box 8 and report use in Box 4.

To establish a new annual undesignated reserve, complete Box 11.

			-15 OPERAT	OX 8 IONS FUND RESERVE UAL EXPENDITURES	BOX 9 FY 15-16 OPERATIONS FUND RESERVE
Planned	Actual				
Operations	Expenditures	Unspent	Unspent	Describe reason for fund balance & any funds reallocated	FY 15-16 Operations Fund Reserve\$58,5
FY 14-15	FY 14-15	Balance	Percent	and used for Box 4 activities.	
\$ 56,540		\$ 56,540	100%	Funds were reallocated to appropriate reserve funds in FY 15/16	

			NDESIGNATE	DX 10 D FUND RESERVE 5 ACTUAL EXPENDITURES	BOX 11 FY 15-16 UNDESIGNATED FUND RES	ERVE
Planned	Actual					
Undesignated	Expenditures	Unspent	Unspent	Describe reason for fund balance & any funds reallocated	FY 15-16 Undesignated Fund Reserve	\$ -
FY 14-15	FY 14-15	Balance	Percent	and used for Box 4 activities.		
\$ 13,595	\$-	\$ 13,595	100%	Funds were reallocated to appropriate reserve funds in FY 15/16		

**Bicycle and Pedestrian Direct Local Distribution Program** 

**Reporting Period - Fiscal Year 2014-15** 

# TABLE 3b: MEASURE BB ANNUAL IMPLEMENTATION PLAN AND FUND RESERVES

There are FOUR Sections on this worksheet. Note the Dashboard Summary Box 1-2 are auto populated for reference/evaluation purposes; based on information inputted in Box 3-6. 1. Starting with Box 4, demonstrate the use of total available funds (Box 1, Total Funds Available in PURPLE) to proposed planned and reserve projects/categories.

# MEASURE BB DASHBOARD SUMMARY - Boxes 1-3 are Auto populated Reference Tables based on reported information from Box 4-11. Do not modify or input information in Boxes 1-3.

BOX 1		
MBB Funds Available for FY 15-16	Allo	cation
FY 14-15 MBB End of Year Fund Balance <sup>1</sup>	\$	24,234
FY 15-16 MBB Projected Revenue <sup>2</sup>	\$	130,619
Total FY 15-16 MBB Funds Available <sup>3</sup>	\$	154,853

	Box	1	Notes
--	-----	---	-------

1. Auto populated from Table 1 End of Year Fund Balance

2. Projected FY 15-16 Measure BB Revenue as of 5/21/15.

3. Funds available to allocate to FY 15-16 planned and/or reserves categories.

		E	3OX 2									
FY 15-16 Allo	ocation Su	mr	mary of	Available	<b>MBB</b> Fund	ls						
Category	FY 15-16	F	Y 16-17	FY 17-18	FY 18-19		TOTAL					
Planned Projects	\$-					\$	-			%	Max. %	Allocation
FY 16-19 Capital Reserve	\$-	\$	154,853	\$-	\$-	\$	154,853	Max	. Allocation	Allocated	Allowed	under max.?
Operations Reserve	\$-					\$	-	\$	65,310	0%	50%	TRUE
Undesignated Reserve	\$-					\$	-	\$	13,062	0%	10%	TRUE
TOTAL Measure BB	\$-	\$	154,853	\$-	\$-	\$	154,853	Total a	amount must equ	al Box 1. See Box	( 3a.	

# SECTION 1: ANNUAL PLANNED PROJECTS (UNRESERVED FUNDS)

	BOX 3 FY 15-16 PLANNED PROJECTS (unreserved funds)													
Index No.	Local Project No.	Project Name	Planned Expenditures FY 15-16	Governing Board Approved?	Describe Project Status as of June 30, 2015.									
1			\$ -											
	TOTAL FY 15-16 PLANNED PROJEC		\$-											

BO	K 2a		
MBB FY 15-16 Allocation	Verification	All funds available	Remaining amount must reflect ZERO to indicate identification of all
BOX 1: Available Funds	\$ 154,853	for FY 15-16	available Measure BB funds. +/- \$1 differences acceptable.
BOX 2: Allocated Funds	\$ 154,853	Allocated ?	
Remaining Amount	\$-	TRUE	

SEC	<b>FION 2:</b>	<b>CAPITAL FUND RESER</b>	VE						
			BOX 4					BOX 4a	
			CAPITAL FUND RESE	RVE				CAPITAL FUND RESERVE	
			FY 15-16 through FY 1	8-19					Project Status
	Local								1) Describe project status as of June 30, 2015.
No.	ID No.	Project Name	Reserve Window	FY 15-16	FY 16-17	FY 17-18	FY 18-19		Funds were allocated to a CIP. Project on schedule.
1	N/A	Bike and Ped Improvements	FY 16-19 Window		\$ 154,853	\$-	\$-		
				Summa	ry of Capital Fun	d Reserve - FY	Y 18-19		
				FY 15-16	FY 16-17	FY 17-18	FY 18-19	Total	

- \$ 154,853

FY 16-19 Window \$ - \$ 154,853 \$

## **SECTION 3:OPERATIONS FUND RESERVE**

The Operation Fund Reserve may be established to address operational fluctuations. Maximum 50% of annual revenue.

**Directions** 

To establish a new annual undesignated reserve, complete Box 9.

BOX 5	
FY 15-16 OPERATIONS FUND RESE	RVE
FY 15-16 Operations Fund Reserve	\$ -
BOX 6	
	ERVE
FY 15-16 UNDESIGNATED FUND RES	ERVE
	s -

SECTION 4:UNDESIGNATED FUND RESERVE

The Undesignated Fund Reserve may be established to address undefined transportation needs. Maximum 10% of annual revenue.

**Directions** 

To establish a new annual undesignated reserve, complete Box 11.

- \$

# AUTOPOPULATED TRACKING SUMMARY

**Bicycle/Pedestrian Program** 

### 1. Capital Fund Reserves

This summary is automatically populated from Table 3 to capture the status of the Capital Fund Reserve Windows, expenditures, and balances.

Μ	EASURE B Ca	pital F	und Reserve S	ummary																
Ş		Origir	nal Reserve	FY 12/13	EV 1	3/14	EV	14/15	FY 15/16	6	Y 16/17	FY 18/19	EV	19/20	Origi	nal Amount	E	Expended	R	emaining
opu		Comn	nitment	FT 12/13	FT 1	5/14	ГТ	14/13	1 13/10	F	1 10/17	-1 10/15		19/20	Oligi			To Date		Balance
Ň	FY 13-16	\$	-	\$-	\$	-	\$	-	\$ -						\$	-	\$	-	\$	-
2 2	FY 14-17	\$	-		\$	-	\$	-	\$ -	\$	-				\$	-	\$	-	\$	-
	FY 15-18	\$	23,490				\$	-	\$ -	\$	23,490	\$ -			\$	23,490	\$	-	\$	23,490
Å	FY 16-19	\$	200,000				-		\$ -	\$	200,000	\$ -	\$	-	\$	200,000	\$	-	\$	200,000

Μ	EASURE BB C	Capital	Fund Reserve	Summary									
serve		•	al Reserve nitment	FY 12/13	FY 13/14	FY 14/15	FY 15/16	FY 16/17	FY 18/19	FY 19/20	Original Amount	Expended To Date	Remaining Balance
Re	FY 16-19	\$	154,853				\$-	\$ 154,853	\$ -	\$-	\$ 154,853	\$-	\$ 154,853

### 2. Overall Implementation Plan

Provides a summary of Measure B and BB allocations - comprised of End-of Year Fund balances + Projected Annual Revenue.

Total Measure B Implementation Plan Summary											
Category	FY 15-16	FY 16-17	FY 17-18	FY 18-19		TOTAL					
Planned Projects	\$ 10,11	)			\$	10,110					
FY 13-16 Capital Reserve	\$	-			\$	-					
FY 14-17 Capital Reserve	\$	- \$ -			\$	-					
FY 15-18 Capital Reserve	\$	- \$ 23,490	\$-		\$	23,490					
FY 16-19 Capital Reserve	\$	- \$ 200,000	\$-	\$-	\$	200,000					
Operations Reserve	\$ 58,51	)			\$	58,519					
Undesignated Reserve	\$	-			\$	-					
TOTAL Measure B	\$ 68,629	\$ 223,490	\$-	\$-	\$	292,119					

Total Measure BB Implementation Plan Summary											
Category		FY 15-16		FY 16-17		FY 17-18	FY 18-19		TOTAL		
Planned Projects	\$	-							\$	-	
FY 16-19 Capital Reserve	\$	-	4	\$ 154,853	\$	-	\$	-	\$	154,853	
Operations Reserve	\$	-							\$	-	
Undesignated Reserve	\$	-							\$	-	
TOTAL Measure BB	\$	-	Ş	\$ 154,853	\$	-	\$	-	\$	154,853	

#### Local Streets and Roads Direct Local Distribution Program **Reporting Period - Fiscal Year 2014-15**

	teporting renou			
	GENERAL COMPL	IANCE REPORTING		
Complete the questions below to confirm/docume	nt completion of the	e Master Programs Funding Agreem	ents Reporting Requ	iirements.
. What is your agency's Pavement Condition Index?			PCI =	85
Use 2013 Data from MTC's Street Fight Report ->		tc.ca.gov/news/street_fight/pci.htm		05
	<u></u>		-	
<b>If your PCI falls below a score of 60 (fair condition)</b> Indicate N/A, if not applicable.	), specify what action	ons are being implemented to incre	ase the PCI.	
N/A				
ublicity Poquiroments				
ublicity Requirements			a sector a sector	
Complete the questions below. Attach a copy of the	e article, example p	notos of posted signage, and websit	e printouts.	
				Yes/No
. Did your agency publish an article highlighting Me	Measure B	Yes		
			Measure BB	Yes
List Publication(s) and Date of Publication	Measure B or BB?	If no article was published, expl	ain below.	
2015 City Annual Report - March 2015	Measure B	N/A		
2015 City Annual Report - March 2015	Measure BB			
		1		
		J		Yes/No
. Did your agency publish an website information h	ighlighting Measure	e B/BB funded activities?	Measure B	Yes
			Measure BB	Yes
Website link(s)	Measure B or BB?	If no website information publis	shed, explain below	
http://www.dublin.ca.gov/1354/Measure-BB-Funding	Measure BB	N/A		
http://www.dublin.ca.gov/283/Transportation	Measure B			
				Yes/No

Estimated # of Measure B Signs Posted 5 Estimated # of Measure BB Signs Posted

#### Project(s) associated with signage.

Street Maintenance Project (See attachment B5)

## Recently funded, pictures will be generated for next Fiscal Year.

Measure BB No

If no signage posted, explain below.

#### Local Streets and Roads Direct Local Distribution Program Reporting Period - Fiscal Year 2014-15

### **TABLE 1: REVENUE AND EXPENDITURES**

Complete the questions below based on the Measure B and BB Audited Financial Statements.


- All values must correspond to your Audited Financial Statements.

- Expenditures must match the total expenditures calculated on Table 2 and 3 for the fiscal year.

#### **MEASURE B**

Beginning of Year Balance	\$ <u>816,319</u>		If expenditures are less than the revenue received during the fiscal year, explain why revenues exceed expenditures. If not applicable, indicate N/A. N/A
Revenue Interest	\$         396,556           \$         5,899		
		Expenses = Table 2?	
Expenditures	\$ <u>682,726</u>	TRUE	Additional information on revenues, interest, expenditures,
	\$ -		restatements, etc. (optional)
End of Year Fund Balance	\$ 536,048		N/A

#### **MEASURE BB**



If expenditures are less than the revenue received during the fiscal year, explain why revenues exceed expenditures.

If not applicable, indicate N/A.

Spending this funding was not possible as the Measure BB funding was not made available in time to be expended before the end of the FY.

Additional information on revenues, interest, expenditures, restatements, etc. (optional)

N/A

## TABLE 2: DETAILED SUMMARY OF EXPENDITURES AND ACCOMPLISHMENTS

Provide a detailed summary of Measure B and BB Expenditures for the reporting fiscal year.

- Expenditure total must correspond to your Audited Financial Statements.

- Expenditures must match the total expenditures reported on Table 1 and 3 for the fiscal year.

No.	Project Category (Drop-down Menu)	Project Phase (Drop-down Menu)	Project Type (Drop-down Menu)	Project Name	Project Description/Benefits	Quantity Completed in FY 14-15	Units for Quantity (Drop-down Menu)	Addi
1	Ped only	PS&E	Pedestrian Crossing	ST1413 Amador Valley Blvd. Crosswalk Improvements	Added enhanced crosswalk with		Other	Enhar
			Improvements		Rectangular Rapid Flashing Beacon		(describe in	
							Column J)	
2	Streets/Rds	Maintenance	Street	ST5014 Annual Street Overlay Program FY 13/14	Maintain PCI		Square Feet	
			Resurfacing/Maintena			125,000		
			nce					
3	Streets/Rds	Maintenance	Street	ST5015 Annual Street Overlay Program FY 14/15	Maintain PCI		Square Feet	Addit
			Resurfacing/Maintena			360,000		
			nce					

### A minimum of 15% of Measure BB LSR fund are required

How much of Measure BB LSR funds were

Percent of Measure BB LSR funds expe

address this delay.

litional description on units or accomplishments	Measure B DLD Expenditures	Measure BB DLD Expenditures	Governing Board Approved?
anced a crosswalk	4,260	\$ -	Yes
	595,562	\$ -	Yes
itional Funding came from OBAG	82,904	\$ -	Yes
TOTAL	\$ 682,726	\$-	
Match to Table 1?	TRUE	TRUE	

ed to be expended on bike/pedestrian Improvemen	its.	Meets minimum
re expended on bike/pedestrian improvements?	\$-	15% threshold?
expenditures on bike/pedestrian improvements:	0.00%	FALSE

If your agency did not meet the 15% minimum expenditure requirement, explain why in the box below The City did not receive Measure BB DLD funds in time to meet this requirement. Dublin will adjust the future expenditures to

There are FOUR Sections on this worksheet. Note the Dashboard Summary Box 1-3 are auto populated for reference/evaluation purposes; based on information inputted in Box 4-11. 1. Complete the EVEN Boxes first (starting with Box 4) with the fiscal year's expenditures, and then proceed to the ODD Boxes.

2. In the EVEN Numbered Boxes, enter the FY 14-15 Actual Expenditures that occurred.

# 3. In the ODD Numbered Boxes, demonstrate the use of total available funds (Box 1, Total Funds Available in PURPLE) to proposed planned and reserve projects/categories.

# MEASURE B DASHBOARD SUMMARY - Boxes 1-3 are Auto populated Reference Tables based on reported information from Box 4-11. Do not modify or input information in Boxes 1-3.

BOX 1							
MB Funds Available for FY 15-16 Allocation							
FY 14-15 MB End of Year Fund Balance (From Table 1)	\$	536,048					
FY 14-15 Summary of End of Year Balance							
FY 14-15 Planned Project Balance <sup>1</sup>	\$	151,251					
FY 13-16 Capital Reserve Window Balance <sup>2</sup>	\$	97,658					
FY 14-17 Capital Reserve Window Balance <sup>2</sup>	\$	89,879					
FY 15-18 Capital Reserve Window Balance <sup>2</sup>	\$	-					
FY 14-15 Operations Reserve Balance <sup>3</sup>	\$	181,045					
FY 14-15 Undesignated Reserve Balance <sup>4</sup>	\$	-					
FY 14/15 Actual vs. Projected Revenue⁵	\$	16,215					
Sub-total <sup>6</sup>	\$	536,048					
Subtract FY 13-16 Capital Reserve Commitment	\$	(97,658)					
Subtract FY 14-17 Capital Reserve Commitment	\$	(89,879)					
Subtract FY 15-18 Capital Reserve Commitment	\$	-					
FY 14-15 Uncommitted Rollover Balance	\$	348,511					
FY 15-16 MB Projected Revenue	\$	422,058					
Total FY 15-16 MB Funds Available <sup>7</sup>	\$	770,569					

BOX 2a											
FY 14-15 MB Planned vs. Actual Expenditures											
	F	Planned		Actual	ļ	Unspent	% Unspen				
Planned	\$	635,282	\$	484,031	\$	151,251	24%				
FY 13-16 Cap	\$	296,353	\$	198,695	\$	97,658	33%				
FY 14-17 Cap	\$	-	\$	-	\$	-	-				
FY 15-18 Cap	\$	-	\$	-	\$	-	-				
Operations	\$	181,045	\$	-	\$	181,045	100%				
Undesignated	\$	-	\$	-	\$	-	-				

BOX 2b											
	CAPITAL RESERVE TRACKING										
REALLOCATION VERIFICATION TOOL											
	(	Original	E	xpended	Amount To		Amoun				
Window	~	Allocation <sup>1</sup>		FY 14-15		Allocate <sup>2</sup>		Allocate			
willdow	A	location	•		-						
FY 13-16	\$	296,353	\$	198,695	\$	97,658	\$	97,6			
					\$ \$			97,6 89,8			

1. Original identified is the amount set in prior year's compliance report.

3. Amount re-identified by recipient in the Capital Reserve Box 6 and 7.

635,282 \$ 484,031 \$ 151,251 24%

<u>Box 2b Notes</u>

Box 1 Notes

1. Auto populated from Box 4's Balance, only shows positive balances.

2. Last Year's identified Capital Reserve commitment subtract FY 14/15 Expenditures.

3. Auto populated from Box 8's Operation Balance.

4. Auto populated from Box 10's Undesignated Balance.

5. Amount is Actual Distributions/interest subtract Last Year's provided revenue projections.

6. Sub-total Balance should match FY 14-15 Ending Balance, noted in the top of Box 1. Box will turn GREEN if true.

7. Funds available (not previously committed in a Capital Fund Reserve) to allocate to FY 15-16 planned and/or reserves categories (ODD Numbered Boxes).

## SECTION 1: ANNUAL PLANNED PROJECTS (UNRESERVED FUNDS) BOX 4

			Box 4									
		PLANN	ED PROJECTS (ui	nreserved funds	s)							
	FY 14-15 PLANNED VS ACTUAL EXPENDITURES											
			Planned	Actual								
	Local		Expenditures	Expenditures	Unspent	Unspent						
No.	ID No.	Project Name	FY 14-15	FY 14-15	Balance	Percent						
1	ST5014	FY 13-14 Annual Street Overlay Program	\$ 396,867	\$ 396,867	\$-	-						
2	ST5015	FY 14-15 Annual Street Overlay Program	\$ 238,415	\$ 82,904	\$ 155,511	65%						
3	ST1413	ST1413 Amador Valley Blvd. Crosswalk Improvements		\$ 4,260	\$ (4,260)	-						
-												

<b>TOTAL FY 14-15</b>	÷	
PLANNED VS ACTUAL EXPENDITURES	Ş	

SEC	TION 2:	CAPITAL FUND RESER	VE						
			BOX 6 CAPITAL FUND RESERVE						
		FY 14-	15 PLANNED VS ACTUAL EXPENDITURES						
Planned Actual									
	Local			Exp	penditures	Ex	penditures	l	Unspent
No.	ID No.	Project Name	Reserve Window	F	FY 14-15 FY 14-15		14-15 FY 14-15 Balai		Balance
			Prior Yr's Plan for FY 13-16 Window	\$	296,353				
			Actual / Confirm Plan for FY 13-16			\$	198,695	\$	97,658
1	1 N/A FY 12-17 Annual Street Overlay	FY 14-17 Window			\$	-	\$	-	
			FY 15-18 Window			\$	-	\$	-
			FY 16-19 Window						

	Local			Planned Expenditures	Actual Expenditures	Unspent
No.	ID No.	Project Name	Reserve Window	FY 14-15	FY 14-15	Balance
			FY 13-16 Window			\$-
			Prior Yr's Plan for FY 14-17 Window			
2	ST5015	FY 14019 Annual Street Overlay	Actual / Confirm FY 14-17 Window		\$-	\$-
			FY 15-18 Window		\$-	\$-
			FY 16-19 Window			
			Total	\$-	\$-	\$-

TOTAL FY 14-15 CAPITAL RESERVE	F	Planned	Actual	ι	Inspent	Unspen
PLANNED VS. ACTUAL	\$	296,353	\$ 198,695	\$	97,658	33%

Summary of Capital Fund Reserve - Funds Used and Identified from FY 14-15 through FY 18-19										
ndow	FY 14-15		F	Y 15-16	F	Y 16-17		FY 17-18	FY 18-19	То
′ 13-16	\$ 198,695		\$	97,658						\$ 29
( 14-17	\$-		\$	-	\$	89,879				\$ 5
15-18	\$-		\$	-	\$	-	\$	-		\$
Y 16-19			\$	-	\$	520,351	\$	-	\$ -	\$ 52
Total	\$ 198,695		\$	97,658	\$	610,230	\$	-	\$ -	\$ 90

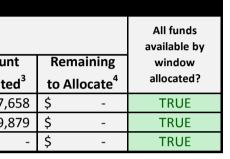
Local Streets and Roads Direct Local Distribution Program

**Reporting Period - Fiscal Year 2014-15** 

TABLE 3a: MEASURE B ANNUAL IMPLEMENTATION PLAN AND FUND RESERVES



		BOX 3								
FY 15-16 All	ocation S		f Available	e MB Func	ls					
Category	FY 15-16	FY 16-17	FY 17-18	FY 18-19	Г	TOTAL				
Planned Projects	\$-				\$	-		%	Max. %	Allocat
FY 16-19 Capital Reserve	\$-	\$ 520,351	\$-	\$-	\$	520,351	Max. Allocation	Allocated	Allowed	under m
<b>Operations Reserve</b>	\$ 211,029				\$	211,029	\$ 211,029	50%	50%	TRU
Undesignated Reserve	\$ 39,189				\$	39,189	\$ 42,206	9%	10%	TRU
TOTAL Measure B	\$ 250,218	\$ 520,351	\$-	\$-	\$	770,569	Total amount must equ	ual Box 1. See Bo	x 3a.	

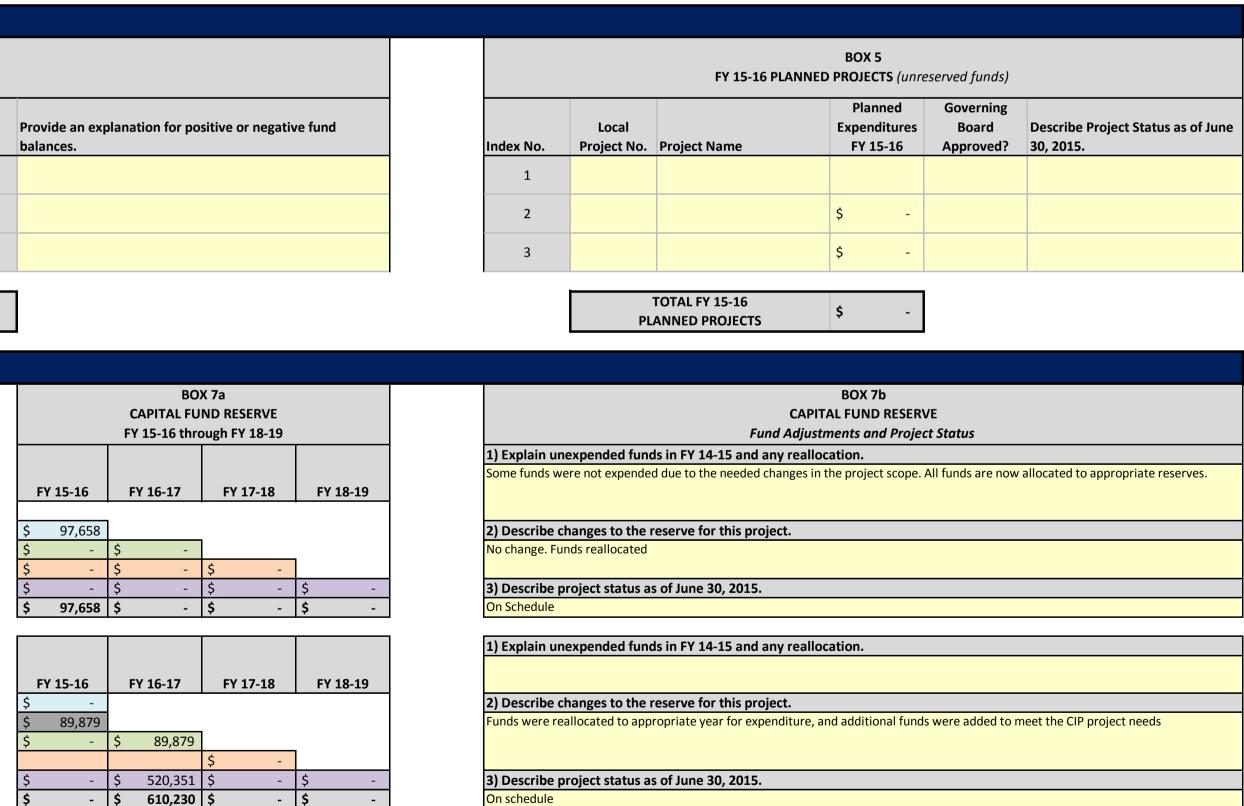


BC	BOX 3a							
MB FY 15-16 Allocation Verification								
BOX 1: Available Funds \$ 770,569 All funds available for FY 15-16 Allocated ?								
BOX 3: Allocated Funds \$ 770,569								
Remaining Amount \$ (0) TRUE								
Remaining amount must reflect ZERO to	Remaining amount must reflect ZERO to indicate identification of all available							

Measure B funds. +/- \$1 differences acceptable.

2. Unspent fund balance originally committed to the reserves that must be reallocated within the respective reserve windows.

4. Remaining amount should be zero to indicate identification of all originally identified Capital Reserve Funds. +/- \$1 differences acceptable.



ent %



# **SECTION 3:OPERATIONS FUND RESERVE**

The Operation Fund Reserve may be established to address operational fluctuations. Maximum 50% of annual revenue.

**Directions** 

For previously identified Operations Fund Reserve, funds should be use only after balances in the Planned Projects (Box 4) have been exhausted. Thereafter, if the agency needs to use this reserve, then withdraw expenses in Box 8 and report use in Box 4.

To establish a new annual undesignated reserve, complete Box 9.

# SECTION 4: UNDESIGNATED FUND RESERVE

The Undesignated Fund Reserve may be established to address undefined transportation needs. Maximum 10% of annual revenue.

### **Directions**

For previously identified Undesignated Fund Reserves, funds should be use only after balances in the Planned Projects (Box 4) have been exhausted. Thereafter, if the agency needs to use this reserve, then withdraw expenses in Box 8 and report use in Box 4.

To establish a new annual undesignated reserve, complete Box 11.

				I-15 OPER
	Planned	Actual		
0	perations	Expenditures	Unspent	Unspen
1	FY 14-15	FY 14-15	Balance	Percen
\$	181,045	\$-	\$ 181,045	100%

	BOX 10 UNDESIGNATED FUND RESERVE FY 14-15 PLANNED VS ACTUAL EXPENDITURES				BOX 11 FY 15-16 UNDESIGNATED FUND RES	SERVE	
Planned Undesignated FY 14-15	Actual Expenditures FY 14-15	Unspent Balance		Describe reason for fund balance & any funds reallocated and used for Box 4 activities.	FY 15-16 Undesignated Fund Reserve	\$	39,189
\$-	\$-	\$-	-				

### BOX 8 RATIONS FUND RESERVE ACTUAL EXPENDITURES

ItDescribe reason for fund balance & any funds reallocatedtand used for Box 4 activities.Funds were reallocated to appropriate reserve funds in FY 15/16

BOX 9 FY 15-16 OPERATIONS FUND RESEF	RVE	
FY 15-16 Operations Fund Reserve	\$	211,029



Local Streets and Roads Direct Local Distribution Program

**Reporting Period - Fiscal Year 2014-15** 

## TABLE 3b: MEASURE BB ANNUAL IMPLEMENTATION PLAN AND FUND RESERVES

There are FOUR Sections on this worksheet. Note the Dashboard Summary Box 1-2 are auto populated for reference/evaluation purposes; based on information inputted in Box 3-6. 1. Starting with Box 4, demonstrate the use of total available funds (Box 1, Total Funds Available in PURPLE) to proposed planned and reserve projects/categories.

# MEASURE BB DASHBOARD SUMMARY - Boxes 1-3 are Auto populated Reference Tables based on reported information from Box 4-11. Do not modify or input information in Boxes 1-3.

BOX 1					
MBB Funds Available for FY 15-16 Allocation					
FY 14-15 MBB End of Year Fund Balance <sup>1</sup>	\$	70,906			
FY 15-16 MBB Projected Revenue <sup>2</sup>	\$	379,954			
Total FY 15-16 MBB Funds Available <sup>3</sup>	\$	450,860			

Box	1	Notes
	-	

1. Auto populated from Table 1 End of Year Fund Balance

2. Projected FY 15-16 Measure BB Revenue as of 5/21/15.

3. Funds available to allocate to FY 15-16 planned and/or reserves categories.

			BOX 2									
FY 15-16 Allo	ocation Su	m	mary of	Available	<b>MBB</b> Fund	ls						
Category	FY 15-16		FY 16-17	FY 17-18	FY 18-19		TOTAL					
Planned Projects	\$-					\$	-			%	Max. %	Allocation
FY 16-19 Capital Reserve	\$-	\$	450,860	\$-	\$-	\$	450,860	Max	. Allocation	Allocated	Allowed	under max.?
Operations Reserve	\$-					\$	-	\$	189,977	0%	50%	TRUE
Undesignated Reserve	\$-					\$	-	\$	37,995	0%	10%	TRUE
TOTAL Measure BB	\$-	\$	450,860	\$-	\$ -	\$	450,860	Total a	mount must equ	al Box 1. See Box	: 3a.	

# SECTION 1: ANNUAL PLANNED PROJECTS (UNRESERVED FUNDS)

	BOX 3 FY 15-16 PLANNED PROJECTS (unreserved funds)											
Planned     Governing       Local     Expenditures     Board												
Index No.	Project No.	Project Name	FY 15-16	Approved?	Describe Project Status as of June 30, 2015.							
1			\$ -									
Γ	TOTAL FY 1 PLANNED PRO		\$ -									

BO	X 2	а		
MBB FY 15-16 Allocation	Ve	rification	All funds available	Remaining amount must reflect ZERO to indicate identification of all
BOX 1: Available Funds	\$	450,860	for FY 15-16	available Measure BB funds. +/- \$1 differences acceptable.
BOX 2: Allocated Funds	\$	450,860	Allocated ?	
Remaining Amount	\$	-	TRUE	

# **SECTION 2: CAPITAL FUND RESERVE**

			BOX 4				
			CAPITAL FUND RESE	RVE			
			FY 15-16 through FY 1	18-19			
	Local						
No.	ID No.	Project Name	<b>Reserve Window</b>	FY 15-16	FY 16-17	FY 17-18	FY 18-19
1	N/A	Street Overlay FY16/17	FY 16-19 Window	\$ -	\$ 383,044	\$-	\$-
	Local						
No.	ID No.	Project Name	Reserve Window	FY 15-16	FY 16-17	FY 17-18	FY 18-19
2	N/A	Bike and Ped Improvements	FY 16-19 Window	\$ -	\$ 67,816	\$ -	\$ -

	Summa	ry of Capital Fur	nd Reserve - FY	14-15 through F	Y 18-19
	FY 15-16	FY 16-17	FY 17-18	FY 18-19	Total
FY 16-19 Window	\$-	\$ 450,860	\$-	\$-	\$ 450,860

## **SECTION 3:OPERATIONS FUND RESERVE**

The Operation Fund Reserve may be established to address operational fluctuations. Maximum 50% of annual revenue.

**Directions** 

To establish a new annual undesignated reserve, complete Box 9.

# SECTION 4:UNDESIGNATED FUND RESERVE

The Undesignated Fund Reserve may be established to address undefined transportation needs. Maximum 10% of annual revenue.

#### **Directions**

To establish a new annual undesignated reserve, complete Box 11.

BOX 6	
FY 15-16 UNDESIGNATED FUND RESERVE	

BOX 5 FY 15-16 OPERATIONS FUND RESERVE

\$

FY 15-16 Undesignated Fund Reserve \$


FY 15-16 Operations Fund Reserve

### BOX 4a CAPITAL FUND RESERVE **Project Status**

pe project status as of June 30, 2015. w Capital Project

## pe project status as of June 30, 2015.

w Capital Project and reflects 15% of the LSR funding to be used for Bike and Ped improvements



## AUTOPOPULATED TRACKING SUMMARY

Local Streets and Roads Program

### 1. Capital Fund Reserves

This summary is automatically populated from Table 3 to capture the status of the Capital Fund Reserve Windows, expenditures, and balances.

Μ	EASURE B	Сар	ital Fund Reserve	Summary														
3		C	Original Reserve	FY 12/13	FY 13/14		FY 14/15	FY 15/16	FY 16/17		FY 18/19		FY 19/20	Origi	inal Amount	Expended	R	emaining
lopu			Commitment	FT 12/13	FT 13/14		FT 14/15	FT 15/10	FT 10/17		FT 10/19		FT 19/20	Ung		To Date		Balance
Ň	FY 13-16	6	\$ 296,353	\$ -	\$ -	\$	(198,695)	\$ 97,658		-		-		\$	296,353	\$ (198,695)	\$	97,658
P Z	FY 14-17	7	\$ 89,879		\$ -	\$	-	\$ -	\$ 89,879					\$	89,879	\$ -	\$	89,879
ese	FY 15-18	8	\$-			\$	-	\$ -	\$ -	\$	-			\$	-	\$ -	\$	-
ľ	FY 16-19	9	\$ 520,351			-		\$ -	\$ 520,351	\$	-	\$	-	\$	520,351	\$ -	\$	520,351

Μ	EASURE BB C	apital	Fund Reserve	Summary									
serve		•	al Reserve iitment	FY 12/13	FY 13/14	FY 14/15	FY 15/16	FY 16/17	FY 18/19	FY 19/20	Original Amount	Expended To Date	Remaining Balance
Re	FY 16-19	\$	450,860				\$-	\$ 450,860	\$-	\$-	\$ 450,860	\$-	\$ 450,86

### 2. Overall Implementation Plan

Provides a summary of Measure B and BB allocations - comprised of End-of Year Fund balances + Projected Annual Revenue.

То	tal Measure I	3 Implementa	tion Plan Sum	mary		
Category	FY 15-16	FY 16-17	FY 17-18	FY 18-19	т	OTAL
Planned Projects	\$-				\$	-
FY 13-16 Capital Reserve	\$ 97,658				\$	97,658
FY 14-17 Capital Reserve	\$-	\$ 89,879			\$	89,879
FY 15-18 Capital Reserve	\$-	\$-	\$-		\$	-
FY 16-19 Capital Reserve	\$-	\$ 520,351	\$-	\$-	\$	520,351
Operations Reserve	\$ 211,029				\$	211,029
Undesignated Reserve	\$ 39,189				\$	39,189
TOTAL Measure B	\$ 347,876	\$ 610,230	\$-	\$-	\$	958,106

Tot	al Me	easure Bl	3 Imp	olementa	tion P	lan Sum	imary	
Category	FY	′ 15-16	F١	/ 16-17	FY :	17-18	FY 18-19	TOTAL
Planned Projects	\$	-						\$ -
FY 16-19 Capital Reserve	\$	-	\$	450,860	\$	-	\$-	\$ 450,860
Operations Reserve	\$	-						\$ -
Undesignated Reserve	\$	-						\$ -
TOTAL Measure BB	\$	-	\$	450,860	\$	-	\$-	\$ 450,860

# Measure B Expenditures Across All Programs FY 14-15 Report Card

Measure B						
FY 14-15 Planned Projects						
		Planned Expenditures	Ac	tual Expenditures	Unspent Amount	Unspent
Program		FY 14-15		FY 14-15	FY 14-15	Percentage
Bicycle and Pedestrian	\$	95,110	\$	70,219	\$ 24,891	26%
Local Streets and Roads	\$	635,282	\$	484,031	\$ 151,251	24%
	Totals: \$	730,392	\$	554,250	\$ 176,142	24%

Is the agency's unspent balance less than 30%?

TRUE