MEASURE B AND MEASURE BB

Annual Program Compliance Report

Reporting Fiscal Year 2014-2015

	AGENCY CONTACT INFORMATION									
Agency Name:	City of Alameda									
Date:	12/15/2015 (Revised 2.9.15)									
Primary Point of C	ontact									
Name:	Laurie Kozisek									
Title:	Acting Senior Engineer									
Phone:	510-747-7940									
Email:	Lkozisek@alamedaca.gov									

Agency's Certification of True and Accurate Reporting by Submission

By submitting this Compliance Report to the Alameda County Transportation Commission, the submitting agency certifies the compliance information reported is true and complete to the best of their knowledge, and the dollar figures in the agency's Audited Financial Statement <u>matches exactly</u> to the revenues and expenditures reported herein.

Program Compliance Report Structure

This Reporting Form is broken into the following sections for the Measure B and BB Direct Local Distribution Programs applicable to the recipient agency.

- * Cover Agency Contact
- * General Compliance Reporting
- * Table 1 Revenue and Expenditures
- * Table 2 Detailed Summary of Expenditures and Accomplishments
- * Table 3 Annual Implementation Plan and Fund Reserves
- * Measure B/BB Tracking Summary (auto populated from Table 3)
- * FY 14-15 Expenditure Summary (auto populated from Table 3)

Bicycle and Pedestrian Direct Local Distribution Program Reporting Period - Fiscal Year 2014-15

GENERAL COMPLIANCE REPORTING

Complete the questions below to confirm/document completion of the Master Programs Funding Agreements Reporting Requirements.

1. Verify Bicycle/Pedestrian Master Plan Adoption. Per Section 7 of the Master Programs Fund Agreement Bicycle/Pedestrian Safety Program Implementation Guidelines, Alameda CTC requires local jurisdictions to have current individual or combined Bicycle and Pedestrian Master Plans (updated every five years) or demonstrate these plans will be adopted by December 31, 2015.

Specify the adoption year of the most current Bicycle and Pedestrian Master Plans, as applicable.						
Bicycle Master Plan	2010					
Pedestrian Master Plan	2009					
Bicycle and Pedestrian Master Plan	n/a					

Describe the your agency's plan to ensure a Bicycle and/or Pedestrian Master Plans will be adopted by the December 31, 2015 deadline, or updated. *Indicate N/A, if not applicable.*

We are currently updating both our Bike MP and our Ped MP and expect to have the updates completed and submitted to Council for adoption during FY 15-16.

2. Bicycle and Pedestrian Master Plans Core Elements.

Required core elements for pedestrian plans are described in the Toolkit for Improving Walkability linked below. <u>http://www.alamedactc.org/files/managed/Document/11852/ACTIA_Ped_Toolkit_UPDATE_FINAL_EL_web_2009.pdf</u>

Alameda CTC is currently developing guidelines that outline required core elements for bicycle plans. Until these guidelines are developed, bicycle plans should demonstrate that they contain the core elements from the California Streets and Highways Code Section 891.2 linked below.

http://www.dot.ca.gov/hq/LocalPrograms/bta/PDFs/Sec891_2.pdf

Which core elements are included in your agency's Bicycle and Pedestrian Master Plan(s)? A link or separate attachments to your Master Plan(s) core elements may be provided in response to this question.

All of the core elements are included. See http://alamedaca.gov/sites/default/files/document-files/bikestandardsfinalcompiled.pdf and http://alamedaca.gov/sites/default/files/document-files/pedplanfinal.pdf

Bicycle and Pedestrian Direct Local Distribution Program Reporting Period - Fiscal Year 2014-15

Publicity Requirements Complete the questions below. Attach a copy of the article, example photos of posted signage, and website printouts. Yes/No 3. Did your agency publish an article highlighting Measure B/BB funded activities? Yes/No List Publication(s) and Date of Publication Measure B or BB? If no article was published, explain below. Alameda CTC Reports E-News, August 2015 Measure B If no article sent in to MTC mentioned Measure B Streets and Roads, Measure B Alameda CTC Reports E-News, August 2015 Measure B If an article sent in to MTC mentioned Measure B Streets and Roads, Measure B Alameda CTC Reports E-News, August 2015 Measure B If an article sent in to MTC mentioned Measure B Streets and Roads, Measure B Alameda CTC Reports E-News, August 2015 Measure B If an article sent in to MTC mentioned Measure B Streets and Roads, Measure B Alameda CTC Reports E-News, August 2015 Measure B Measure B Bike and Ped, and Measure B Bike and Ped. No BB funds were spent in FY 14-15, an Measure B Ves/No Measure B Yes/No Measure B Measure B Yes Measure B Measure B Yes Measure B Measure B Yes Measure B
3. Did your agency publish an article highlighting Measure B/BB funded activities? Yes/No List Publication(s) and Date of Publication Measure B or BB? Alameda CTC Reports E-News, August 2015 Measure B If no article was published, explain below. The article sent in to MTC mentioned Measure B Streets and Roads, Measure B Bike and Ped, and Measure B Paratransit. The trimmed version omitted spectmention of Measure B Bike and Ped. No BB funds were spent in FY 14-15, an 4. Did your agency publish an website information highlighting Measure B/BB funded activities? Yes/No Website link(s) Measure B or BB? If no website information published, explain below. Measure B Yes Measure B Yes Measure B Yes
3. Did your agency publish an article highlighting Measure B/BB funded activities? Measure B Yes List Publication(s) and Date of Publication Measure B or BB? If no article was published, explain below. Alameda CTC Reports E-News, August 2015 Measure B If no article sent in to MTC mentioned Measure B Streets and Roads, Measure B Bike and Ped, and Measure B Paratransit. The trimmed version omitted spectment of Measure B Bike and Ped. No BB funds were spent in FY 14-15, an 4. Did your agency publish an website information highlighting Measure B B/BB funded activities? Yes Website link(s) Measure B or BB? If no website information published, explain below. Measure B or BB? Measure B or BB? If no website information published, explain below. No BB funds were spent, and no mention of BB-bike-ped-funded projects was
List Publication(s) and Date of Publication Measure B or BB? If no article was published, explain below. Alameda CTC Reports E-News, August 2015 Measure B Bike and Ped, and Measure B Paratransit. The trimmed version omitted spectmention of Measure B Bike and Ped. No BB funds were spent in FY 14-15, an 4. Did your agency publish an website information highlighting Measure B/BB funded activities? Measure B Website link(s) Measure B or BB? http://alamedaca.gov/sites/default/files/document-fi Measure B
List Publication(s) and Date of Publication Measure B or BB? If no article was published, explain below. Alameda CTC Reports E-News, August 2015 Measure B Alameda CTC Reports E-News, August 2015 Measure B Bike and Ped, and Measure B Paratransit. The trimmed version omitted spectmention of Measure B Bike and Ped. No BB funds were spent in FY 14-15, an Vebsite link(s) Measure B or BB? Measure B or BB? If no website information published, explain below. Vebsite link(s) Measure B or BB? http://alamedaca.gov/sites/default/files/document-fi Measure B
Alameda CTC Reports E-News, August 2015 Measure B Alameda CTC Reports E-News, August 2015 Measure B The article sent in to MTC mentioned Measure B Streets and Roads, Measure B Bike and Ped, and Measure B Paratransit. The trimmed version omitted spectmention of Measure B Bike and Ped. No BB funds were spent in FY 14-15, an 4. Did your agency publish an website information highlighting Measure B/BB funded activities? Measure B Yes/No Yes Measure B No BB funds were spent, and no mention of BB-bike-ped-funded projects was
Alameda CTC Reports E-News, August 2015 Measure B Alameda CTC Reports E-News, August 2015 Measure B The article sent in to MTC mentioned Measure B Streets and Roads, Measure B Bike and Ped, and Measure B Paratransit. The trimmed version omitted spectmention of Measure B Bike and Ped. No BB funds were spent in FY 14-15, an 4. Did your agency publish an website information highlighting Measure B/BB funded activities? Measure B Yes/No Yes Measure B No BB funds were spent, and no mention of BB-bike-ped-funded projects was
Bike and Ped, and Measure B Paratransit. The trimmed version omitted spectmention of Measure B Bike and Ped. No BB funds were spent in FY 14-15, an Measure B 4. Did your agency publish an website information highlighting Measure B/BB funded activities? Measure B Yes/No Website link(s) Measure B or BB? http://alamedaca.gov/sites/default/files/document-fi Measure B No BB funds were spent, and no mention of BB-bike-ped-funded projects was
mention of Measure B Bike and Ped. No BB funds were spent in FY 14-15, an Yes/No 4. Did your agency publish an website information highlighting Measure B/BB funded activities? Measure B Yes/No Measure B Measure B Yes Measure B Measure B Yes Measure B If no website information published, explain below. http://alamedaca.gov/sites/default/files/document-fi Measure B
4. Did your agency publish an website information highlighting Measure B/BB funded activities? Measure B Yes/No 4. Did your agency publish an website information highlighting Measure B/BB funded activities? Measure B Yes Website link(s) Measure B or BB? If no website information published, explain below. No BB funds were spent, and no mention of BB-bike-ped-funded projects was
4. Did your agency publish an website information highlighting Measure B/BB funded activities? Measure B Yes Measure B Measure B or BB? If no website information published, explain below. Mttp://alamedaca.gov/sites/default/files/document-fi Measure B No BB funds were spent, and no mention of BB-bike-ped-funded projects was
Website link(s) Measure B or BB? If no website information published, explain below. http://alamedaca.gov/sites/default/files/document-fi Measure B
Website link(s) Measure B or BB? If no website information published, explain below. http://alamedaca.gov/sites/default/files/document-fi Measure B No BB funds were spent, and no mention of BB-bike-ped-funded projects was
http://alamedaca.gov/sites/default/files/document-fi Measure B No BB funds were spent, and no mention of BB-bike-ped-funded projects wa
http://alamedaca.gov/sites/default/files/document-fi Measure B No BB funds were spent, and no mention of BB-bike-ped-funded projects wa
http://alamedaca.gov/public-works/measure-b Measure B made in the websites.
Yes/No
5. Did your agency post signage highlighting Measure B/BB funded activities? Measure B Yes
Measure BB NO
Estimated # of Measure B Signs Posted 3 Estimated # of Measure BB Signs Posted 0
Project(s) associated with signage. If no signage posted, explain below.
Sidewalks Old signs furnished by ACTC only mention Measure B.

Bicycle and Pedestrian Direct Local Distribution Program Reporting Period - Fiscal Year 2014-15

TABLE 1: REVENUE AND EXPENDITURES

Complete the questions below based on the Measure B and BB Audited Financial Statements.


- All values must correspond to your Audited Financial Statements.

- Expenditures must match the total expenditures calculated on Table 2 and 3 for the fiscal year.

MEASURE B

			If expenditures are less than the revenue received during the fiscal year, explain why revenues exceed expenditures. If not applicable, indicate N/A.
Beginning of Year Balance	\$ 61,638		N/A
Revenue	\$ 224,498		
Interest	\$ 133		
		Expenses = Table 2?	
Expenditures	\$ 250,000	TRUE	Additional information on revenues, interest, expenditures,
			restatements, etc. (optional)
End of Year Fund Balance	\$ 36,269		

MEASURE BB



If expenditures are less than the revenue received during the fiscal year, explain why revenues exceed expenditures.

If not applicable, indicate N/A.

Revenues came near the end of the fiscal year, so there was not time to get approval from Council to spend them.

Additional information on revenues, interest, expenditures, restatements, etc. (optional)

Bicycle and Pedestrian Direct Local Distribution Program

Reporting Period - Fiscal Year 2014-15

TABLE 2: DETAILED SUMMARY OF EXPENDITURES AND ACCOMPLISHMENTS

Provide a detailed summary of Measure B and BB Expenditures for the reporting fiscal year.

- Expenditure total must correspond to your Audited Financial Statements.

- Expenditures must match the total expenditures reported on Table 1 and 3 for the fiscal year.

No	Project Category (Drop-down Menu)	Project Phase (Drop-down Menu)	Project Type (Drop-down Menu)	Project Name	Project Description/Benefits	Quantity Completed in FY 14-15	Units for Quantity (Drop-down Menu)	Additional description on units or accomplishments	Measure B DLD Expenditures	Measure BB DLD Expenditures	Governing Board Approved?
1	Pedestrian	Construction	Sidewalks and Ramps		Repairing and replacing various pieces of sidewalk.	21,329	Linear Feet		\$ 250,00	\$-	Yes
								TOTAL	\$ 250,00	\$ -	
								Match to Table 1?	TRUE	TRUE	

Bicycle and Pedestrian Direct Local Distribution Program

Reporting Period - Fiscal Year 2014-15

TABLE 3a: MEASURE B ANNUAL IMPLEMENTATION PLAN AND FUND RESERVES

There are FOUR Sections on this worksheet. Note the Dashboard Summary Box 1-3 are auto populated for reference/evaluation purposes; based on information inputted in Box 4-11.

- 1. Complete the EVEN Boxes first (starting with Box 4) with the fiscal year's expenditures, and then proceed to the ODD Boxes.
- 2. In the EVEN Numbered Boxes, enter the FY 14-15 Actual Expenditures that occurred.
- 3. In the ODD Numbered Boxes, demonstrate the use of total available funds (Box 1, Total Funds Available in PURPLE) to proposed planned and reserve projects/categories.

MEASURE B DASHBOARD SUMMARY - Boxes 1-3 are Auto populated Reference Tables based on reported information from Box 4-11. Do not modify or input information in Boxes 1-3.

			_				
BOX 1							
MB Funds Available for FY 15-16 A	۱Io	ocation		FY 14-1	5 M	B Plann	e
FY 14-15 MB End of Year Fund Balance (From Table 1)	\$	36,269			P	lanned	
FY 14-15 Summary of End of Year Balance				Planned	\$	-	4
FY 14-15 Planned Project Balance ¹	\$	-		FY 13-16 Cap	\$	-	4
FY 13-16 Capital Reserve Window Balance ²	\$	-		FY 14-17 Cap	\$	50,000	4
FY 14-17 Capital Reserve Window Balance ²	\$	2,469		FY 15-18 Cap	\$	200,000	2
FY 15-18 Capital Reserve Window Balance ²	\$	26,049		Operations	\$	-	4
FY 14-15 Operations Reserve Balance ³	\$	-		Undesignated	\$	-	4
FY 14-15 Undesignated Reserve Balance ⁴	\$	-					
FY 14/15 Actual vs. Projected Revenue ⁵	\$	7,750					
Sub-total ⁶	\$	36,268				C	A
Subtract FY 13-16 Capital Reserve Commitment	\$	-				REAL	LC
Subtract FY 14-17 Capital Reserve Commitment	\$	(2,469)			0	Driginal	
Subtract FY 15-18 Capital Reserve Commitment	\$	(26,049)		Window	All	location ¹	
FY 14-15 Uncommitted Rollover Balance	\$	7,750		FY 13-16	\$	-	(

BOX 2a										
FY 14-15 MB Planned vs. Actual Expenditures										
	F	Planned		Actual	U	Inspent	% Unspent			
Planned	\$	-	\$	-	\$	-	-			
FY 13-16 Cap	\$	-	\$	-	\$	-	-			
FY 14-17 Cap	\$	50,000	\$	50,000	\$	-	-			
FY 15-18 Cap	\$	200,000	\$	200,000	\$	-	-			
Operations	\$	-	\$	-	\$	-	-			
Undesignated	\$	-	\$	-	\$	-	-			

Box 2b Notes

					BO	X 2b					
	All funds										
	available by										
	0	Driginal	E	xpended	An	Amount To		Amount		maining	window
			FY 14-15		Allocate ²		Allocated ³				
Window	All	location ¹	F	FY 14-15	Α	llocate ²	All	ocated ³	to	Allocate ⁴	allocated?
Window FY 13-16	Al \$	location ¹	 \$	FY 14-15 -	A \$	llocate ²	All \$	ocated ³	to . \$	Allocate ⁴	allocated? TRUE
	Al \$ \$		I \$ \$	FY 14-15 - 50,000	A \$ \$		All \$ \$	ocated ³ - 2,469	to \$ \$	Allocate ⁴ - -	

1. Original identified is the amount set in prior year's compliance report.

3. Amount re-identified by recipient in the Capital Reserve Box 6 and 7.

Box 1 Notes

1. Auto populated from Box 4's Balance, only shows positive balances.

2. Last Year's identified Capital Reserve commitment subtract FY 14/15 Expenditures.

3. Auto populated from Box 8's Operation Balance.

4. Auto populated from Box 10's Undesignated Balance.

5. Amount is Actual Distributions/interest subtract Last Year's provided revenue projections.

6. Sub-total Balance should match FY 14-15 Ending Balance, noted in the top of Box 1. Box will turn GREEN if true.

FY 15-16 MB Projected Revenue \$

Total FY 15-16 MB Funds Available⁷

7. Funds available (not previously committed in a Capital Fund Reserve) to allocate to FY 15-16 planned and/or reserves categories (ODD Numbered Boxes).

227,416

235,166

SECTION 1: ANNUAL PLANNED PR	ROJECTS (UNRESERVED FUNDS)										
	BOX 4 PLANNED PROJECTS (unreserved funds) FY 14-15 PLANNED VS ACTUAL EXPENDITURES							FY 15-16 PLAN	BOX 5 NED PROJECTS (unre	eserved funds)	
Local No. ID No. Project Name	Planned Expenditures FY 14-15	Actual Expenditures FY 14-15	Unspent Balance		Provide an explanation for positive or negative fund balances.		Index No.	Local Project No. Project Name	Planned Expenditures FY 15-16	Governing Board Approved?	Describe Project Status as of June 30, 2015.
1			\$-	-			1		\$-		
	TOTAL FY 14-15 PLANNED VS ACTUAL EXPENDITURES	\$-	\$-	-	1			TOTAL FY 15-16 PLANNED PROJECTS	\$ -		

			BOX 3								
FY 15-16 Allo											
Category	F	Y 15-16	FY 16-17	FY 17-18	FY 18-19	TOTAL					
Planned Projects	\$	-				\$ -		%	Max. %	Allocation	
FY 16-19 Capital Reserve	\$	51,482	\$ 63,684	\$-	\$-	\$ 115,166	Max. Allocation	Allocated	Allowed	under max.?	
Operations Reserve	\$	100,000				\$ 100,000	\$ 113,708	44%	50%	TRUE	
Undesignated Reserve	\$	20,000				\$ 20,000	\$ 22,742	9%	10%	TRUE	
TOTAL Measure B	\$	171,482	\$ 63,684	\$-	\$-	\$ 235,166	Total amount must equal Box 1. See Box 3a.				

BC	BOX 3a									
MB FY 15-16 Allocation	Ve	rification	All funds available							
BOX 1: Available Funds	\$	235,166	for FY 15-16							
BOX 3: Allocated Funds	\$	235,166	Allocated ?							
Remaining Amount	\$	-	TRUE							
		-								

Remaining amount must reflect ZERO to indicate identification of all available Measure B funds. +/- \$1 differences acceptable.

2. Unspent fund balance originally committed to the reserves that must be reallocated within the respective reserve windows.

4. Remaining amount should be zero to indicate identification of all originally identified Capital Reserve Funds. +/- \$1 differences acceptable.

			BOX 6 CAPITAL FUND RESERVE					BO	
					CAPITAL FU				
		FY 14		FY 15-16 thr	οι				
				Planned	Actual				
	Local			Expenditures Expenditures		Unspent			
No.	ID No.	Project Name	Reserve Window	FY 14-15	FY 14-15	Balance	FY 15-16	FY 16-17	
		FY 13-16 Window		\$-	\$-	\$-			
		Prior Yr's Plan for FY 14-17 Window	\$ 50,000			\$ 2,469			
1	9820215	Sidewalk Repair FY 14-15	FY 14-17 Window		\$ 50,000	\$ -	\$ -	\$ -	
1	9620215	Sidewalk Repair FT 14-15	Prior Yr's Plan for FY 15-18 Window	\$ 200,000			\$ 26,049		
			FY 15-18 Window		\$ 200,000	\$-	\$-	\$-	
			FY 16-19 Window		·		\$-	\$ -	
			Total	\$ 250,000	\$ 250,000	\$-	\$-	\$-	
				Planned	Actual				Γ
	Land			E		11			/11

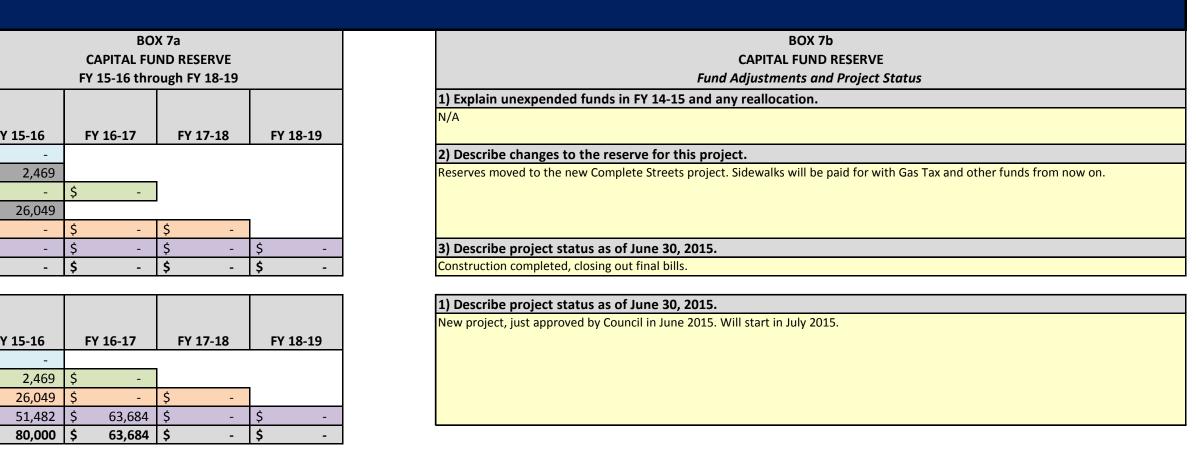
	Local			Expenditures	Expenditures	Unspent
No.	ID No.	Project Name	Reserve Window	FY 14-15	FY 14-15	Balance
		Complete Streets - Bike Ped	FY 13-16 Window		\$-	\$-
n	0161102		FY 14-17 Window		\$-	\$-
2	9161102		FY 15-18 Window		\$-	\$-
			FY 16-19 Window			
			Total	\$-	\$-	\$-

Ŧ		Ŧ	
\$	26,049		
\$	-	\$	-
\$ \$ \$ \$	-	\$	-
\$	-	\$	-
	FY 15-16		FY 16-17
\$	FY 15-16		FY 16-17
\$ <mark>\$</mark>	FY 15-16 - 2,469	\$	FY 16-17
\$ \$ \$	-	\$ \$	FY 16-17 - -

TOTAL FY 14-15 CAPITAL RESERVE	Planned		Actual	Unspent	Unspent %
PLANNED VS. ACTUAL	\$ 250,000		\$ 250,000	\$ -	-

Summary of Capital Fund Reserve - Funds Used and Identified from FY 14-15 through FY 18-19												
Window	FY 14-15		FY 1	L 5-16	F	Y 16-17		FY	FY 17-18	FY 17-18 FY 1	FY 17-18 FY 18-19	FY 17-18 FY 18-19
FY 13-16	\$-	1	\$	-								\$
FY 14-17	\$ 50,000	1	\$	2,469	\$	-						\$
FY 15-18	\$ 200,000	1	\$	26,049	\$	-		\$	\$-	\$ -	\$ -	\$ - \$
FY 16-19		:	\$	51,482	\$	63,684		\$	\$-	\$ - \$	\$ - \$ -	\$ - \$ - \$
Total	\$ 250,000		\$	80,000	\$	63,684		\$	\$-	\$ - \$	\$ - \$ -	\$ - \$ - \$

\$



SECTION 3:OPERATIONS FUND RESERVE

The Operation Fund Reserve may be established to address operational fluctuations. Maximum 50% of annual revenue.

Directions

For previously identified Operations Fund Reserve, funds should be use only after balances in the Planned Projects (Box 4) have been exhausted. Thereafter, if the agency needs to use this reserve, then withdraw expenses in Box 8 and report use in Box 4.

To establish a new annual undesignated reserve, complete Box 9.

SECTION 4: UNDESIGNATED FUND RESERVE

The Undesignated Fund Reserve may be established to address undefined transportation needs. Maximum 10% of annual revenue.

Directions

For previously identified Undesignated Fund Reserves, funds should be use only after balances in the Planned Projects (Box 4) have been exhausted. Thereafter, if the agency needs to use this reserve, then withdraw expenses in Box 8 and report use in Box 4.

To establish a new annual undesignated reserve, complete Box 11.

			BC	DX 8					
		FY 14	FY 14-15 OPERATIONS FUND RESERVE						
		PLA	PLANNED VS ACTUAL EXPENDITURES						
Planned	Actual								
Operations	Expenditures	Unspent	Unspent	Describe reason for fund bala					
FY 14-15	FY 14-15	Balance	Percent	and used for Box 4 activities.					
\$-	\$-	\$-	-	N/A					

				BOX 10						
				U	INDESIGNATE	D FUND RESERVE				
				FY 14-15 PLANNED VS ACTUAL EXPENDITURES						
Planned		Actual								
Undesignated		Expenditures	Un	spent	Unspent	Describe reason for fund balance a				
FY 14-	15	FY 14-15	Ва	lance	Percent	and used for Box 4 activities.				
\$	-	\$-	\$	-	-	N/A				



		BOX 11 FY 15-16 UNDESIGNATED FUND RESERVE						
e & any funds reallocated		FY 15-16 Undesignated Fund Reserve	\$ 20,000					
	•							

Bicycle and Pedestrian Direct Local Distribution Program

Reporting Period - Fiscal Year 2014-15

TABLE 3b: MEASURE BB ANNUAL IMPLEMENTATION PLAN AND FUND RESERVES

There are FOUR Sections on this worksheet. Note the Dashboard Summary Box 1-2 are auto populated for reference/evaluation purposes; based on information inputted in Box 3-6. 1. Starting with Box 4, demonstrate the use of total available funds (Box 1, Total Funds Available in PURPLE) to proposed planned and reserve projects/categories.

MEASURE BB DASHBOARD SUMMARY - Boxes 1-3 are Auto populated Reference Tables based on reported information from Box 4-11. Do not modify or input information in Boxes 1-3.

BOX 1									
MBB Funds Available for FY 15-16 Allocation									
FY 14-15 MBB End of Year Fund Balance ¹	\$	36,497							
FY 15-16 MBB Projected Revenue ²	\$	185,699							
Total FY 15-16 MBB Funds Available ³	\$	222,196							

Box 1 Notes

1. Auto populated from Table 1 End of Year Fund Balance

2. Projected FY 15-16 Measure BB Revenue as of 5/21/15.

3. Funds available to allocate to FY 15-16 planned and/or reserves categories.

		BOX 2								
FY 15-16 Allocation Summary of Available MBB Funds										
Category	FY 15-16	FY 16-17	FY 17-18	FY 18-19		TOTAL				
Planned Projects	\$	-			\$	-		%	Max. %	Allocation
FY 16-19 Capital Reserve	\$ 22,196	5 \$ 100,000	\$-	\$-	\$	122,196	Max. Allocation	Allocated	Allowed	under max.?
Operations Reserve	\$ 90,000)			\$	90,000	\$ 92,850	48%	50%	TRUE
Undesignated Reserve	\$ 10,000)			\$	10,000	\$ 18,570	5%	10%	TRUE
TOTAL Measure BB	\$ 122,196	\$ 100,000	\$-	\$-	\$	222,196	Total amount must equal Box 1. See Box 3a.			

SECTION 1: ANNUAL PLANNED PROJECTS (UNRESERVED FUNDS)

BOX 3 FY 15-16 PLANNED PROJECTS (unreserved funds)										
Index No.	Local Project No.	Project Name	Planned Expenditures FY 15-16	Governing Board Approved?	Describe Project Status as of June 30, 2015.					
1			\$ -							
	TOTAL FY 1 PLANNED PRO		\$-							

SECTION 2: CAPITAL FUND RESERVE

	FY 15-16 through FY 18-19								
No.	ID No.	Project Name	Reserve Window	FY 15-16	FY 16-17	FY 17-18	FY 18-19		New project
1	9161102	Complete Streets - Bike Ped	FY 16-19 Window	\$ 22,196	\$ 100,000	\$-	\$-		

	Summa	Summary of Capital Fund Reserve - FY 14-15 through FY 18-19									
	FY 15-16	FY 16-17	FY 17-18	FY 18-19	Total						
FY 16-19 Window	\$ 22,196	\$ 100,000	\$-	\$-	\$ 122,196						

SECTION 3:OPERATIONS FUND RESERVE The Operation Fund Reserve may be established to address operational fluctuations. Maximum 50% of annual revenue. BOX 5 FY 15-16 OPERATIONS FUND RESERVE To establish a new annual undesignated reserve, complete Box 9. Ś FY 15-16 Operations Fund Reserve

SECTION 4: UNDESIGNATED FUND RESERVE

The Undesignated Fund Reserve may be established to address undefined transportation needs. Maximum 10% of annual revenue.

Directions

Directions

To establish a new annual undesignated reserve, complete Box 11.

		Ŷ
	BOX 6	
FY 15-16 U	JNDESIGNATED FUND RESER	VE

\$

FY 15-16 Undesignated Fund Reserve

BO	X 2a	9		
MBB FY 15-16 Allocation	MBB FY 15-16 Allocation Verification			Remaining amount must reflect ZERO to indicate identification of all
BOX 1: Available Funds	\$	222,196	for FY 15-16	available Measure BB funds. +/- \$1 differences acceptable.
BOX 2: Allocated Funds	\$	222,196	Allocated ?	
Remaining Amount	\$	-	TRUE	

BOX 4a	
CAPITAL FUND RESERVE	
Project Status	

roject status as of June 30, 2015.

ist approved by Council in June 2015. Will start work in July 2015.

90,000 10,000

AUTOPOPULATED TRACKING SUMMARY

Bicycle/Pedestrian Program

1. Capital Fund Reserves

This summary is automatically populated from Table 3 to capture the status of the Capital Fund Reserve Windows, expenditures, and balances.

M	EASURE B Ca	pita	al Fund Reserve S	umn	nary															
≥		Ori	iginal Reserve		FY 12/13		FY 13/14	FY 14/15	FY 15/16	FY 16/17		Y 18/19		FY 19/20	Origi	Original Amount		Expended	Remaining	
b		Со	mmitment		FT 12/13		FT 13/14	FT 14/13	FT 13/10	FT 10/17	Г	1 10/19		1 15/20	Ongi			To Date		Balance
Š	FY 13-16	\$	475,491	\$	(440,443)) \$	(35,048)	\$ -	\$ -		-		-		\$	475,491	\$	(475,491)	\$	-
Z S	FY 14-17	\$	217,421			\$	(164,952)	\$ (50,000)	\$ 2,469	\$ -					\$	217,421	\$	(214,952)	\$	2,469
esel	FY 15-18	\$	226,049					\$ (200,000)	\$ 26,049	\$ -	\$	-			\$	226,049	\$	(200,000)	\$	26,049
Å	FY 16-19	\$	115,166						\$ 51,482	\$ 63,684	\$	-	\$	-	\$	115,166	\$	-	\$	115,166

Μ	EASURE BB C	Capital	Fund Reserve	Summary										
SPLVP		-	nal Reserve nitment	FY 12/13	FY 13/14	FY 14/15	FY 15/16	FY 16/17	FY 18/19	FY 19/20	Original Amount	Expended To Date	Remainir Balance	Ŭ
Ba	FY 16-19	\$	122,196			-	\$ 22,196	\$ 100,000	\$-	\$-	\$ 122,196	\$ -	\$ 122,	,196

2. Overall Implementation Plan

Provides a summary of Measure B and BB allocations - comprised of End-of Year Fund balances + Projected Annual Revenue.

То	Total Measure B Implementation Plan Summary									
Category		FY 15-16		FY 16-17	FY 17-18	FY 18-19		TOTAL		
Planned Projects	\$	-					\$	-		
FY 13-16 Capital Reserve	\$	-					\$	-		
FY 14-17 Capital Reserve	\$	2,469	\$	-			\$	2,469		
FY 15-18 Capital Reserve	\$	26,049	\$	-	\$-		\$	26,049		
FY 16-19 Capital Reserve	\$	51,482	\$	63,684	\$-	\$-	\$	115,166		
Operations Reserve	\$	100,000					\$	100,000		
Undesignated Reserve	\$	20,000					\$	20,000		
TOTAL Measure B	\$	200,000	\$	63,684	\$-	\$-	\$	263,684		

Tot	al	Measure B	BI	Implementa	tic	on Plan Sum	m	ary	
Category		FY 15-16		FY 16-17		FY 17-18		FY 18-19	TOTAL
Planned Projects	\$	-							\$ -
FY 16-19 Capital Reserve	\$	22,196	\$	100,000	\$	-	\$	-	\$ 122,196
Operations Reserve	\$	90,000							\$ 90,000
Undesignated Reserve	\$	10,000							\$ 10,000
TOTAL Measure BB	\$	122,196	\$	100,000	\$	-	\$	-	\$ 222,196

Local Streets and Roads Direct Local Distribution Program Reporting Period - Fiscal Year 2014-15

	Reporting Period	- Fiscal Year 2014-15		
	GENERAL COMP	IANCE REPORTING		
Complete the questions below to confirm/docum	ment completion of th	e Master Programs Funding Agreeme	ents Reporting Requ	irements.
. What is your agency's Pavement Condition Inde	ex?		PCI =	67
Use 2013 Data from MTC's Street Fight Report ->		tc.ca.gov/news/street_fight/pci.htm		
If your PCI falls below a score of 60 (fair condition Indicate N/A, if not applicable.	on), specify what acti	ons are being implemented to increa	ase the PCI.	
N/A				
ublicity Requirements				
ublicity Requirements Complete the questions below. Attach a copy of	the article, example p	hotos of posted signage, and website	e printouts.	
	the article, example p	hotos of posted signage, and website	e printouts.	Yes/No
			e printouts. Measure B	Yes/No Yes
Complete the questions below. Attach a copy of				
Complete the questions below. Attach a copy of Did your agency publish an article highlighting I	Measure B/BB funded	activities?	Measure B Measure BB	Yes
Complete the questions below. Attach a copy of Did your agency publish an article highlighting I List Publication(s) and Date of Publication	Measure B/BB funded	activities? If no article was published, expla	Measure B Measure BB iin below.	Yes No
Complete the questions below. Attach a copy of Did your agency publish an article highlighting I	Measure B/BB funded	activities? If no article was published, expla No BB funds were spent in FY 14-15,	Measure B Measure BB iin below.	Yes No
Complete the questions below. Attach a copy of Did your agency publish an article highlighting I List Publication(s) and Date of Publication	Measure B/BB funded	activities? If no article was published, expla	Measure B Measure BB iin below.	Yes No
Complete the questions below. Attach a copy of Did your agency publish an article highlighting I List Publication(s) and Date of Publication	Measure B/BB funded	activities? If no article was published, expla No BB funds were spent in FY 14-15,	Measure B Measure BB iin below.	Yes No
Complete the questions below. Attach a copy of Did your agency publish an article highlighting I List Publication(s) and Date of Publication Alameda CTC Reports E-News, August 2015	Measure B/BB funded Measure B or BB? Measure B	activities? If no article was published, expla No BB funds were spent in FY 14-15, LSR.	Measure B Measure BB iin below. and no articles were	Yes No Published about BB Yes/No
Complete the questions below. Attach a copy of Did your agency publish an article highlighting I List Publication(s) and Date of Publication	Measure B/BB funded Measure B or BB? Measure B	activities? If no article was published, expla No BB funds were spent in FY 14-15, LSR.	Measure B Measure BB and no articles were Measure B	Yes No Published about BB Yes/No Yes
Complete the questions below. Attach a copy of Did your agency publish an article highlighting I List Publication(s) and Date of Publication Alameda CTC Reports E-News, August 2015	Measure B/BB funded Measure B or BB? Measure B	activities? If no article was published, expla No BB funds were spent in FY 14-15, LSR.	Measure B Measure BB iin below. and no articles were	Yes No published about BB- Yes/No
Complete the questions below. Attach a copy of Did your agency publish an article highlighting I List Publication(s) and Date of Publication Alameda CTC Reports E-News, August 2015	Measure B/BB funded Measure B or BB? Measure B	activities? If no article was published, expla No BB funds were spent in FY 14-15, LSR.	Measure B Measure BB and no articles were Measure B Measure BB	Yes No Published about BB- Yes/No Yes Yes

		Doth			
	http://alamedaca.gov/public-works/central-avenue-comp	Measure B			
	http://alamedaca.gov/public-works/pedestrian-push-	Measure B			
					Yes/No
4.	Did your agency post signage highlighting Measure B	BB funded activit	tie	es? Measure B	Yes
				Measure BB	No
	Estimated # of Measure B Signs Posted	5		Estimated # of Measure BB Signs Posted	0
	Project(s) associated with signage.			If no signage posted, explain below.	
	Resurfacing (see also sidewalk photos, shown under BikeF	Ped but receiving		Old signs from ACTC mention only Measure B. New signs	are generic and do
	funds from both BikePed and LSR Measure B)			not include mention of any fund.	

TABLE 1: REVENUE AND EXPENDITURES

Complete the questions below based on the Measure B and BB Audited Financial Statements.


- All values must correspond to your Audited Financial Statements.

- Expenditures must match the total expenditures calculated on Table 2 and 3 for the fiscal year.

MEASURE B

			If expenditures are less than the revenue received during the fiscal year,
			explain why revenues exceed expenditures.
			If not applicable, indicate N/A.
Beginning of Year Balance	\$ 2,543,158		City forces were able to spend 83% of revenues despite being short
			staffed. The City has since hired several new employees and engaged
Revenue	\$ 1,691,252		consultants, and hopes to spend down the Capital Reserves in FY 15-16.
Interest	\$ 10,210		
		Expenses = Table 2?	
Expenditures	\$ 1,402,727	TRUE	Additional information on revenues, interest, expenditures,
	\$ -		restatements, etc. (optional)
End of Year Fund Balance	\$ 2,841,893		

MEASURE BB



If expenditures are less than the revenue received during the fiscal year, explain why revenues exceed expenditures.

If not applicable, indicate N/A.

Revenues came near the end of the fiscal year, so there was not time to get approval from Council to spend them.

Additional information on revenues, interest, expenditures, restatements, etc. (optional)

Provide a detailed summary of Measure B and BB Expenditures for the reporting fiscal year.

Expenditure total must correspond to your Audited Financial Statements.
 Expenditures must match the total expenditures reported on Table 1 and 3 for the fiscal year.

- Ex	penditures n	nust match the total e	expenditures reported o	n Table 1 and 3 for the fiscal year.							
	Project Category (Drop-down	Project Phase	Project Type			Quantity Completed in	Units for Quantity (Drop-down	Additional description on units or		Measure BB	Governing Board
No.	Menu)	(Drop-down Menu)	(Drop-down Menu)	Project Name	Project Description/Benefits	FY 14-15	Menu)	accomplishments	•	DLD Expenditures	Approved?
1	Streets/Rds	Construction	Street Resurfacing/Maintenan ce	9820133 Street Resurfacing FY 13/14 (Phase 33)	Resurfacing various streets, upgrading ADA ramps, replacing striping, crack sealing.	5.9	Lane Miles	Total equivalent to 613,757 SF resurfaced. Additional funding from other sources.	\$ 471,817.00	Ş -	Yes
2	Streets/Rds	PS&E	Street Resurfacing/Maintenan ce	9820134 Street Resurfacing FY 14/15 (Phase 34)	Resurfacing various streets, upgrading ADA ramps, replacing	1	Other (describe in	Bid Package	\$ 54,318.04	\$ -	Yes
3	Ped only	Construction		9820215 Sidewalk Repair FY 14/15	striping, crack sealing. Repairing and replacing various pieces of sidewalk to improve ped	21,329	Column J) Linear Feet	Additional funding from other sources.	\$ 421,213.55	\$ -	Yes
4	Streets/Rds	PS&E	Street Resurfacing/Maintenan	9044901 Traffic Striping/Sign Maintenance CIP	access. Started design of striping contract, but on hold awaiting sewer master				\$ 12,010.41	\$ -	Yes
5	Bike/Ped	Environmental	ce Bikeways and Multiuse Paths	91158 Neptune Park Path	plan completion. Bike/Ped connector between entrance/exit of the two tubes serving Alameda, which are a block apart. Connector passes thru			Started design, then turned over to Rec and Parks Department to complete design. Currently on hold.	\$ 9,766.27	\$ -	Yes
6	Ped only	Construction	Pedestrian Crossing Improvements	91225 Audible Ped Signals	Neptune Park. Audible ped signals at existing signalized intersections.			Construction was on hold awaiting permits, now completing in FY 15-	\$ 12,964.88	\$ -	Yes
7	Streets/Rds	Construction	Street Resurfacing/Maintenan ce	91347 Otis/Pacific Resurfacing	Resurfacing and Complete Streets upgrades to extend life and improve access.	1	Other (describe in Column J)	PS&E pkg completed, E-76 for construction acquired, waiting for sewer replacement before constructing. Additional funding from other source.	\$ 23,656.45	\$ -	Yes
8	Streets/Rds	Scoping, Feasibility, Planning	Streetscape / Complete Streets	91409 Central Avenue Study	Public outreach and early design for the west end of Central Ave.	1	Other (describe in Column J)	Outreach	\$ 25,799.60	\$ -	Yes
9	Streets/Rds	Operations	Operations	5430381 Traffic Ops - TTT & TC	Staff support to Transportation Commission.				\$ 33,030.80	\$ -	Yes
10	Streets/Rds	Maintenance	Street Resurfacing/Maintenan	5430449 Traffic Striping and Sign Maint On Call	On call requests for red curb and other striping requests.	17,000	Linear Feet	Plus 800 SF pavement markings	\$ 61,288.00	\$ -	Yes
11	Streets/Rds	Operations	Operations	5430469 Congestion Mgmt Program	Analysis of transportation systems and land use to reduce air emissions, improve traffic, promote bike/ped.				\$ 37,172.55	\$ -	Yes
12	Streets/Rds	Maintenance	Operations	5430653 Bus Shelter Maintenance	On-call maintenance and repair of bus shelters, to increase accessibility and usability.				\$ 25,367.44	\$ -	Yes
13	Streets/Rds	Scoping, Feasibility, Planning	Pedestrian Crossing Improvements	5430658 Safe Routes/Transit Eval/Improvements	Evaluate ped xings and bus stops for enhanced use and safety.				\$ 24,827.43	\$ -	Yes
14	Streets/Rds	Operations	Staffing	5430820 Transit Support	Studies, counts, analysis and master planning to improve transit use. Coordination with AC Transit and BART.				\$ 12,096.32	\$ -	Yes
15	Streets/Rds	Operations	Staffing	5430821 Bicycle Program	Studies, counts, analysis and master planning to improve bicycle use. Revision of master plan underway.				\$ 41,203.67	\$ -	Yes
16	Streets/Rds	Operations	Operations	5430854 Traffic Operations	Traffic studies and responses to public inquiry to improve traffic operations.				\$ 82,294.26	\$ -	Yes
17	Streets/Rds	Scoping, Feasibility, Planning	Staffing	5430921 Measure B Admin	General planning for best use of limited Measure B funds, and leveraging of other funds.				\$ 8,600.89	\$ -	Yes
		Scoping, Feasibility, Planning	Bike Parking	5430923 Bike and Ped Facility Upgrades	Installation of bike racks and encouraging use of bikes.	74	Bike Parking Spaces	Additional funding from other sources.	\$ 1,950.87		Yes
19	Streets/Rds	Operations	Operations	9450924 Annual Traffic Monitor Analysis	Computer modeling to plan for growth and changing demographics.				\$ 1,747.75	\$-	Yes
		Scoping, Feasibility, Planning	Staffing	5430925 Regional Transportation Coordination	Coordination with regional transportation agencies.				\$ 5,773.83		Yes
		Scoping, Feasibility, Planning	Staffing	5431007 CIP Budget Prep/Presentation	Apportionment of cost to develop biennial CIP plan and budget.			Additional funding from other sources.	\$ 7,000.00		Yes
	Streets/Rds	Operations Maintenance	Education and Promotion Street	5431223 Estuary Shuttle Marketing 5439995 Pothole Patching	Promotion of free bus shuttle to increase ridership. Proactive patching of potholes until		Square Feet		\$ 766.00 \$ 28,061.00		Yes
23	Su eets/KUS	maintendite	Resurfacing/Maintenan		streets can be resurfaced.	10,608	Square reet				105
								TOTAL Match to Table 1?	\$ 1,402,727.01 TRUE	\$- TRUE	

Local Streets and Roads Direct Local Distribution Program Reporting Period - Fiscal Year 2014-15

TABLE 2: DETAILED SUMMARY OF EXPENDITURES AND ACCOMPLISHMENTS

Match to Table 1?

TRUE TRUE

Meets minimum 15% threshold?

TRUE

Percent of Measure BB LSR funds expenditures on bike/pedestrian improvements:

How much of Measure BB LSR funds were expended on bike/pedestrian improvements?

A minimum of 15% of Measure BB LSR funds are required to be expended on bike/pedestrian Improvements.

If your agency did not meet the 15% minimum expenditure requirement, explain why in the box below No BB funds spent in FY 14-15.

Local Streets and Roads Direct Local Distribution Program

Reporting Period - Fiscal Year 2014-15

TABLE 3a: MEASURE B ANNUAL IMPLEMENTATION PLAN AND FUND RESERVES

- There are FOUR Sections on this worksheet. Note the Dashboard Summary Box 1-3 are auto populated for reference/evaluation purposes; based on information inputted in Box 4-11. 1. Complete the EVEN Boxes first (starting with Box 4) with the fiscal year's expenditures, and then proceed to the ODD Boxes.
- 2. In the EVEN Numbered Boxes, enter the FY 14-15 Actual Expenditures that occurred.
- 3. In the ODD Numbered Boxes, demonstrate the use of total available funds (Box 1, Total Funds Available in PURPLE) to proposed planned and reserve projects/categories.

MEASURE B DASHBOARD SUMMARY - Boxes 1-3 are Auto populated Reference Tables based on reported information from Box 4-11. Do not modify or input information in Boxes 1-3.

BOX 1		
MB Funds Available for FY 15-16 A	llo	cation
FY 14-15 MB End of Year Fund Balance (From Table 1)	\$	2,841,893
FY 14-15 Summary of End of Year Balance		
FY 14-15 Planned Project Balance ¹	\$	-
FY 13-16 Capital Reserve Window Balance ²	\$	543,520
FY 14-17 Capital Reserve Window Balance ²	\$	334,078
FY 15-18 Capital Reserve Window Balance ²	\$	1,256,909
FY 14-15 Operations Reserve Balance ³	\$	481,874
FY 14-15 Undesignated Reserve Balance ⁴	\$	163,994
FY 14/15 Actual vs. Projected Revenue ⁵	\$	61,518
Sub-total ⁶	\$	2,841,893
Subtract FY 13-16 Capital Reserve Commitment	\$	(543,520)
Subtract FY 14-17 Capital Reserve Commitment	\$	(334,078)
Subtract FY 15-18 Capital Reserve Commitment	\$	(1,256,909)
FY 14-15 Uncommitted Rollover Balance	\$	707,386
FY 15-16 MB Projected Revenue	\$	1,744,821
Total FY 15-16 MB Funds Available ⁷	\$	2,452,207

	BOX 2a											
FY 14-15 MB Planned vs. Actual Expenditures												
Planned Actual Unspent % Unspent												
Planned	\$	-	\$	-	\$	-	-					
FY 13-16 Cap	\$	858,447	\$	524,622	\$	333,825	39%					
FY 14-17 Cap	\$	818,936	\$	516,822	\$	302,114	37%					
FY 15-18 Cap	\$	134,469	\$	53,651	\$	80,818	60%					
Operations	\$	789,506	\$	307,632	\$	481,874	61%					
Undesignated	\$	163,994	\$	-	\$	163,994	100%					

Box 2b Notes

- Ş

	BOX 2b											
CAPITAL RESERVE TRACKING												
	REALLOCATION VERIFICATION TOOL											
	Original Expended Amount To Amount Remaining											
Window	Allocation ¹	FY 14-15	Allocate ²	Allocated ³	to Allocate ⁴	allocated?						
FY 13-16	\$ 1,068,142	\$ 524,622	\$ 543,520	\$ 543,520	\$ (0)	TRUE						
FY 14-17	\$ 850,900	\$ 516,822	\$ 334,078	\$ 334,078	\$-	TRUE						
FY 15-18	\$ 1,310,560	\$ 53,651	\$ 1,256,909	\$ 1,256,909		TRUE						

1. Original identified is the amount set in prior year's compliance report.

3. Amount re-identified by recipient in the Capital Reserve Box 6 and 7.

- 7

Box 1 Notes

1. Auto populated from Box 4's Balance, only shows positive balances.

2. Last Year's identified Capital Reserve commitment subtract FY 14/15 Expenditures.

3. Auto populated from Box 8's Operation Balance.

4. Auto populated from Box 10's Undesignated Balance.

5. Amount is Actual Distributions/interest subtract Last Year's provided revenue projections.

6. Sub-total Balance should match FY 14-15 Ending Balance, noted in the top of Box 1. Box will turn GREEN if true.

7. Funds available (not previously committed in a Capital Fund Reserve) to allocate to FY 15-16 planned and/or reserves categories (ODD Numbered Boxes).

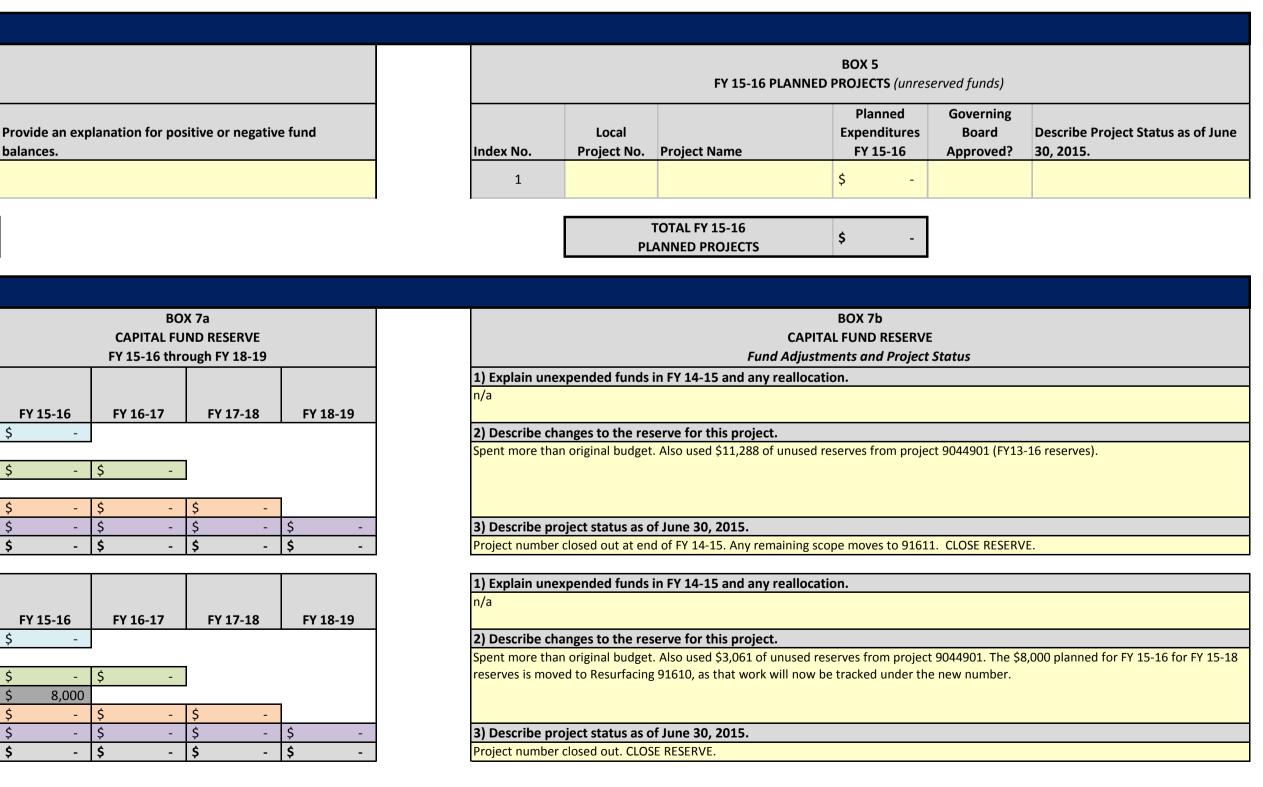
SECTION 1: ANNUAL PLANNED PROJECTS (UNRESERVED FUNDS)

				BOX 4	L .			
			PLAN	NED PROJECTS (ι	inreserved funds	;)		
			FY 14-15	PLANNED VS AC	FUAL EXPENDIT	URES		
				Planned	Actual			
	Local			Expenditures	Expenditures	Unspent	Unspent	Provide an explanation for p
No.	ID No.	Project Name		FY 14-15	FY 14-15	Balance	Percent	balances.
1						\$-	-	
					N			
			TOTAL FY 14-15	¢ _	¢.	¢.	_	

PLANNED VS ACTUAL EXPENDITURES

SEC	SECTION 2: CAPITAL FUND RESERVE										
BOX 6											
CAPITAL FUND RESERVE											
		FY 14-	15 PLANNED VS ACTUAL EXPENDITURES								
	Planned Actual										
	Local	Expenditures Unspent									
No.	ID No.	Project Name	Reserve Window	FY 14-15	FY 14-15		Balance				
			FY 13-16 Window		\$ 11,288	3\$	(11,288)				
			Prior Yr's Plan for FY 14-17 Window	\$ 9,288							
1	5430449	On-call Traffic Striping / Sign	Actual / Confirm FY 14-17 Window		\$ 9,28	8 \$	-				
Ŧ	5450449	Maintenance	Prior Yr's Plan for FY 15-18 Window	\$ 40,712							
			Actual / Confirm FY 15-18 Window		\$ 40,712	2 \$	-				
			FY 16-19 Window								
			Total	\$ 50,000	\$ 61,28	o ć	(11,288)				

				Pla	anned		Actual		
	Local			Expenditures		Exp	penditures		Unspent
No.	ID No.	Project Name	Reserve Window	FY	14-15	F	Y 14-15	Balance	
			FY 13-16 Window			\$	3,061	\$	(3,061)
			Prior Yr's Plan for FY 14-17 Window	\$	12,061				
2	5439995	Pothole Patching	Actual / Confirm FY 14-17 Window			\$	12,061	\$	-
2	54555555	Foundle Fatching	Prior Yr's Plan for FY 15-18 Window	\$	12,939				
			Actual / Confirm FY 15-18 Window			\$	12,939	\$	-
			FY 16-19 Window						
			Total	\$	25,000	\$	28,061	\$	(3,061)



F	Y 15-16	FY 16-17
\$	-	
\$	-	\$
\$	8,000	
\$	-	\$
\$ \$ \$ \$ \$	-	\$
\$	-	\$

		BOX 3										
FY 15-16 Al	location Su	ummary of	Available	MB Funds	S							
Category	FY 15-16	FY 16-17	FY 17-18	FY 18-19		TOTAL						
Planned Projects	\$-				\$	-		%	Max. %	Allocation		
FY 16-19 Capital Reserve	\$-	\$ 1,405,314	\$-	\$-	\$	1,405,314	Max. Allocation	Allocated	Allowed	under max.?		
Operations Reserve	\$ 872,411				\$	872,411	\$ 872,411	50%	50%	TRUE		
Undesignated Reserve	\$ 174,482				\$	174,482	\$ 174,482	10%	10%	TRUE		
TOTAL Measure B	\$ 1,046,893	\$ 1,405,314	\$-	\$-	\$	2,452,207	452,207 Total amount must equal Box 1. See Box 3a.					



BC)X	3 a						
MB FY 15-16 Allocation	Ve	rification						
BOX 1: Available Funds	\$	2,452,207	All funds available fo FY 15-16 Allocated ?					
BOX 3: Allocated Funds	\$	2,452,207						
Remaining Amount	\$	0	TRUE					
Remaining amount must reflect ZERO to indicate identification of all available								

Measure B funds. +/- \$1 differences acceptable.

2. Unspent fund balance originally committed to the reserves that must be reallocated within the respective reserve windows.

4. Remaining amount should be zero to indicate identification of all originally identified Capital Reserve Funds. +/- \$1 differences acceptable.

					Planned		Actual		
	Local			Exp	penditures	Ex	penditures	ι	Jnspent
No.	ID No.	Project Name	Reserve Window	-	FY 14-15		FY 14-15	l	Balance
			Prior Yr's Plan for FY 13-16 Window	\$	48,119				
			Actual / Confirm Plan for FY 13-16			\$	12,010	\$	36,109
			Prior Yr's Plan for FY 14-17 Window	\$	75,000				
2	9044901	Traffic Striping and Sign Maintenance	Actual / Confirm FY 14-17 Window			\$	-	\$	75,000
5	9044901		Prior Yr's Plan for FY 15-18 Window	\$	16,881				
			Actual / Confirm FY 15-18 Window			\$	-	\$	16,881
			FY 16-19 Window						
			Total	\$	140,000	\$	12,010	\$	127,990

				Pl	anned	Actual			
	Local			Expe	enditures	Expenditures	L L	Unspent	
No.	ID No.	Project Name	Reserve Window	FY 14-15		FY 14-15		Balance	
			Prior Yr's Plan for FY 13-16 Window	\$	83,257				
	01225 and		Actual / Confirm Plan for FY 13-16			\$ 12,965	\$	70,292	
4	91225 and 90806	Audible Pedestrian Signals	FY 14-17 Window			\$-	\$	-	
	90800		FY 15-18 Window			\$-	\$	-	
			FY 16-19 Window						
						A 10.007	+		

Total \$ 83,257 \$ 12,965 \$ 70,292

					lanned	Actual		
	Local			Expenditures		Expenditures	U	Inspent
No.	ID No.	Project Name	Reserve Window	FY 14-15		FY 14-15	B	Balance
			Prior Yr's Plan for FY 13-16 Window	\$	66,063			
			Actual / Confirm Plan for FY 13-16			\$ -	\$	66,063
5	91135	Ballena Bridge Preventative	FY 14-17 Window			\$-	\$	-
5	91155	Maintenance	Prior Yr's Plan for FY 15-18 Window	\$	63,937			
			Actual / Confirm FY 15-18 Window			\$-	\$	63,937
			FY 16-19 Window					
			Total	\$	130,000	\$-	\$	130,000

				Planned	Actual	
	Local			Expenditures	Expenditures	Unspent
No.	ID No.	Project Name	Reserve Window	FY 14-15	FY 14-15	Balance
			FY 13-16 Window		\$-	\$-
			Prior Yr's Plan for FY 14-17 Window	\$ 5,959		
6	91163	LED Pedestrian Warning Lights	Actual / Confirm FY 14-17 Window		\$-	\$ 5,959
			FY 15-18 Window		\$-	\$-
			FY 16-19 Window			
			Total	\$ 5,959	\$ -	\$ 5,959

				F	Planned	Actual		
	Local			Ехр	enditures	Expenditures		Unspent
No.	ID No.	Project Name	Reserve Window	F	Y 14-15	FY 14-15		Balance
			Prior Yr's Plan for FY 13-16 Window	\$	154,008			
			Actual / Confirm Plan for FY 13-16			\$ 9,766	\$	144,242
7	91158	Neptune Park Path	FY 14-17 Window			\$-	\$	-
			FY 15-18 Window			\$-	\$	-
			FY 16-19 Window					
			Total	\$	154,008	\$ 9,766	\$	144,242

				Planned	Actual	
	Local			Expenditures	Expenditures	Unspent
No.	ID No.	Project Name	Reserve Window	FY 14-15	FY 14-15	Balance
			Prior Yr's Plan for FY 13-16 Window	\$ 100,000		
			Actual / Confirm Plan for FY 13-16		\$-	\$ 100,000
8	91162	BFI Path Improvements	FY 14-17 Window		\$-	\$-
			FY 15-18 Window		\$ -	\$-
			FY 16-19 Window			
			Total	\$ 100,000	\$-	\$ 100,000

	Local			Planned Expenditures	Actual Expenditures	Unspent
No.	ID No.	Project Name	Reserve Window	FY 14-15	FY 14-15	Balance
			Prior Yr's Plan for FY 13-16 Window	\$ 50,000		
			Actual / Confirm Plan for FY 13-16		\$-	\$ 50,000
9	91243	Brick Wall Reinforcement Study	FY 14-17 Window		\$ -	\$-
			FY 15-18 Window		\$ -	\$-
			FY 16-19 Window			
			Total	\$ 50,000	\$ -	\$ 50,000

No.	Local ID No.	Project Name	Reserve Window	Planned Expenditures FY 14-15	Actual Expenditures FY 14-15	Unspent Balance
			Prior Yr's Plan for FY 13-16 Window	\$ 7,000		
			Actual / Confirm Plan for FY 13-16		\$-	\$ 7,000
10	91246	Grand / Clement RR Removal	FY 14-17 Window		\$-	\$-
			FY 15-18 Window		\$-	\$-
			FY 16-19 Window			
			Total	\$ 7,000	\$-	\$ 7,000

FY 1	5-16	FY 16-17
		1
\$	-	\$
\$	-	\$
\$ \$ \$	-	\$ \$ \$
\$	-	\$

F	Y 15-16	FY 16-17
\$	26,743	
\$ \$	-	
		\$ \$
\$	-	
\$ \$ \$	-	\$
\$	-	\$

	FY 15-16		FY 16-17
\$ \$	-		
\$	-	\$	
\$	-	\$	63,9
\$ \$ \$	-	\$	
\$	-	\$	63,9

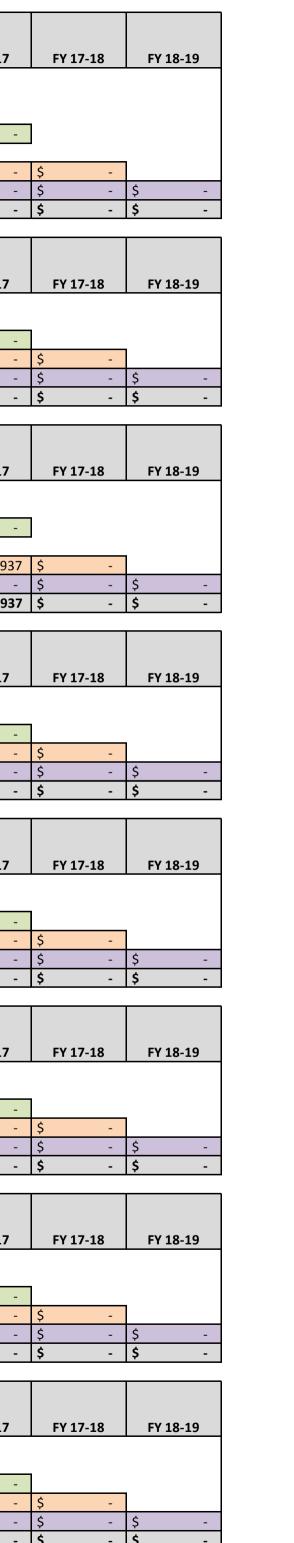
FY 15	-16	FY 16-17
\$	-	
\$	-	\$
\$ \$	-	\$
\$	-	\$
\$	-	\$

FY 15-1	.6	FY 16-17
\$	-	
\$ \$ \$ \$ \$	-	\$
\$	I	\$
\$	-	\$ \$
\$	-	\$

FY 15-16	FY 16-17
\$ 52,546	
\$ -	\$
\$ -	\$
\$ -	\$
\$ 52,546	\$

F	Y 15-16	FY 16-17
\$	-	1
\$ \$ \$ \$ \$	-	\$
\$	-	\$
\$	-	\$
\$	-	\$

FY 1	L5-16	FY 16-17
\$	45,000	
\$	-	\$
\$	-	\$
\$ \$ \$ \$	-	\$
\$	-	\$



Construction project delayed until after street master planning effort completed in FY 15-16, so close out this reserve account. 2) Describe changes to the reserve for this project. All excess unspent funds used to cover excess expenses: \$11,288 for 5430499; \$3,061 for 5439995 and \$21,760 for 9820215 (all reserve window FY13-16 and spending year FY 14-15). Remaining excess transferred to 91612 (same funding windows and FY 15-16 spending year) including \$75,000 (FY14-17) and \$16,881 (FY 15-18) 3) Describe project status as of June 30, 2015. Project number closed out at end of FY 14-15 and any reallocation. Grant funds found for project, so Measure B not needed. 2) Describe changes to the reserve for this project. \$97,035 in FY 13-16 reserves reallocated to 9820134 Resurfacing. 3) Describe project status as of June 30, 2015. Construction was on hold in June, awaiting Caltrans. Now proceeding, will be closed out soon. CLOSE RESERVE. 1) Explain unexpended funds in FY 14-15 and any reallocation. 3) Describe project status as of June 30, 2015. Construction was on hold in June, awaiting Caltrans. Now proceeding, will be closed out soon. CLOSE RESERVE. 1) Explain unexpended funds in FY 14-15 and any reallocation.

Project delayed for lack of manpower. FY 15-18 reserve funds reallocated to FY 16-17. FY 13-16 funds used for this year's resurfacing 9820134.

2) Describe changes to the reserve for this project. FY 15-18 reserves unchanged. FY 13-16 funds for \$66,063 reallocated to 9820134.

1) Explain unexpended funds in FY 14-15 and any reallocation.

3) Describe project status as of June 30, 2015. On hold.

1) Explain unexpended funds in FY 14-15 and any reallocation. Project came in under budget. No more funds needed.

2) Describe changes to the reserve for this project. Reserves reallocated to 91612, FY 16-17.

3) Describe project status as of June 30, 2015. Completed. CLOSE RESERVE.

1) Explain unexpended funds in FY 14-15 and any reallocation. Construction delayed then moved to Rec and Parks Department.

2) Describe changes to the reserve for this project. Used reserves to pay for this year's resurfacing, 9820134.

3) Describe project status as of June 30, 2015. Project on hold. CLOSE RESERVE.

1) Explain unexpended funds in FY 14-15 and any reallocation. Design delayed and reallocated to FY 15-16.

2) Describe changes to the reserve for this project.
 Construction delayed to FY 16-17 so \$47,454 of reserved amount reduced and used to pay off extra cost this year for 9820215 sidewalks.

3) Describe project status as of June 30, 2015. Project in design.

Explain unexpended funds in FY 14-15 and any reallocation.
 Project not started due to lack of manpower. Project closed out and funds reallocated to cover 9820215.

2) Describe changes to the reserve for this project. All reserve reallocated to 9820215, same window, FY 15-16.

3) Describe project status as of June 30, 2015. Project closed out. CLOSE RESERVE.

1) Explain unexpended funds in FY 14-15 and any reallocation.
 Project on hold, not sure when design will be completed, so reallocating \$7,000 (FY 14-15) and \$45,000 (FY 15-16) to 9820215, same reserve window.
 2) Describe the mass to the mass of a thing of the second seco

2) Describe changes to the reserve for this project. All reserves reallocated to cover costs under 9820215.

3) Describe project status as of June 30, 2015. Still on hold at ACTC. CLOSE RESERVE.

	Local			Planned Expenditures	Actual Expenditures	Unspent
No.	ID No.	Project Name	Reserve Window	FY 14-15	FY 14-15	Balance
			FY 13-16 Window		\$-	\$-
			Prior Yr's Plan for FY 14-17 Window	\$ 471,817		
11	9820133	Street Resurfacing Phase 33	Actual / Confirm FY 14-17 Window		\$ 471,817	\$-
			FY 15-18 Window		\$-	\$-
			FY 16-19 Window			

Total \$ 471,817 \$ 471,817 \$ -

				1	Planned	Actual	
	Local			Exp	penditures	Expenditures	Unspent
No.	ID No.	Project Name	Reserve Window	F	Y 14-15	FY 14-15	Balance
			FY 13-16 Window			\$-	\$ -
			Prior Yr's Plan for FY 14-17 Window	\$	180,139		
12	91347	Otis / Pacific Resurfacing	Actual / Confirm FY 14-17 Window			\$ 23,656	\$ 156,483
			FY 15-18 Window			\$-	\$ -
			FY 16-19 Window				
			Total	\$	180,139	\$ 23,656	\$ 156,483

				Planned	Actual	
	Local			Expenditures	Expenditures	Unspent
No.	ID No.	Project Name	Reserve Window	FY 14-15	FY 14-15	Balance
			FY 13-16 Window		\$-	\$-
			Prior Yr's Plan for FY 14-17 Window	\$ 64,672		
13	91319	Otis Drive Traffic Calming	Actual / Confirm FY 14-17 Window		\$-	\$ 64,672
			FY 15-18 Window		\$-	\$ -
			FY 16-19 Window			
			Total	\$ 64,672	\$-	\$ 64,672

				Planned	Actual	
	Local			Expenditures	Expenditures	Unspent
No.	ID No.	Project Name	Reserve Window	FY 14-15	FY 14-15	Balance
			FY 13-16 Window		\$-	\$-
	01610 (110		FY 14-17 Window		\$ -	\$-
14	91610 (was 9820135)	Resurfacing Phase 35	Prior Yr's Plan for FY 15-18 Window			
	9820133)		FY 15-18 Window		\$-	\$-
			FY 16-19 Window			
			Total	\$-	\$-	\$ -

					Planned	Actual		
	Local			Exp	penditures	Expenditures	5	Unspent
No.	ID No.	Project Name	Reserve Window	F	FY 14-15	FY 14-15		Balance
			Prior Yr's Plan for FY 13-16 Window	\$	100,000			
			Actual / Confirm Plan for FY 13-16			\$ 54,318	\$	45,682
			Prior Yr's Plan for FY 14-17 Window					
15	9820134	Posturfacing Phase 24	Actual / Confirm FY 14-17 Window			\$-	\$	-
15	9620154		Prior Yr's Plan for FY 15-18 Window					
			Actual / Confirm FY 15-18 Window			\$-	\$	-
			FY 16-19 Window					
			Total	\$	100,000	\$ 54,318	\$	45,682

					Planned	Actual	
	Local			Ex	penditures	Expenditures	Unspent
No.	ID No.	Project Name	Reserve Window	1	FY 14-15	FY 14-15	Balance
			Prior Yr's Plan for FY 13-16 Window	\$	250,000		
			Actual / Confirm Plan for FY 13-16			\$ 421,214	\$ (171,214)
			FY 14-17 Window			\$ -	\$ -
16	9820215	Sidewalk Repair FY 14/15	Prior Yr's Plan for FY 15-18 Window				
			Actual / Confirm FY 15-18 Window			\$-	\$ -
			FY 16-19 Window				
			Total	\$	250,000	\$ 421,214	\$ (171,214)

FY 15-:	16	FY 16-17
\$	-	
		-
\$	-	\$
\$	-	\$
\$ \$ \$ \$	-	\$ \$ \$ \$
\$	-	\$

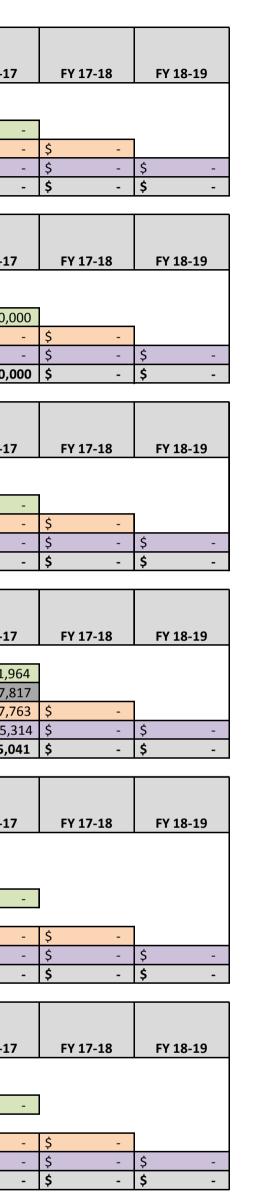
	FY 15-16	FY 16-17
\$	-	
\$	56,483	\$ 100,0
\$ \$	-	\$
\$	-	\$
\$	56,483	\$ 100,0

		574647
FY 15	b-16	FY 16-17
\$	-	
\$	-	\$
\$	-	\$
\$ \$ \$ \$	-	\$
\$	-	\$

FY 15-16	FY 16-17			
\$ 64,672	\$	31,9		
	\$	717,8		
\$ 8,000	\$	987,7		
\$ -	\$	1,405,3		
\$ 72,672	\$	2,425,04		

F	Y 15-16	FY 16-1	.7
\$	137,952		
\$	490,974		
\$	31,964		
		\$	
\$	269,946		
		\$	
\$	-	\$	
\$	490,974	\$	

_		
F	Y 15-16	FY 16-17
		\$
\$	180,328	
\$ <mark>\$</mark> \$	-	\$
\$	-	\$
\$	-	\$
-		



n/a	
2) Describe changes to the reserve for this project.	
n/a	
3) Describe project status as of June 30, 2015.	
Completed and closed out. CLOSE RESERVE.	
1) Explain unexpended funds in FY 14-15 and any reallocation.	
Project delayed, awaiting sewer force main repair. Reallocated to FY 15-16 and FY 16-17 co	nstruction.
····]····/, -····························	
2) Describe changes to the reserve for this project.	
No change in reserve amount.	
3) Describe project status as of June 30, 2015.	
Design complete, E-76 issued by Caltrans, awaiting utility work completion.	
1) Explain unexpended funds in FY 14-15 and any reallocation.	
Project came in under budget. All excess funds reallocated to 91610, FY 15-16.	
2) Describe changes to the reserve for this project.	
All excess reserves reallocated to 91610, same reserve window.	
3) Describe project status as of June 30, 2015.	
Project completed. No Measure B funds used in FY 14-15. CLOSE RESERVE.	
1) Explain unexpended funds in FY 14-15 and any reallocation.	
n/a	
2) Describe changes to the reserve for this project.	
 2) Describe changes to the reserve for this project. Absorbing reserves of closed out projects: 5439995 for \$8,000 for FY 15-18 window and FY 	15-16 spending; and 91319 for \$
 2) Describe changes to the reserve for this project. Absorbing reserves of closed out projects: 5439995 for \$8,000 for FY 15-18 window and FY 	15-16 spending; and 91319 for \$
 2) Describe changes to the reserve for this project. Absorbing reserves of closed out projects: 5439995 for \$8,000 for FY 15-18 window and FY 	15-16 spending; and 91319 for \$
 2) Describe changes to the reserve for this project. Absorbing reserves of closed out projects: 5439995 for \$8,000 for FY 15-18 window and FY 17 window and FY 15-16 spending. 3) Describe project status as of June 30, 2015. 	15-16 spending; and 91319 for \$
 2) Describe changes to the reserve for this project. Absorbing reserves of closed out projects: 5439995 for \$8,000 for FY 15-18 window and FY 17 window and FY 15-16 spending. 3) Describe project status as of June 30, 2015. Not started as of June 2015. Will start in fall 2015, using several funding sources. 	15-16 spending; and 91319 for \$
 2) Describe changes to the reserve for this project. Absorbing reserves of closed out projects: 5439995 for \$8,000 for FY 15-18 window and FY 17 window and FY 15-16 spending. 3) Describe project status as of June 30, 2015. 	15-16 spending; and 91319 for \$
 2) Describe changes to the reserve for this project. Absorbing reserves of closed out projects: 5439995 for \$8,000 for FY 15-18 window and FY 17 window and FY 15-16 spending. 3) Describe project status as of June 30, 2015. Not started as of June 2015. Will start in fall 2015, using several funding sources. 1) Explain unexpended funds in FY 14-15 and any reallocation. 	15-16 spending; and 91319 for \$
 2) Describe changes to the reserve for this project. Absorbing reserves of closed out projects: 5439995 for \$8,000 for FY 15-18 window and FY 17 window and FY 15-16 spending. 3) Describe project status as of June 30, 2015. Not started as of June 2015. Will start in fall 2015, using several funding sources. 1) Explain unexpended funds in FY 14-15 and any reallocation. 	15-16 spending; and 91319 for \$
 2) Describe changes to the reserve for this project. Absorbing reserves of closed out projects: 5439995 for \$8,000 for FY 15-18 window and FY 17 window and FY 15-16 spending. 3) Describe project status as of June 30, 2015. 	15-16 spending; and 91319 for \$
 2) Describe changes to the reserve for this project. Absorbing reserves of closed out projects: 5439995 for \$8,000 for FY 15-18 window and FY 17 window and FY 15-16 spending. 3) Describe project status as of June 30, 2015. Not started as of June 2015. Will start in fall 2015, using several funding sources. 1) Explain unexpended funds in FY 14-15 and any reallocation. 	15-16 spending; and 91319 for \$
 2) Describe changes to the reserve for this project. Absorbing reserves of closed out projects: 5439995 for \$8,000 for FY 15-18 window and FY 17 window and FY 15-16 spending. 3) Describe project status as of June 30, 2015. Not started as of June 2015. Will start in fall 2015, using several funding sources. 1) Explain unexpended funds in FY 14-15 and any reallocation. Some bills not paid until later in the fall of of 2015. Reallocated funds to FY 15-16. 2) Describe changes to the reserve for this project. 	
 2) Describe changes to the reserve for this project. Absorbing reserves of closed out projects: 5439995 for \$8,000 for FY 15-18 window and FY 17 window and FY 15-16 spending. 3) Describe project status as of June 30, 2015. Not started as of June 2015. Will start in fall 2015, using several funding sources. 1) Explain unexpended funds in FY 14-15 and any reallocation. Some bills not paid until later in the fall of of 2015. Reallocated funds to FY 15-16. 2) Describe changes to the reserve for this project. Used expiring FY 13-16 reserves from projects 91225 for \$97,035, and project 91158 for \$14 	14,242, and project 91135 for \$60
 2) Describe changes to the reserve for this project. Absorbing reserves of closed out projects: 5439995 for \$8,000 for FY 15-18 window and FY 17 window and FY 15-16 spending. 3) Describe project status as of June 30, 2015. Not started as of June 2015. Will start in fall 2015, using several funding sources. 1) Explain unexpended funds in FY 14-15 and any reallocation. Some bills not paid until later in the fall of of 2015. Reallocated funds to FY 15-16. 2) Describe changes to the reserve for this project. Used expiring FY 13-16 reserves from projects 91225 for \$97,035, and project 91158 for \$14-15 and several 91610 including \$31,964 for \$31,964 for \$31,964 for \$15. 	14,242, and project 91135 for \$60
 2) Describe changes to the reserve for this project. Absorbing reserves of closed out projects: 5439995 for \$8,000 for FY 15-18 window and FY 17 window and FY 15-16 spending. 3) Describe project status as of June 30, 2015. Not started as of June 2015. Will start in fall 2015, using several funding sources. 1) Explain unexpended funds in FY 14-15 and any reallocation. Some bills not paid until later in the fall of of 2015. Reallocated funds to FY 15-16. 2) Describe changes to the reserve for this project. Used expiring FY 13-16 reserves from projects 91225 for \$97,035, and project 91158 for \$14-15 and several 91610 including \$31,964 for \$31,964 for \$31,964 for \$15. 	14,242, and project 91135 for \$60
 2) Describe changes to the reserve for this project. Absorbing reserves of closed out projects: 5439995 for \$8,000 for FY 15-18 window and FY 17 window and FY 15-16 spending. 3) Describe project status as of June 30, 2015. Not started as of June 2015. Will start in fall 2015, using several funding sources. 1) Explain unexpended funds in FY 14-15 and any reallocation. Some bills not paid until later in the fall of of 2015. Reallocated funds to FY 15-16. 2) Describe changes to the reserve for this project. Used expiring FY 13-16 reserves from projects 91225 for \$97,035, and project 91158 for \$14-15 and several 91610 including \$31,964 for \$31,964 for \$31,964 for \$15. 	14,242, and project 91135 for \$66
 2) Describe changes to the reserve for this project. Absorbing reserves of closed out projects: 5439995 for \$8,000 for FY 15-18 window and FY 17 window and FY 15-16 spending. 3) Describe project status as of June 30, 2015. Not started as of June 2015. Will start in fall 2015, using several funding sources. 1) Explain unexpended funds in FY 14-15 and any reallocation. Some bills not paid until later in the fall of of 2015. Reallocated funds to FY 15-16. 2) Describe changes to the reserve for this project. Used expiring FY 13-16 reserves from projects 91225 for \$97,035, and project 91158 for \$14 Transferred non-expiring reserve funds to next year's resurfacing 91610 including \$31,964 for 15-18 reserves. 	14,242, and project 91135 for \$66
 2) Describe changes to the reserve for this project. Absorbing reserves of closed out projects: 5439995 for \$8,000 for FY 15-18 window and FY 17 window and FY 15-16 spending. 3) Describe project status as of June 30, 2015. Not started as of June 2015. Will start in fall 2015, using several funding sources. 1) Explain unexpended funds in FY 14-15 and any reallocation. Some bills not paid until later in the fall of of 2015. Reallocated funds to FY 15-16. 2) Describe changes to the reserve for this project. Used expiring FY 13-16 reserves from projects 91225 for \$97,035, and project 91158 for \$14 Transferred non-expiring reserve funds to next year's resurfacing 91610 including \$31,964 for 15-18 reserves. 	14,242, and project 91135 for \$60
 2) Describe changes to the reserve for this project. Absorbing reserves of closed out projects: 5439995 for \$8,000 for FY 15-18 window and FY 17 window and FY 15-16 spending. 3) Describe project status as of June 30, 2015. Not started as of June 2015. Will start in fall 2015, using several funding sources. 1) Explain unexpended funds in FY 14-15 and any reallocation. Some bills not paid until later in the fall of of 2015. Reallocated funds to FY 15-16. 2) Describe changes to the reserve for this project. Used expiring FY 13-16 reserves from projects 91225 for \$97,035, and project 91158 for \$14-15-18 reserves. 3) Describe project status as of June 30, 2015. 	14,242, and project 91135 for \$66
 2) Describe changes to the reserve for this project. Absorbing reserves of closed out projects: 5439995 for \$8,000 for FY 15-18 window and FY 17 window and FY 15-16 spending. 3) Describe project status as of June 30, 2015. Not started as of June 2015. Will start in fall 2015, using several funding sources. 1) Explain unexpended funds in FY 14-15 and any reallocation. Some bills not paid until later in the fall of 2015. Reallocated funds to FY 15-16. 2) Describe changes to the reserve for this project. Used expiring FY 13-16 reserves from projects 91225 for \$97,035, and project 91158 for \$14-15-18 reserves. 3) Describe project status as of June 30, 2015. Construction underway in June 2015, all Measure B spent by November 2015. 	14,242, and project 91135 for \$60
 2) Describe changes to the reserve for this project. Absorbing reserves of closed out projects: 5439995 for \$8,000 for FY 15-18 window and FY 17 window and FY 15-16 spending. 3) Describe project status as of June 30, 2015. Not started as of June 2015. Will start in fall 2015, using several funding sources. 1) Explain unexpended funds in FY 14-15 and any reallocation. Some bills not paid until later in the fall of of 2015. Reallocated funds to FY 15-16. 2) Describe changes to the reserve for this project. Used expiring FY 13-16 reserves from projects 91225 for \$97,035, and project 91158 for \$14-15-18 reserves. 3) Describe project status as of June 30, 2015. 	14,242, and project 91135 for \$66
 2) Describe changes to the reserve for this project. Absorbing reserves of closed out projects: 5439995 for \$8,000 for FY 15-18 window and FY 17 window and FY 15-16 spending. 3) Describe project status as of June 30, 2015. Not started as of June 2015. Will start in fall 2015, using several funding sources. 1) Explain unexpended funds in FY 14-15 and any reallocation. Some bills not paid until later in the fall of of 2015. Reallocated funds to FY 15-16. 2) Describe changes to the reserve for this project. Used expiring FY 13-16 reserves from projects 91225 for \$97,035, and project 91158 for \$14 Transferred non-expiring reserve funds to next year's resurfacing 91610 including \$31,964 for 15-18 reserves. 3) Describe project status as of June 30, 2015. Construction underway in June 2015, all Measure B spent by November 2015. 1) Explain unexpended funds in FY 14-15 and any reallocation. 	14,242, and project 91135 for \$60
 2) Describe changes to the reserve for this project. Absorbing reserves of closed out projects: 5439995 for \$8,000 for FY 15-18 window and FY 17 window and FY 15-16 spending. 3) Describe project status as of June 30, 2015. Not started as of June 2015. Will start in fall 2015, using several funding sources. 1) Explain unexpended funds in FY 14-15 and any reallocation. Some bills not paid until later in the fall of of 2015. Reallocated funds to FY 15-16. 2) Describe changes to the reserve for this project. Used expiring FY 13-16 reserves from projects 91225 for \$97,035, and project 91158 for \$14 Transferred non-expiring reserve funds to next year's resurfacing 91610 including \$31,964 for 15-18 reserves. 3) Describe project status as of June 30, 2015. Construction underway in June 2015, all Measure B spent by November 2015. 1) Explain unexpended funds in FY 14-15 and any reallocation. 	14,242, and project 91135 for \$66
 2) Describe changes to the reserve for this project. Absorbing reserves of closed out projects: 5439995 for \$8,000 for FY 15-18 window and FY 17 window and FY 15-16 spending. 3) Describe project status as of June 30, 2015. Not started as of June 2015. Will start in fall 2015, using several funding sources. 1) Explain unexpended funds in FY 14-15 and any reallocation. Some bills not paid until later in the fall of of 2015. Reallocated funds to FY 15-16. 2) Describe changes to the reserve for this project. Used expiring FY 13-16 reserves from projects 91225 for \$97,035, and project 91158 for \$14 Transferred non-expiring reserve funds to next year's resurfacing 91610 including \$31,964 for 15-18 reserves. 3) Describe project status as of June 30, 2015. Construction underway in June 2015, all Measure B spent by November 2015. 1) Explain unexpended funds in FY 14-15 and any reallocation. n/a 	14,242, and project 91135 for \$60
 2) Describe changes to the reserve for this project. Absorbing reserves of closed out projects: 5439995 for \$8,000 for FY 15-18 window and FY 17 window and FY 15-16 spending. 3) Describe project status as of June 30, 2015. Not started as of June 2015. Will start in fall 2015, using several funding sources. 1) Explain unexpended funds in FY 14-15 and any reallocation. Some bills not paid until later in the fall of of 2015. Reallocated funds to FY 15-16. 2) Describe changes to the reserve for this project. Used expiring FY 13-16 reserves from projects 91225 for \$97,035, and project 91158 for \$14 Transferred non-expiring reserve funds to next year's resurfacing 91610 including \$31,964 for 15-18 reserves. 3) Describe project status as of June 30, 2015. Construction underway in June 2015, all Measure B spent by November 2015. 1) Explain unexpended funds in FY 14-15 and any reallocation. n/a 2) Describe changes to the reserve for this project. 	14,242, and project 91135 for \$66 from FY 14-17 reserves and \$269
 2) Describe changes to the reserve for this project. Absorbing reserves of closed out projects: 5439995 for \$8,000 for FY 15-18 window and FY 17 window and FY 15-16 spending. 3) Describe project status as of June 30, 2015. Not started as of June 2015. Will start in fall 2015, using several funding sources. 1) Explain unexpended funds in FY 14-15 and any reallocation. Some bills not paid until later in the fall of of 2015. Reallocated funds to FY 15-16. 2) Describe changes to the reserve for this project. Used expiring FY 13-16 reserves from projects 91225 for \$97,035, and project 91158 for \$14 Transferred non-expiring reserve funds to next year's resurfacing 91610 including \$31,964 for 15-18 reserves. 3) Describe project status as of June 30, 2015. Construction underway in June 2015, all Measure B spent by November 2015. 1) Explain unexpended funds in FY 14-15 and any reallocation. n/a 	14,242, and project 91135 for \$66 from FY 14-17 reserves and \$269

					Planned	Actual	
		Local			Expenditures	Expenditures	Unspent
	No.	ID No.	Project Name	Reserve Window	FY 14-15	FY 14-15	Balance
			Signals, Striping and Systems	FY 13-16 Window		\$-	\$-
	17	91612		FY 14-17 Window		\$ -	\$-
	17	91012		FY 15-18 Window		\$-	\$-
				FY 16-19 Window			
-				Total	<u>\$</u> -	<u>s</u> -	<u>s</u> -

iotal Ş Ş

	Local			Planned Expenditures	Actual Expenditures	Unspent
No.	ID No.	Project Name	Reserve Window	FY 14-15	FY 14-15	Balance
			FY 13-16 Window		\$-	\$-
18	91615	Intersection	FY 14-17 Window		\$ -	\$-
10			FY 15-18 Window		\$-	\$-
			FY 16-19 Window			
			Total	\$ -	Ś -	Ś -

TOTAL FY 14-15 CAPITAL RESERVE	Planned	Actual	Unspent	Unspent %
PLANNED VS. ACTUAL	\$ 1,811,852	\$ 1,095,095	\$ 716,757	40%

	Summary of Capital Fund Reserve - Funds Used and Identified from FY 14-15 through FY 18-19											
Window	FY 14-15		F	Y 15-16		FY 16-17		FY 17-18	F۱	/ 18-19		Total
FY 13-16	\$ 524,622		\$	543,520							\$	1,068,142
FY 14-17	\$ 516,822		\$	196,155	\$	137,923			_		\$	850,900
FY 15-18	\$ 53,651		\$	205,209	\$	1,051,700	\$	-			\$	1,310,560
FY 16-19			\$	-	\$	1,405,314	\$	-	\$	-	\$	1,405,314
Total	\$ 1,095,095		\$	944,884	\$	2,594,937	\$	-	\$	-	\$	4,634,916

FY 15-16

FY 15-16

\$

\$

75,000 \$

16,881 - IS

91,881 \$

180,328 \$

180,328 \$

- | S

SECTION 3: OPERATIONS FUND RESERVE The Operation Fund Reserve may be established to address operational

fluctuations. Maximum 50% of annual revenue.

Directions

For previously identified Operations Fund Reserve, funds should be use only after balances in the Planned Projects (Box 4) have been exhausted. Thereafter, if the agency needs to use this reserve, then withdraw expenses in Box 8 and report use in Box 4.

To establish a new annual undesignated reserve, complete Box 9.

SECTION 4: UNDESIGNATED FUND RESERVE

The Undesignated Fund Reserve may be established to address undefined

transportation needs. Maximum 10% of annual revenue.

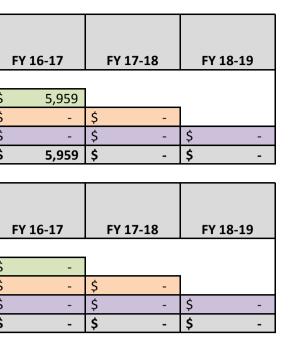
Directions

For previously identified Undesignated Fund Reserves, funds should be use only after balances in the Planned Projects (Box 4) have been exhausted. Thereafter, if the agency needs to use this reserve, then withdraw expenses in Box 8 and report use in Box 4.

To establish a new annual undesignated reserve, complete Box 11.

			4-15 OPERAT	OX 8 IONS FUND RESERVE 'UAL EXPENDITURES	BOX 9 FY 15-16 OPERATIONS FUND RESERV	/E	
Planned Operations	Actual Expenditures	Unspent	Unspent	Describe reason for fund balance & any funds reallocated	FY 15-16 Operations Fund Reserve	\$	872,411
FY 14-15	FY 14-15	Balance	Percent	and used for Box 4 activities.			
\$ 789,506	\$ 307,632	\$ 481,874	61%	Funded numerous small projects that didn't need Capital Reserves. No Ops Fund Reserves were reallocated.			

			UNDESIGNATEI	X 10 D FUND RESERVE ACTUAL EXPENDITURES		BOX 11 FY 15-16 UNDESIGNATED FUND RESERVE
Planned Undesignated			Unspent	Describe reason for fund balance & any funds reallocated		FY 15-16 Undesignated Fund Reserve \$ 174,482
	FY 14-15FY 14-15BalancePercentand used for Box 4 activities.163,994\$-\$163,994100%No activity in this fund reserve.					



1) Describe project status as of June 30, 2015.

New project number for all signing, striping, signals and systems programs from now on. Absorbs ongoing work from 9044901 for \$75,000 from the FY 14-17 reserve and \$16,881 from the FY 15-18 reserve, and leftover funds from 91163 for \$5,959 from the FY 14-17 reserve.

1) Describe project status as of June 30, 2015. New project number to enhance multimodal use of this intersection.

Local Streets and Roads Direct Local Distribution Program

Reporting Period - Fiscal Year 2014-15

TABLE 3b: MEASURE BB ANNUAL IMPLEMENTATION PLAN AND FUND RESERVES

There are FOUR Sections on this worksheet. Note the Dashboard Summary Box 1-2 are auto populated for reference/evaluation purposes; based on information inputted in Box 3-6. 1. Starting with Box 4, demonstrate the use of total available funds (Box 1, Total Funds Available in PURPLE) to proposed planned and reserve projects/categories.

MEASURE BB DASHBOARD SUMMARY - Boxes 1-3 are Auto populated Reference Tables based on reported information from Box 4-11. Do not modify or input information in Boxes 1-3.

BOX 1								
MBB Funds Available for FY 15-16 Allocation								
FY 14-15 MBB End of Year Fund Balance ¹	\$	316,897						
FY 15-16 MBB Projected Revenue ²	\$	1,642,136						
Total FY 15-16 MBB Funds Available ³	\$	1,959,033						

Box 1 Notes

1. Auto populated from Table 1 End of Year Fund Balance

2. Projected FY 15-16 Measure BB Revenue as of 5/21/15.

3. Funds available to allocate to FY 15-16 planned and/or reserves categories.

FY 15-16 Allo	cation Su								
Category	FY 15-16	FY 16-17	FY 17-18	FY 18-19	TOTAL				
Planned Projects	\$-				\$ -		%	Max. %	Allocation
FY 16-19 Capital Reserve	\$ 300,000	\$ 500,000	\$ 200,000	\$-	\$ 1,000,000	Max. Allocation	Allocated	Allowed	under max.?
Operations Reserve	\$ 800,000				\$ 800,000	\$ 821,068	49%	50%	TRUE
Undesignated Reserve	\$ 159,033				\$ 159,033	\$ 164,214	10%	10%	TRUE
TOTAL Measure BB	\$ 1,259,033	\$ 500,000	\$ 200,000	\$-	\$ 1,959,033	T otal amount must equal Box 1. See Box 3a.			



SECTION 1: ANNUAL PLANNED PROJECTS (UNRESERVED FUNDS)

		ved funds)			
			Planned	Governing	
	Local		Expenditures	Board	
Index No.	Project No.	Project Name	FY 15-16	Approved?	Describe Project Status as of June 30, 2015.
				1	

\$

TOTAL FY 15-16 PLANNED PROJECTS

SECTION 2: CAPITAL FUND RESERVE

	BOX 4												
	CAPITAL FUND RESERVE												
	FY 15-16 through FY 18-19												
	Local												
No.	No. ID No. Project Name Reserve Window FY 15-16 FY 16-17 FY 17-18 FY 18-19												
1	91610	Pavement Management	FY 16-19 Window	\$ 300,000	\$ 500,000	\$ 200,000	\$ -						

	Summary of Capital Fund Reserve - FY 14-15 through FY 18-19									
	FY 15-16	FY 16-17	FY 17-18	FY 18-19	Total					
FY 16-19 Window	\$ 300,000	\$ 500,000	\$ 200,000	\$ -	\$ 1,000,000					

SECTION 3: OPERATIONS FUND RESERVE

The Operation Fund Reserve may be established to address operational fluctuations. Maximum 50% of annual revenue.

Directions

To establish a new annual undesignated reserve, complete Box 9.

SECTION 4:UNDESIGNATED FUND RESERVE

The Undesignated Fund Reserve may be established to address undefined transportation needs. Maximum 10% of annual revenue.

Directions

To establish a new annual undesignated reserve, complete Box 11.

BOX 6 FY 15-16 UNDESIGNATED FUND RESERVE

FY 15-16 Undesignated Fund Reserve

\$

Ş

FY 15-16 OPERATIONS FUND RESERVE



BOX 5

BO	Κ2	2 a	
15-16 Allocation	Ve	erification	All funds available
(1: Available Funds	\$	1,959,033	for FY 15-16
2: Allocated Funds	\$	1,959,033	Allocated ?
emaining Amount	\$	-	TRUE

Remaining amount must reflect ZERO to indicate identification of all available Measure BB funds. +/- \$1 differences acceptable.

	BOX 4a	
	CAPITAL FUND RESERVE	
	Project Status	
s as of June 30, 2015.		
15-16.		

800,000]	
159,033		
]	

AUTOPOPULATED TRACKING SUMMARY

Local Streets and Roads Program

1. Capital Fund Reserves

This summary is automatically populated from Table 3 to capture the status of the Capital Fund Reserve Windows, expenditures, and balances.

Μ	EASURE B Ca	pital	l Fund Reserve S	ummary									
≥		Orig	ginal Reserve	FY 12/13	FY 13/14	FY 14/15	FY 15/16	FY 16/17	FY 18/19	FY 19/20	Original Amoun	Expended	Remaining
b		Con	nmitment	FT 12/13	FT 15/14	FT 14/15	FT 15/10	FT 10/17	FT 16/19	FT 15/20		To Date	Balance
Ň	FY 13-16	\$	4,209,480	\$ (1,898,630)	\$ (1,242,708)	\$ (524,622	\$ 543,520			-	\$ 4,209,480	\$ (3,665,960)	\$ 543,520
S S	FY 14-17	\$	1,314,964		\$ (464,064)	\$ (516,822	\$ 196,155	\$ 137,923			\$ 1,314,964	\$ (980,886)	\$ 334,078
ese	FY 15-18	\$	1,310,560			\$ (53,651	\$ 205,209	\$ 1,051,700	\$-		\$ 1,310,560	\$ (53,651)	\$ 1,256,909
Ř	FY 16-19	\$	1,405,314				\$-	\$ 1,405,314	\$-	\$-	\$ 1,405,314	\$-	\$ 1,405,314

ME	ASURE BB C	apital	Fund Reserve	Summary									
rve		Origin	nal Reserve	FY 12/13	FY 13/14	FY 14/15	FY 15/16	FY 16/17	FY 18/19	FY 19/20	Original Amount	Expended	Remaining
se		Comn	nitment		11 10/ 14	11 14/15	11 10/10	11 10/1/	11 10/15	11 15/20	onginar / anoun	To Date	Balance
Re	FY 16-19	\$	1,000,000				\$ 300,000	\$ 500,000	\$ 200,000	\$ -	\$ 1,000,000	\$ -	\$ 1,000,000

2. Overall Implementation Plan

Provides a summary of Measure B and BB allocations - comprised of End-of Year Fund balances + Projected Annual Revenue.

То	Total Measure B Implementation Plan Summary									
Category		FY 15-16		FY 16-17	FY 17-18	FY 18-19		TOTAL		
Planned Projects	\$	-					\$	-		
FY 13-16 Capital Reserve	\$	543,520					\$	543,520		
FY 14-17 Capital Reserve	\$	196,155	\$	137,923			\$	334,078		
FY 15-18 Capital Reserve	\$	205,209	\$	1,051,700	\$	-	\$	1,256,909		
FY 16-19 Capital Reserve	\$	-	\$	1,405,314	\$	- \$ -	\$	1,405,314		
Operations Reserve	\$	872,411					\$	872,411		
Undesignated Reserve	\$	174,482					\$	174,482		
TOTAL Measure B	\$	1,991,777	\$	2,594,937	\$	- \$ -	\$	4,586,714		

Tot	Total Measure BB Implementation Plan Summary										
Category		FY 15-16		FY 16-17		FY 17-18		FY 18-19		TOTAL	
Planned Projects	\$	-							\$	-	
FY 16-19 Capital Reserve	\$	300,000	\$	500,000	\$	200,000	\$	-	\$	1,000,000	
Operations Reserve	\$	800,000							\$	800,000	
Undesignated Reserve	\$	159,033							\$	159,033	
TOTAL Measure BB	\$	1,259,033	\$	500,000	\$	200,000	\$	-	\$	1,959,033	

Paratransit Direct Local Distribution Program Reporting Period - Fiscal Year 2014-15

GENERAL COMPLIANCE REPORTING

	GENERAL COMPL	IANCE REPORTING	
Publicity Requirements			
Complete the questions below. Attach a copy of t	he article, example ph	notos of posted signage, and website printouts.	
			Yes/No
1. Did your agency publish an article highlighting M	leasure B/BB funded	activities? Measure B	Yes
		Measure BB	No
List Publication(s) and Date of Publication	Measure B or BB?	If no article was published, explain below.	
Alameda CTC Reports E-News, August 2015	Measure B	CTC E-News and the Mastick Bee both mention Measure	
April 2015 Mastick Bee (Senior Center Newsletter)	Measure B	just has Alameda CTC logo and does not explicitely say N	leasure B/BB.
March 26, 2015 Alameda Sun (newspaper ad)	Measure B		
			Yes/No
2. Did your agency publish an website information	highlighting Measure	B/BB funded activities? Measure B	Yes
		Measure BB	No
Website link(s)	Measure B or BB?	If no website information published, explain below	<i>ı</i> .
http://alamedaca.gov/public-works/city-alameda-para	atra Measure B	No BB funds were spent in FY 14-15, and no mention of I	BB-paratransit-funded
http://alamedaca.gov/about-alameda/paratransit		projects was made in the websites.	
			Yes/No
3. Did your agency post signage highlighting Measu	re B/BB funded activ	ities? Measure B	Yes
		Measure BB	No
Estimated # of Measure B Signs Pos	ted 2	Estimated # of Measure BB Signs Posted	0
-			
Project(s) associated with signage.		If no signage posted, explain below.	
Paratransit bus.		Sticker on back of bus mentions Measure B. Magnet at f	ront of bus, from
		Alameda CTC, just says "Your Transportation Dollars at V	Vork".

Paratransit Direct Local Distribution Program Reporting Period - Fiscal Year 2014-15

TABLE 1: REVENUE AND EXPENDITURES

Complete the questions below based on the Measure B and BB Audited Financial Statements.


- All values must correspond to your Audited Financial Statements.

- Expenditures must match the total expenditures calculated on Table 2 and 3 for the fiscal year.

MEASURE B

			If expenditures are less than the revenue received during the fiscal year, explain why revenues exceed expenditures.
			If not applicable, indicate N/A.
Beginning of Year Balance	\$ 150,918		The City was saving up for the purchase of a new paratransit bus, which
			has been purchased in FY 15-16.
Revenue	\$ 171,679		
Interest	\$ 666		
		Expenses = Table 2?	
Expenditures	\$ 131,991	TRUE	Additional information on revenues, interest, expenditures,
	\$ -		restatements, etc. (optional)
End of Year Fund Balance	\$ 191,272		

MEASURE BB



If expenditures are less than the revenue received during the fiscal year, explain why revenues exceed expenditures.

If not applicable, indicate N/A.

Revenues came near the end of the fiscal year, so there was not time to get approval from Council to spend them.

Additional information on revenues, interest, expenditures, restatements, etc. (optional)

Paratransit Direct Local Distribution Program

Reporting Period - Fiscal Year 2014-15

TABLE 2: DETAILED SUMMARY OF EXPENDITURES AND ACCOMPLISHMENTS

Provide a detailed summary of Measure B and BB Expenditures for the reporting fiscal year.

- Expenditure total must correspond to your Audited Financial Statements.

- Expenditures must match the total expenditures reported on Table 1 and 3 for the fiscal year.

No.	Project Category (Drop-down Menu)	Project Phase (Drop-down Menu)	Project Type (Drop-down Menu)	Project Name	Project Description/Benefits	Quantity Completed in FY 14-15	Units for Quantity (Drop-down Menu)	Additional description on units or accomplishments	re B spenditures	Measure BB DLD Expenditures	Governing Board Approved?
1	Senior and D	Operations	Group Trips	Mastick Group Trips	Group trips from Mastick Senior Center	1163	Number of People/Passen gers		\$ 17,357	\$ -	Yes
2	Senior and D	Operations	Same Day/Taxi Program	Premium Taxi Service	Taxi coupons to augment paratransit.	827	Number of One-Way Unduplicated Trips		\$ 8,585	\$ -	Yes
3	Senior and D	Operations	Same Day/Taxi Program	Medical Return Trip Improvement Program	Allows for taxi return from medical trips, where a paratransit return trip would be difficult to predict and schedule.	276	Number of One-Way Unduplicated Trips		\$ 8,242	\$ -	Yes
4	Senior and D	Operations	Shuttle or Fixed-route Trips	Alameda Paratransit Shuttle	Mid-day fixed route free service.	5176	Number of One-Way Unduplicated Trips		\$ 65,306	\$ -	Yes
5	Disabled Ser	Operations	Scholarship/Subsidized Fare	Scholarship Program	Accessible taxi rides for people awaiting certification for paratransit.	2	Number of One-Way Unduplicated Trips		\$ 100	\$ -	Yes
6	Senior and D	Operations	Program Administration	Professional Services	Administration of program				\$ 9,988	\$ -	Yes
7	Senior and D	Operations	Customer Service and Outreach	Outreach	Part time staff, fixed charges, marketing, advertising and materials/supplies.				\$ 22,413	\$ -	Yes
								TOTAL Match to Table 1?	\$ 131,991 TRUE	\$- TRUE	

Paratransit Direct Local Distribution Program

Reporting Period - Fiscal Year 2014-15

TABLE 3a: MEASURE B ANNUAL IMPLEMENTATION PLAN AND FUND RESERVES

There are FOUR Sections on this worksheet. Note the Dashboard Summary Box 1-3 are auto populated for reference/evaluation purposes; based on information inputted in Box 4-11.

- 1. Complete the EVEN Boxes first (starting with Box 4) with the fiscal year's expenditures, and then proceed to the ODD Boxes.
- 2. In the EVEN Numbered Boxes, enter the FY 14-15 Actual Expenditures that occurred.
- 3. In the ODD Numbered Boxes, demonstrate the use of total available funds (Box 1, Total Funds Available in PURPLE) to proposed planned and reserve projects/categories.

MEASURE B DASHBOARD SUMMARY - Boxes 1-3 are Auto populated Reference Tables based on reported information from Box 4-11. Do not modify or input information in Boxes 1-3.

BOX 1		
MB Funds Available for FY 15-16 A	llo	cation
FY 14-15 MB End of Year Fund Balance (From Table 1)	\$	191,272
FY 14-15 Summary of End of Year Balance		
FY 14-15 Planned Project Balance ¹	\$	-
FY 13-16 Capital Reserve Window Balance ²	\$	-
FY 14-17 Capital Reserve Window Balance ²	\$	-
FY 15-18 Capital Reserve Window Balance ²	\$	100,000
FY 14-15 Operations Reserve Balance ³	\$	68,941
FY 14-15 Undesignated Reserve Balance ⁴	\$	16,668
FY 14/15 Actual vs. Projected Revenue ⁵	\$	5,663
Sub-total ⁶	\$	191,272
Subtract FY 13-16 Capital Reserve Commitment	\$	-
Subtract FY 14-17 Capital Reserve Commitment	\$	-
Subtract FY 15-18 Capital Reserve Commitment	\$	(100,000)
FY 14-15 Uncommitted Rollover Balance	\$	91,272
FY 15-16 MB Projected Revenue	\$	173,470
Total FY 15-16 MB Funds Available ⁷	\$	264,742

BOX 2a											
FY 14-1	5 IV	IB Plann	ed	vs. Acti	ual	Expend	itures				
	F	Planned		Actual	ι	Jnspent	% Unspent				
Planned	\$	117,591	\$	131,991	\$	(14,400)	-				
FY 13-16 Cap	\$	-	\$	-	\$	-	-				
FY 14-17 Cap	\$	-	\$	-	\$	-	-				
FY 15-18 Cap	\$	100,000	\$	-	\$	100,000	100%				
Operations	\$	83,341	\$	14,400	\$	68,941	83%				
Undesignated	\$	16,668	\$	-	\$	16,668	100%				

Box 2b Notes

				BO	X 2b					
	CAPITAL RESERVE TRACKING REALLOCATION VERIFICATION TOOL									All funds available by
	Origina	l I	Expended	An	nount To	A	Mount	Ren	naining	window
Window	Allocatio	on ¹	FY 14-15	Α	llocate ²	Al	located ³	to A	llocate ⁴	allocated?
Window FY 13-16	Allocatio \$	on ¹ - \$	FY 14-15	A \$	llocate ²	Al \$	located ³	to A \$	llocate ⁴	allocated? TRUE
	Allocatio \$ \$	on ¹ - \$ - \$	FY 14-15	A \$ \$	llocate ²	Al \$ \$	located ³ - -	to A \$ \$	llocate ⁴ - -	

1. Original identified is the amount set in prior year's compliance report.

3. Amount re-identified by recipient in the Capital Reserve Box 6 and 7.

Box 1 Notes

1. Auto populated from Box 4's Balance, only shows positive balances.

2. Last Year's identified Capital Reserve commitment subtract FY 14/15 Expenditures.

3. Auto populated from Box 8's Operation Balance.

4. Auto populated from Box 10's Undesignated Balance.

5. Amount is Actual Distributions/interest subtract Last Year's provided revenue projections.

6. Sub-total Balance should match FY 14-15 Ending Balance, noted in the top of Box 1. Box will turn GREEN if true.

7. Funds available (not previously committed in a Capital Fund Reserve) to allocate to FY 15-16 planned and/or reserves categories (ODD Numbered Boxes).

SEC	CTION 1	: ANNUAL PLANNED PROJECTS (UNRESERVED F	UNDS)											
				nreserved funds) F UAL EXPENDITU							FY 15-16 PLANNE	BOX 5 D PROJECTS (unre	served funds)	
	Lacal		Planned	Actual	Unonont	Unenent	Dravida an avalanation for positive or possible fund	1		Local		Planned	Governing	Describe Project Status of June
No.	Local ID No.	Project Name	FY 14-15	Expenditures FY 14-15	Unspent Balance	Unspent Percent	Provide an explanation for positive or negative fund balances.		Index No.	Local Project No.	Project Name	Expenditures FY 15-16	Board Approved?	Describe Project Status as of June 30, 2015.
1	422587	Paratransit Services	\$ 117,591	\$ 131,991	\$ (14,400)	-	Attempting to spend down fund balance.		1	9161103	Complete Streets - Paratransit	\$ 147,342	Yes	New budget item, just starting in July 2015.
2				\$ -	\$-	-			2	N/A	Paratransit Program	\$ 14,400	Yes	As needed for paratransit program activities.
		TOTAL FY 14-15 PLANNED VS ACTUAL EXPENDITURES	\$ 117,591	\$ 131,991	\$ (14,400)	-]				TOTAL FY 15-16 ANNED PROJECTS	\$ 161,742		

			BOX 3								
FY 15-16 Allo	DCa	ation Su	immary of	f Available	e MB Fund	ls					
Category	F	Y 15-16	FY 16-17	FY 17-18	FY 18-19		TOTAL				
Planned Projects	\$	161,742				\$	161,742		%	Max. %	Allocation
FY 16-19 Capital Reserve	\$	-	\$-	\$-	\$-	\$	-	Max. Allocation	Allocated	Allowed	under max.?
Operations Reserve	\$	86,000				\$	86,000	\$ 86,735	50%	50%	TRUE
Undesignated Reserve	\$	17,000				\$	17,000	\$ 17,347	10%	10%	TRUE
TOTAL Measure B	\$	264,742	\$-	\$-	\$-	\$	264,742	Total amount must equ	ial Box 1. See Bo	x 3a.	

BC	X	3 a	
MB FY 15-16 Allocation	All funds available		
BOX 1: Available Funds	\$	264,742	for FY 15-16
BOX 3: Allocated Funds	\$	264,742	Allocated ?
Remaining Amount	\$	-	TRUE
			6 11 11 11

Remaining amount must reflect ZERO to indicate identification of all available Measure B funds. +/- \$1 differences acceptable.

2. Unspent fund balance originally committed to the reserves that must be reallocated within the respective reserve windows.

4. Remaining amount should be zero to indicate identification of all originally identified Capital Reserve Funds. +/- \$1 differences acceptable.

1	N/A	Purchase of Paratransit Bus	Prior Yr's Plan for FY 15-18 Window	-	ć	ć		\$ 100,000 \$ 100,000	ć	ć
	,		Actual / Confirm FY 15-18 Window		\$-	\$-		\$ 100,000	\$-	Ş
			FY 16-19 Window		T	T		\$ -	\$ -	Ś
					4	4		\$ -	7	\$
			Tot	al \$ -	\$-	\$-		\$ 100,000	\$ -	\$
			101	an 5 -	Ş -	Ş -		\$ 100,000	Ş -	7
				Planned	Actual					
	1			Expenditures	Expenditures	Unspent				
	Local									
No	Local	Droject Name	Poconyo Window		-	-		EV 1E 16	EV 16 17	
No.	Local ID No.	Project Name	Reserve Window	FY 14-15	FY 14-15	Balance		FY 15-16	FY 16-17	
No.		Project Name	Reserve Window FY 13-16 Window		-	-		FY 15-16 \$ -	FY 16-17	
_		Project Name			-	-		FY 15-16 \$ - \$ -	FY 16-17	
<u>No.</u> 2		Project Name	FY 13-16 Window		-	-		FY 15-16 \$ - \$ - \$ - \$ -	<i>6</i>	<u> </u>
		Project Name	FY 13-16 Window FY 14-17 Window		-	Balance \$ \$ \$		FY 15-16 \$ - \$ - \$ - \$ - \$ - \$ - \$ - \$ - \$ -	<i>6</i>	¢

	Summary	of Capital Fullu Reserve - Ful	ius (Jseu anu it	ienti	neu nom i	Ē.,
Window	FY 14-15		F	Y 15-16	F	Y 16-17	
FY 13-16	\$-		\$	-			
FY 14-17	\$ -		\$	-	\$	-	
FY 15-18	\$-		\$	100,000	\$	-	I
FY 16-19			\$	-	\$	-	
Total	\$-		\$	100,000	\$	-	

SECTION 3: OPERATIONS FUND RESERVE

The Operation Fund Reserve may be established to address operational fluctuations. Maximum 50% of annual revenue.

Directions

For previously identified Operations Fund Reserve, funds should be use only after balances in the Planned Projects (Box 4) have been exhausted. Thereafter, if the agency needs to use this reserve, then withdraw expenses in Box 8 and report use in Box 4.

To establish a new annual undesignated reserve, complete Box 9.

SECTION 4: UNDESIGNATED FUND RESERVE

The Undesignated Fund Reserve may be established to address undefined transportation needs. Maximum 10% of annual revenue.

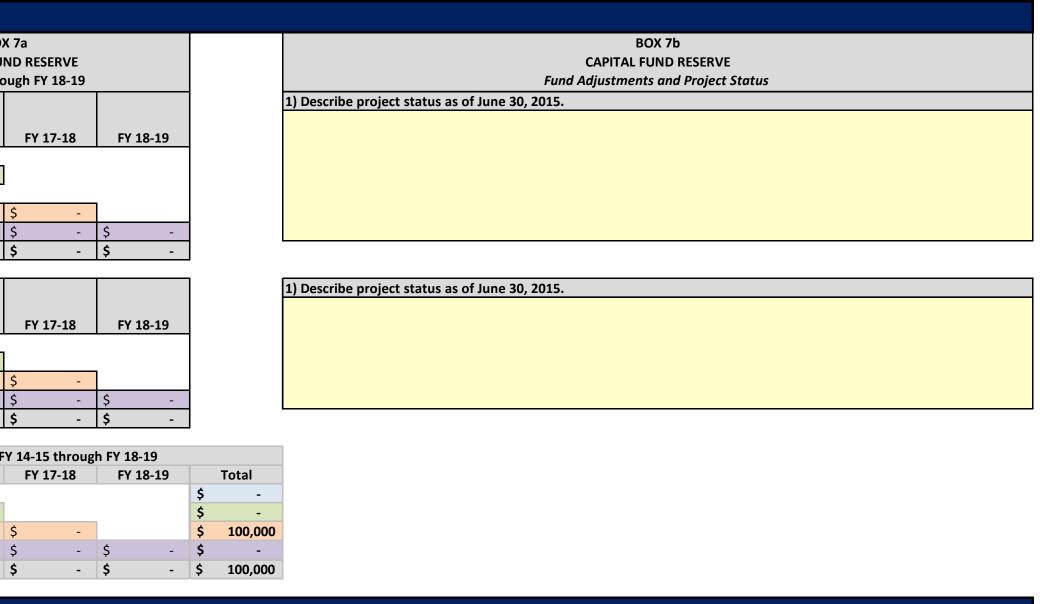
Directions

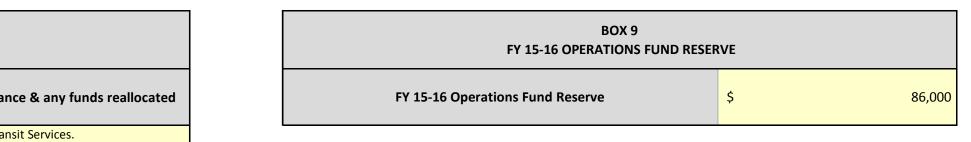
For previously identified Undesignated Fund Reserves, funds should be use only after balances in the Planned Projects (Box 4) have been exhausted. Thereafter, if the agency needs to use this reserve, then withdraw expenses in Box 8 and report use in Box 4.

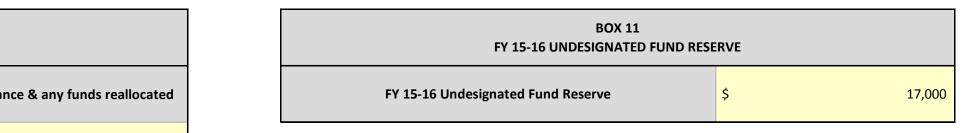
To establish a new annual undesignated reserve, complete Box 11.

				BC	X 8
			FY 14	1-15 OPERATI	ONS FUND RESERVE
			PLA	NNED VS ACT	JAL EXPENDITURES
Pla	nned	Actual			
Oper	ations	Expenditures	Unspent	Unspent	Describe reason for fund balar
FY 1	L4-15	FY 14-15	Balance	Percent	and used for Box 4 activities.
\$	83,341	\$ 14,400	\$ 68,941	83%	Spent additional funds on Paratrar

			BO	X 10
		U	NDESIGNATE	D FUND RESERVE
		FY 14-15	PLANNED VS	ACTUAL EXPENDITURES
Planned	Actual			
Undesignated	Expenditures	Unspent	Unspent	Describe reason for fund balan
FY 14-15	FY 14-15	Balance	Percent	and used for Box 4 activities.
\$ 16,668	\$-	\$ 16,668	100%	







Transit Direct Local Distribution Program

Reporting Period - Fiscal Year 2014-15

TABLE 3b: MEASURE BB ANNUAL IMPLEMENTATION PLAN AND FUND RESERVES

There are FOUR Sections on this worksheet. Note the Dashboard Summary Box 1-2 are auto populated for reference/evaluation purposes; based on information inputted in Box 3-6. 1. Starting with Box 4, demonstrate the use of total available funds (Box 1, Total Funds Available in PURPLE) to proposed planned and reserve projects/categories.

MEASURE BB DASHBOARD SUMMARY - Boxes 1-3 are Auto populated Reference Tables based on reported information from Box 4-11. Do not modify or input information in Boxes 1-3.

BOX 1		
MBB Funds Available for FY 15-16	Allo	cation
FY 14-15 MBB End of Year Fund Balance ¹	\$	35,813
FY 15-16 MBB Projected Revenue ²	\$	178,653
Total FY 15-16 MBB Funds Available ³	\$	214,466

Box 1 Notes

1. Auto populated from Table 1 End of Year Fund Balance

2. Projected FY 15-16 Measure BB Revenue as of 5/21/15.

3. Funds available to allocate to FY 15-16 planned and/or reserves categories.

			BOX 2								
FY 15-16 Allo	DCa	ation Su	mmary of	Available	MBB Fund	ls					
Category	F	FY 15-16	FY 16-17	FY 17-18	FY 18-19		TOTAL				
Planned Projects	\$	108,466				\$	108,466		%	Max. %	Allocation
FY 16-19 Capital Reserve	\$	-	\$-	\$-	\$-	\$	-	Max. Allocation	Allocated	Allowed	under max.?
Operations Reserve	\$	89,000				\$	89,000	\$ 89,327	50%	50%	TRUE
Undesignated Reserve	\$	17,000				\$	17,000	\$ 17,865	10%	10%	TRUE
TOTAL Measure BB	\$	214,466	\$-	\$-	\$-	\$	214,466	Total amount must equ	al Box 1. See Box	: 3a.	

SECTION 1: ANNUAL PLANNED PROJECTS (UNRESERVED FUNDS)

PLANNED PROJECTS

			BOX 3		
	Local	FY 15-16 PLANNED F	Planned Expenditures	Governing Board	
Index No.	Project No.	Project Name	FY 15-16	Approved?	Describe Project Status as of June 30, 2015.
1	9161103	Complete Streets - Paratransit	\$ 108,466	Yes	Newly budgeted item, will start July 2015.
	TOTAL FY 1 PLANNED PR		\$ 108,466		

SEC	TION 2:	CAPITAL FUND RESER	VE						
			BOX 4						BOX 4a
			CAPITAL FUND RESE	RVE				CAPITAL FUND RESERVE	
			FY 15-16 through FY 1	8-19					Project Status
	Local								1) Describe project status as of June 30, 2015.
No.	ID No.	Project Name	Reserve Window	FY 15-16	FY 16-17	FY 17-18	FY 18-19		
1			FY 16-19 Window	\$ -	\$-	\$-	\$ -		
								_	
				Summa	ry of Capital Fu	nd Reserve - FY	14-15 through F	Y 18-19	

	Summa	Summary of Capital Fund Reserve - FY 14-15 through FY 18-19									
	FY 15-16	FY 16-17	FY 17-18	FY 18-19	Total						
FY 16-19 Window	\$-	\$-	\$-	\$-	\$-						

SECTION 3:OPERATIONS FUND RESERVE

The Operation Fund Reserve may be established to address operational fluctuations. Maximum 50% of annual revenue.

Directions

To establish a new annual undesignated reserve, complete Box 9.

BOX 5 FY 15-16 OPERATIONS FUND RESERVE FY 15-16 Operations Fund Reserve \$

SECTION 4:UNDESIGNATED FUND RESERVE

The Undesignated Fund Reserve may be established to address undefined transportation needs. Maximum 10% of annual revenue.

Directions

To establish a new annual undesignated reserve, complete Box 11.



BO	X 2a		
MBB FY 15-16 Allocation	Verification	All funds available	Remaining amount must reflect ZERO to indicate identification of all
BOX 1: Available Funds	\$ 214,466		available Measure BB funds. +/- \$1 differences acceptable.
BOX 2: Allocated Funds	\$ 214,466	Allocated ?	
Remaining Amount	\$-	TRUE	

89,000 17,000

AUTOPOPULATED TRACKING SUMMARY

Paratransit Program

1. Capital Fund Reserves

This summary is automatically populated from Table 3 to capture the status of the Capital Fund Reserve Windows, expenditures, and balances.

MI	EASURE B Ca	pital F	Fund Reserve S	ummary	/																		
Ž	Original Reserve		nal Reserve FY 12/13		FY 13/14		FY 14/15		FY 15/16		FY 16/17		FY 18/19		FY 19/20		Origi	nal Amount	E	Expended	R	emaining	
b		Comr	mitment		.2/13	-1 13/14			4/13	Г	1 15/10	Г	1 10/17	F1.	10/15		19/20	Ungi			To Date		Balance
Ň	FY 13-16	\$	-	\$	-	\$	-	\$	-	\$	-					-		\$	-	\$	-	\$	-
Ze I	FY 14-17	\$	-			\$	-	\$	-	\$	-	\$	-					\$	-	\$	-	\$	-
esel	FY 15-18	\$	100,000					\$	-	\$	100,000	\$	-	\$	-			\$	100,000	\$	-	\$	100,000
Å	FY 16-19	\$	-							\$	-	\$	-	\$	-	\$	-	\$	-	\$	-	\$	-

Μ	EASURE BB (SURE BB Capital Fund Reserve Summary													
Serve		Original Reserve Commitment	FY 12/13	FY 13/14	FY 14/15	FY 15/16	FY 16/17	FY 18/19	FY 19/20	Original Amount	Expended To Date	Remaining Balance			
Å	FY 16-19	\$ -			-	\$ -	\$ -	\$ -	\$ -	\$ -	\$ -	\$ -			

2. Overall Implementation Plan

Provides a summary of Measure B and BB allocations - comprised of End-of Year Fund balances + Projected Annual Revenue.

То	Total Measure B Implementation Plan Summary												
Category	FY 1	5-16	FY 16-17	FY 17-18	FY 18-19	-	TOTAL						
Planned Projects	\$	161,742				\$	161,742						
FY 13-16 Capital Reserve	\$	-				\$	-						
FY 14-17 Capital Reserve	\$	-	\$-			\$	-						
FY 15-18 Capital Reserve	\$	100,000	\$-	\$-		\$	100,000						
FY 16-19 Capital Reserve	\$	-	\$-	\$-	\$-	\$	-						
Operations Reserve	\$	86,000				\$	86,000						
Undesignated Reserve	\$	17,000				\$	17,000						
TOTAL Measure B	\$ 3	364,742	\$-	\$-	\$-	\$	364,742						

Tot	Total Measure BB Implementation Plan Summary									
Category		FY 15-16		FY 16-17		FY 17-18		FY 18-19		TOTAL
Planned Projects	\$	108,466							\$	108,466
FY 16-19 Capital Reserve	\$	-	\$		\$	-	\$	-	\$	-
Operations Reserve	\$	89,000							\$	89,000
Undesignated Reserve	\$	17,000							\$	17,000
TOTAL Measure BB	\$	214,466	\$	-	\$	-	\$	-	\$	214,466

Measure B Expenditures Across All Programs FY 14-15 Report Card

Measure B								
FY 14-15 Planned Projects								
Program	Plan	ned Expenditures FY 14-15	Actual Expenditures FY 14-15			Unspent Amount FY 14-15	Unspent Percentage	
Bicycle and Pedestrian	\$	-	\$	-	\$	-	-	
Local Streets and Roads	\$	-	\$	-	\$	-	-	
Paratransit	\$	117,591	\$	131,991	\$	(14,400)	-12%	
	Totals: \$	117,591	\$	131,991	\$	(14,400)	-12%	

Is the agency's unspent balance less than 30%? TRUE