MEASURE B AND MEASURE BB

Annual Program Compliance Report

Reporting Fiscal Year 2014-2015

AGENCY CONTACT INFORMATION

Agency Name:	San Joaquin Regional Rail Commission (SJRRC-ACE)
Date:	1/8/2016 (Revised Feb.19.15)
Primary Point of C	ontact
Name:	Robert Schiffler
Title:	Controller
Phone:	(209) 944-6227
Email:	bob@acerail.com

Agency's Certification of True and Accurate Reporting by Submission

By submitting this Compliance Report to the Alameda County Transportation Commission, the submitting agency certifies the compliance information reported is true and complete to the best of their knowledge, and the dollar figures in the agency's Audited Financial Statement <u>matches exactly</u> to the revenues and expenditures reported herein.

Program Compliance Report Structure

This Reporting Form is broken into the following sections for the Measure B and BB Direct Local Distribution Programs applicable to the recipient agency.

- * Cover Agency Contact
- * General Compliance Reporting
- * Table 1 Revenue and Expenditures
- * Table 2 Detailed Summary of Expenditures and Accomplishments
- * Table 3 Annual Implementation Plan and Fund Reserves
- * Measure B/BB Tracking Summary (auto populated from Table 3)
- * FY 14-15 Expenditure Summary (auto populated from Table 3)

Intentionally Left Blank

Transit Direct Local Distribution Program Reporting Period - Fiscal Year 2014-15

	GENERAL COMPLIANCE REPORTING												
Ρu	iblicity Requirements												
	Complete the questions below. Attach a copy of the a	article, example ph	otos of posted signage, and website printouts.										
				Yes/No									
1.	Did your agency publish an article highlighting Meas	sure B/BB funded a	Activities? Measure B	Yes									
			Measure BB	No									
	List Publication(s) and Date of Publication	Measure B or BB?	If no article was published, explain below.										
	http://www.alamedactc.org/files/managed/Document/13	Measure B	Updated for 15/16 will include BB language.										
	Updated for 15/16 will include BB language.	Measure BB											
				Yes/No									
2.	Did your agency publish an website information high	hlighting Measure	B/BB funded activities? Measure B	Yes									
			Measure BB	Yes									
		Measure B or BB?	If no website information published, explain below	Ι.									
	www.acerail.com	Measure B	N/A										
	http://www.acerail.com/About/Public-Projects/Funding-P	Both											
•				Yes/No									
3.	Did your agency post signage highlighting Measure E	3/BB funded activit		Yes									
			Measure BB	Yes									
	Estimated # of Massura B Signa Destad	20	Estimated # of Massure DD Signs Dested	20									
	Estimated # of Measure B Signs Posted	30	Estimated # of Measure BB Signs Posted	30									
	Project(s) associated with signage.		If no signage posted, explain below.										
	Ongoing ACE Service		N/A										

Transit Direct Local Distribution Program Reporting Period - Fiscal Year 2014-15

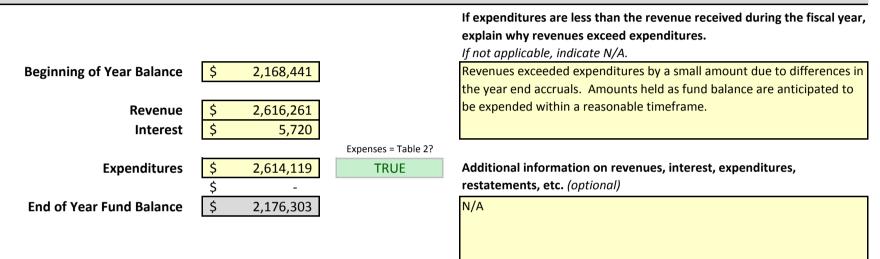
TABLE 1: REVENUE AND EXPENDITURES

Complete the questions below based on the Measure B and BB Audited Financial Statements.

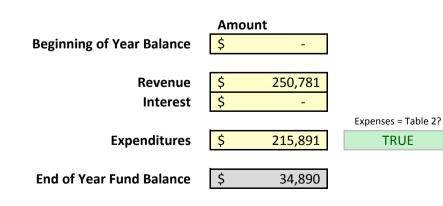
- All values must correspond to your Audited Financial Statements.

- Expenditures must match the total expenditures calculated on Table 2 and 3 for the fiscal year.

MEASURE B



MEASURE BB



If expenditures are less than the revenue received during the fiscal year, explain why revenues exceed expenditures.

If not applicable, indicate N/A.

Revenues for Measure BB were not projected as there were only 3 months of distributions. Amounts held as fund balance are anticipated to be expended within a reasonable timeframe.

Additional information on revenues, interest, expenditures, restatements, etc. (optional)

N/A

Transit Direct Local Distribution Program Reporting Period - Fiscal Year 2014-15

TABLE 2: DETAILED SUMMARY OF EXPENDITURES AND ACCOMPLISHMENTS

Provide a detailed summary of Measure B and BB Expenditures for the reporting fiscal year.

- Expenditure total must correspond to your Audited Financial Statements.

- Expenditures must match the total expenditures reported on Table 1 and 3 for the fiscal year.

No.	Project Category (Drop-down Menu)	Pridse	Project Type (Drop-down Menu)	Project Name	Project Description/Benefits	Quantity Completed in FY 14-15	Units for Quantity (Drop-down Menu)	Additional description on units or	Measure B DLD Expenditures	Measure BB DLD Expenditures	Governing Board Approved?
1	Rail	Operations	Operations	ACE Service Operations	Provide Passenger Rail Service from Alameda County to Santa Clara and San Joaquin Counties	1,208,067 Passengers	Number of People/Passengers	The reported number is from total boardings on the entire route. Boardings for the Alameda stations are as follows: Vasco - 55,206 Livermore -61,512 Pleasanton - 195,179 Fremont - 108,570 Total - 420,467	\$ 2,578,046	\$ 215,891	Yes
2	Rail	Maintenance	Other	Maintenance of Alameda County stations.	Grounds keeping and clean up of Alameda Co. Stations	3	Other (describe in Column J)	3 Stations, Vasco, Livermore, Pleasanton	\$ 10,000	\$ -	Yes
3	Rail	Other	Other	Administrative fee	Administrative services provided by ACCMA (ACTC)	1	Other (describe in Column J)	As invoiced by ACTC. Invoice is for attendance of the ACE Service board meetings and all associated service fees.	\$ 26,073	\$ -	Yes
		-	-	•	·			TOTAL	\$ 2,614,119		
								Match to Table 1?	TRUE	TRUE	

Transit Direct Local Distribution Program

Reporting Period - Fiscal Year 2014-15

TABLE 3a: MEASURE B ANNUAL IMPLEMENTATION PLAN AND FUND RESERVES

There are FOUR Sections on this worksheet. Note the Dashboard Summary Box 1-3 are auto populated for reference/evaluation purposes; based on information inputted in Box 4-11.

- 1. Complete the EVEN Boxes first (starting with Box 4) with the fiscal year's expenditures, and then proceed to the ODD Boxes.
- 2. In the EVEN Numbered Boxes, enter the FY 14-15 Actual Expenditures that occurred.
- 3. In the ODD Numbered Boxes, demonstrate the use of total available funds (Box 1, Total Funds Available in PURPLE) to proposed planned and reserve projects/categories.

MEASURE B DASHBOARD SUMMARY - Boxes 1-3 are Auto populated Reference Tables based on reported information from Box 4-11. Do not modify or input information in Boxes 1-3.

BOX 1		
MB Funds Available for FY 15-16 A	llc	ocation
FY 14-15 MB End of Year Fund Balance (From Table 1)	\$	2,176,303
FY 14-15 Summary of End of Year Balance		
FY 14-15 Planned Project Balance ¹	\$	9,681
FY 13-16 Capital Reserve Window Balance ²	\$	-
FY 14-17 Capital Reserve Window Balance ²	\$	-
FY 15-18 Capital Reserve Window Balance ²	\$	-
FY 14-15 Operations Reserve Balance ³	\$	1,809,791
FY 14-15 Undesignated Reserve Balance ⁴	\$	251,683
FY 14/15 Actual vs. Projected Revenue ⁵	\$	105,150
Sub-total ⁶	\$	2,176,305
Subtract FY 13-16 Capital Reserve Commitment	\$	-
Subtract FY 14-17 Capital Reserve Commitment	\$	-
Subtract FY 15-18 Capital Reserve Commitment	\$	-
FY 14-15 Uncommitted Rollover Balance	\$	2,176,305
FY 15-16 MB Projected Revenue	\$	2,664,880
Total FY 15-16 MB Funds Available ⁷	\$	4,841,185

	BOX 2a													
FY 14-15 MB Planned vs. Actual Expenditures														
		Planned	Actual		Unspent	% Unspent								
Planned	\$	2,623,800	\$	2,614,119	\$	9,681	0%							
FY 13-16 Cap	\$	-	\$	-	\$	-	-							
FY 14-17 Cap	\$	-	\$	-	\$	-	-							
FY 15-18 Cap	\$	-	\$	-	\$	-	-							
Operations	\$	1,809,791	\$	-	\$	1,809,791	100%							
Undesignated	\$	251,683	\$	-	\$	251,683	100%							

	BOX 2b													
	CAPITAL RESERVE TRACKING REALLOCATION VERIFICATION TOOL													
	Original Expended Amount To Amount Remaining										window			
Window	Alloc	ation ¹	FY :	14-15	All	ocate ²	Allo	cated ³	to A	llocate ⁴	allocated?			
FY 13-16	\$	-	\$	-	\$	-	\$	-	\$	-	TRUE			
FY 14-17	\$	-	\$	-	\$	-	\$	-	\$	-	TRUE			
FY 15-18	\$	-	Ś	-	\$	-	\$	-	Ś	-	TRUE			

Box 2b Notes

1. Original identified is the amount set in prior year's compliance report.

2. Unspent fund balance originally committed to the reserves that must be reallocated within the respective reserve windows. 3. Amount re-identified by recipient in the Capital Reserve Box 6 and 7.

4. Remaining amount should be zero to indicate identification of all originally identified Capital Reserve Funds. +/- \$1 differences acceptable.

Box 1 Notes

1. Auto populated from Box 4's Balance, only shows positive balances.

2. Last Year's identified Capital Reserve commitment subtract FY 14/15 Expenditures.

3. Auto populated from Box 8's Operation Balance.

4. Auto populated from Box 10's Undesignated Balance.

5. Amount is Actual Distributions/interest subtract Last Year's provided revenue projections.

6. Sub-total Balance should match FY 14-15 Ending Balance, noted in the top of Box 1. Box will turn GREEN if true. 7. Funds available (not previously committed in a Capital Fund Reserve) to allocate to FY 15-16 planned and/or reserves categories (ODD Numbered Boxes).

			BOX 4 PLANNED PROJECTS (ui Y 14-15 PLANNED VS ACT	nreserved funds)						FY 15-16 PLANNED	BOX 5 PROJECTS (unre.	served funds)	
No.	Local ID No.	Project Name	Planned Expenditures FY 14-15	Actual Expenditures FY 14-15	Unspent Balance	Unspent Percent	Provide an explanation for positive or negative fund balances.	Index No.	Local Project No.	Project Name	Planned Expenditures FY 15-16	Governing Board Approved?	Describe Project Status as of Ju 30, 2015.
1	N/A	Operations and Maintenance of ACE Transit FY 14-15	\$ 2,593,800	\$ 2,578,046	\$ 15,754	1%	To reflect in the change in ACE budget and approved baseline service plan.	1		Operations and Maintenance of ACE Trains FY 15-16	\$ 2,901,000	Yes	Ongoing maintenance, cleaning, improvements and operation of rail train sets. This amount increases every year by the Consumer Price Index (CPI) applied to the prior year authorized amount. Includes CPI increase. This amount is governed b the Cooperative Services Agreemen between SJRRC, ACTC (formerly ACCMA) and SCVTA and approved in the Baseline Service Plan.
2	N/A	Maintenance of Alameda County Stations FY 14-15	\$ 10,000	\$ 10,000	\$-	-	Expended funds as planned	2	N/A	Maintenance of Alameda County Stations FY 15-16	\$ 10,000	Yes	Station Maintenance contribution the four Alameda County Stations (Vasco, Livermore, Pleasanton and Fremont) as per Base Line Service Plan.
3	N/A	Alameda CTC Administration Fee FY 14-15	\$ 20,000	\$ 26,073	\$ (6,073)	-	Difference of amount budgeted and bill received from ACTC. Overage was approved for payment.	3	N/A	ACTC Administrative Fees FY 15-16	\$ 30,000	Yes	Per contractual agreement, amoun charged by ACTC for staff time and resources administering Measure B funds. Invoices include billings for attendance of the ACE Service boar meetings, legal fees and administrative support services.
4					\$-	-		4	N/A	Capital Expenditures for ACE	\$ 311,257	Yes	Reprogramming of Operations Reserve balance to Capital for the 2 16 and 16-17 fiscal years.

PLANNED VS ACTUAL EXPENDITURES

FY 15-16 Alle	ocation Su								
Category	FY 15-16	FY 16-17	FY 17-18	FY 18-19	TOTAL				
Planned Projects	\$ 3,252,257				\$ 3,252,257		%	Max. %	Allocation
FY 16-19 Capital Reserve	\$-	\$-	\$-	\$-	\$ -	Max. Allocation	Allocated	Allowed	under max.?
Operations Reserve	\$ 1,322,440				\$ 1,322,440	\$ 1,332,440	50%	50%	TRUE
Undesignated Reserve	\$ 266,488				\$ 266,488	\$ 266,488	10%	10%	TRUE
TOTAL Measure B	\$ 4,841,185	\$-	\$-	\$-	\$ 4,841,185	Total amount must equ	ial Box 1. See Bo	x 3a.	

BC			
MB FY 15-16 Allocation	Ve	rification	All funds available
BOX 1: Available Funds	\$	4,841,185	for FY 15-16
BOX 3: Allocated Funds	\$	4,841,185	Allocated ?
Remaining Amount	\$	-	TRUE
			6 11 11 11

Remaining amount must reflect ZERO to indicate identification of all available Measure B funds. +/- \$1 differences acceptable.

PLANNED PROJECTS

		FY 14-	BOX 6 CAPITAL FUND RESERVE 15 PLANNED VS ACTUAL EXPENDITURES								CAPIT <i>A</i> FY 15-10	
				Planned	Actu	ıal						
	Local			Expenditures	Expenditures Unspent							
No.	ID No.	Project Name	Reserve Window	FY 14-15	FY 14	FY 14-15		ince	FY 1	5-16	FY 16-1	17
			FY 13-16 Window		\$	-	\$	-	\$	-		
1	N/A	ACE Capital Expanditures	FY 14-17 Window		\$	-	\$	-	\$	-	\$	-
T	IN/A	ACE Capital Expenditures	FY 15-18 Window		\$	-	\$	-	\$	-	\$	- 9
			FY 16-19 Window						\$	-	\$	- 9
			Total	\$-	\$	-	\$	-	\$	-	\$	- <

Planned

FY 14-15

\$ 1,809,791 \$

\$ 251,683 \$

Actual

FY 14-15

-

Operations Expenditures

Summary of Capital Fund Reserve - Funds Used and Identified from FY 14-15 through FY 18-19											
Window	FY 14-15		FY 15-16	FY 16-1	7	FY 17-18		FY 18-19			
FY 13-16	\$-	Ç	\$-						\$		
FY 14-17	\$-	Ç	\$-	\$	-				\$		
FY 15-18	\$-	Ç	\$-	\$	-	\$-			\$		
FY 16-19		Ç	\$-	\$	-	\$ -	\$	-	\$		
Total	\$-	ļ	\$-	\$	-	\$-	\$	-	\$		

BOX 8 FY 14-15 OPERATIONS FUND RESERVE

PLANNED VS ACTUAL EXPENDITURES

SECTION 3: OPERATIONS FUND RESERVE

The Operation Fund Reserve may be established to address operational

fluctuations. Maximum 50% of annual revenue.

Directions

For previously identified Operations Fund Reserve, funds should be use only after balances in the Planned Projects (Box 4) have been exhausted. Thereafter, if the agency needs to use this reserve, then withdraw expenses in Box 8 and report use in Box 4.

To establish a new annual undesignated reserve, complete Box 9.

SECTION 4: UNDESIGNATED FUND RESERV	Έ
-------------------------------------	---

The Undesignated Fund Reserve may be established to address undefined transportation needs. Maximum 10% of annual revenue.

Directions

For previously identified Undesignated Fund Reserves, funds should be use only after balances in the Planned Projects (Box 4) have been exhausted. Thereafter, if the agency needs to use this reserve, then withdraw expenses in Box 8 and report use in Box 4.

To establish a new annual undesignated reserve, complete Box 11.

BOX 10										
		U	INDESIGNATE	D FUND RESERVE						
		FY 14-15	PLANNED VS	ACTUAL EXPENDITURES						
Planned	Actual									
Undesignated	Expenditures	Unspent	Unspent	Describe reason for fund balance & any funds reallocat						
FY 14-15	FY 14-15	Balance	Percent	and used for Box 4 activities.						
				Not required in EV $14/15$ Amounts will be reprogrammed for						


100%

\$ 251,683

\$ 1,809,791 100%

Unspent

Balance



4-15 OPERAT	OX 8 IONS FUND RESERVE 'UAL EXPENDITURES	BOX 9 FY 15-16 OPERATIONS FUND RESERVE						
Unspent Percent	Describe reason for fund balance & any funds reallocated and used for Box 4 activities.	FY 15-16 Operations Fund Reserve	\$ 1,322					
	Not required in FY 14/15. Amounts will be reprogrammed for							

Not required in FY 14/15. Amounts Not required in FY 14/15. Amounts will be reprogrammed for Capital Expenditures requirements in 15-16 as outlined in Box 5.

	BOX 11 FY 15-16 UNDESIGNATED FUND RESE	ERVE
cated	FY 15-16 Undesignated Fund Reserve	\$ 266,488

Not required in FY 14/15. Amounts will be reprogrammed for Capital Expenditures requirements in 15-16 as outlined in Box 5. **Transit Direct Local Distribution Program**

Reporting Period - Fiscal Year 2014-15

TABLE 3b: MEASURE BB ANNUAL IMPLEMENTATION PLAN AND FUND RESERVES

There are FOUR Sections on this worksheet. Note the Dashboard Summary Box 1-2 are auto populated for reference/evaluation purposes; based on information inputted in Box 3-6. 1. Starting with Box 4, demonstrate the use of total available funds (Box 1, Total Funds Available in PURPLE) to proposed planned and reserve projects/categories.

MEASURE BB DASHBOARD SUMMARY - Boxes 1-3 are Auto populated Reference Tables based on reported information from Box 4-11. Do not modify or input information in Boxes 1-3.

BOX 1										
MBB Funds Available for FY 15-16 Allocation										
FY 14-15 MBB End of Year Fund Balance ¹	\$	34,890								
FY 15-16 MBB Projected Revenue ²	\$	1,283,040								
Total FY 15-16 MBB Funds Available ³	\$	1,317,930								

Box 1 Notes

1. Auto populated from Table 1 End of Year Fund Balance

2. Projected FY 15-16 Measure BB Revenue as of 5/21/15.

3. Funds available to allocate to FY 15-16 planned and/or reserves categories.

FY 15-16 All	ocation Su									
Category	FY 15-16	FY 16-17	FY 17-18	FY 18-19	TOTAL					
Planned Projects	\$ 1,317,930				\$ 1,317,930			%	Max. %	Allocation
FY 16-19 Capital Reserve	\$-	\$-	\$-	\$-	\$ -	Max. Allocat	ion	Allocated	Allowed	under max.?
Operations Reserve	\$-				\$ -	\$ 641,5	520	0%	50%	TRUE
Undesignated Reserve	\$-				\$ -	\$ 128,3	304	0%	10%	TRUE
TOTAL Measure BB	\$ 1,317,930	\$-	\$-	\$-	\$ 1,317,930	Total amount mus	t equa	al Box 1. See Box	За.	

SECTION 1: ANNUAL PLANNED PROJECTS (UNRESERVED FUNDS)

	BOX 3 FY 15-16 PLANNED PROJECTS (unreserved funds)													
Index No.	Local Project No.	Project Name	Planned Expenditures FY 15-16	Governing Board Approved?	Describe Project Status as of June 30, 2015.									
1	N/A	Operations and Maintenance of ACE	\$ 1,317,930	Yes	Ongoing, will be reprogrammed to Capital as outlined in Table 3a Box 7b.									
Г	TOTAL FY 1 PLANNED PR		\$ 1,317,930											

	BO	X 2	la							
MBB FY 15-16 A	MBB FY 15-16 Allocation Verification									
BOX 1: Availab	le Funds	\$	1,317,930	for FY 15-16	а					
BOX 2: Allocate	ed Funds	\$	1,317,930	Allocated ?						
Remaining	Amount	\$	-	TRUE						

Remaining amount must reflect ZERO to indicate identification of all available Measure BB funds. +/- \$1 differences acceptable.

SECTION 2: CAPITAL FUND RESERVE

			BOX 4												
	CAPITAL FUND RESERVE														
	FY 15-16 through FY 18-19														
	Local														
No.	ID No.	Project Name	Reserve Window	FY 15-16	FY 16-17	FY 17-18	FY 18-19								
1			FY 16-19 Window	\$-	\$ -	\$-	\$ -								

FY 14-15 through FY 18-19 Reserve FY 15-16 FY 16-17 FY 17-18 FY 18-19 Total FY 16-19 Window \$ - \$ \$ \$ ----

SECTION 3:OPERATIONS FUND RESERVE

The Operation Fund Reserve may be established to address operational fluctuations. Maximum 50% of annual revenue.

Directions

To establish a new annual undesignated reserve, complete Box 9.

BOX 5 FY 15-16 OPERATIONS FUND RESERV	F
FT 15-10 OPERATIONS FOND RESERVE	-
EV 45 46 One metions Fried Decomes	

BOX 6

FY 15-16 Operations Fund Reserve

SECTION 4:UNDESIGNATED FUND RESERVE

The Undesignated Fund Reserve may be established to address undefined transportation needs. Maximum 10% of annual revenue.

Directions

To establish a new annual undesignated reserve, complete Box 11.

FY 15-16 UNDESIGNATED FUND RESERVE FY 15-16 Undesignated Fund Reserve

	BOX 4a	
	CAPITAL FUND RESERVE	
	Project Status	
oject status as of June 30, 2015.		

1

AUTOPOPULATED TRACKING SUMMARY

Transit Program

1. Capital Fund Reserves

This summary is automatically populated from Table 3 to capture the status of the Capital Fund Reserve Windows, expenditures, and balances.

Μ	MEASURE B Capital Fund Reserve Summary																			
Ž	Original Reserve Commitment		FY 12/13	EV	FY 13/14		FY 14/15		15/16	EV	16/17	EV 1	0/10	FY 19/20	Original		Expended		Remaining	
þ			ment	FT 12/15	FY 15/14		FT 14/15		FY 15/16		FY 16/17		FY 18/19		FT 19/20	Amount		To Date		Balance
Ī	FY 13-16	\$	-	\$ -	\$	-	\$	-	\$	-					-	\$ -	\$	-	\$	-
Ş	FY 14-17	\$	-		\$	-	\$	-	\$	-	\$	-				\$ -	\$	-	\$	-
esel	FY 15-18	\$	-				\$	-	\$	-	\$	-	\$	-		\$ -	\$	-	\$	-
Å	FY 16-19	\$	-						\$	-	\$	-	\$	-	\$.	\$ -	\$	-	\$	-

Μ	EASURE BB (Capital Fund Reserve	e Summary									
serve		Original Reserve Commitment	FY 12/13	FY 13/14	FY 14/15	FY 15/16	FY 16/17	FY 18/19	FY 19/20	Original Amount	Expended To Date	Remaining Balance
Re	FY 16-19	\$-				\$-	\$-	\$-	\$-	\$-	\$-	\$-

2. Overall Implementation Plan

Provides a summary of Measure B and BB allocations - comprised of End-of Year Fund balances + Projected Annual Revenue.

То	tal	Measure B	Implei	nentat	tion Plan Sum	nmary	
Category		FY 15-16	FY 1	6-17	FY 17-18	FY 18-19	TOTAL
Planned Projects	\$	3,252,257					\$ 3,252,257
FY 13-16 Capital Reserve	\$	-					\$ -
FY 14-17 Capital Reserve	\$	-	\$	-			\$ -
FY 15-18 Capital Reserve	\$	-	\$	-	\$-		\$ -
FY 16-19 Capital Reserve	\$	-	\$	-	\$-	\$-	\$ -
Operations Reserve	\$	1,322,440					\$ 1,322,440
Undesignated Reserve	\$	266,488					\$ 266,488
TOTAL Measure B	\$	4,841,185	\$	-	\$-	\$-	\$ 4,841,185

Total Measure BB Implementation Plan Summary									
Category		FY 15-16	FY 16-17	FY 17-18	FY 18-19		TOTAL		
Planned Projects	\$	1,317,930				\$	1,317,930		
FY 16-19 Capital Reserve	\$	-	\$ -	\$-	\$-	\$	-		
Operations Reserve	\$	-				\$	-		
Undesignated Reserve	\$	-				\$	-		
TOTAL Measure BB	\$	1,317,930	\$-	\$-	\$-	\$	1,317,930		

Measure B Expenditures Across All Programs FY 14-15 Report Card

	Planned Expenditures			Actual Expenditures		Unspent Amount	Unspent	
FY 14-15		15	FY 14-15			FY 14-15	Percentage	
	\$	2,623,800	\$	2,614,119	\$	9,681	0%	
Totals:	\$	2,623,800	\$	2,614,119	\$	9,681	0%	
	Totals:	FY 14 -\$	FY 14-15 \$ 2,623,800	FY 14-15 I \$ 2,623,800 \$	FY 14-15 FY 14-15 \$ 2,623,800 \$ 2,614,119	FY 14-15 FY 14-15 \$ 2,623,800 \$ 2,614,119 \$	FY 14-15 FY 14-15 FY 14-15 \$ 2,623,800 \$ 2,614,119 \$ 9,681	

Is the agency's unspent balance less than 30%? TRUE