Measure B Expenditures Across All Programs FY 13-14 Report Card

Alameda County

FY 13-14 Planned Projects

	Plani	ned Expenditures	A	ctual Expenditures	Unspent Amount	Unspent
Program		FY 13-14		FY 13-14	FY 13-14	Percentage
Bicycle and Pedestrian	\$	-	\$	-	\$ -	-
Local Streets and Roads (Local Transportation)	\$	-	\$	-	\$ -	-
Totals	: \$	-	\$	-	\$ -	-

FY 13-14 Capital Fund Reserve (FY 13-16 Capital Reserve Window)

	Planned		Α	ctual Expenditures	Unspent Amount	Unspent	
Program		FY 13-14		FY 13-14	FY 13-14	Perc	entage
Bicycle and Pedestrian	\$	460,919	\$	460,919	\$ -		-
Local Streets and Roads (Local Transportation)	\$	-	\$	-	\$ -		-
Totals	: \$	460,919	\$	460,919	\$ -		-

FY 13-14 Capital Fund Reserve (FY 14-17 Capital Reserve Window)

Program		Planned FY 13-14	Ac	tual Expenditures FY 13-14	Unspent Amount FY 13-14	Unspent Percentage
Program					FT 13-14	
Bicycle and Pedestrian	\$	414,098	\$	99,845	\$ 314,253	76%
Local Streets and Roads (Local Transportation)	\$	1,818,830	\$	137,860	\$ 1,680,970	92%
Totals	: \$	2,232,928	\$	237,705	\$ 1,995,223	89%

FY 13-14 Operations Fund Reserve

Program	Planned FY 13-14	Α	ctual Expenditures FY 13-14	Unspent Amount FY 13-14	Unspent Percentage
Bicycle and Pedestrian	\$ -	\$	-	\$ -	-
Local Streets and Roads (Local Transportation)	\$ 690,980	\$	731,840	\$ (40,860)	-
Totals:	\$ 690,980	\$	731,840	\$ (40,860)	-

FY 13-14 Undesignated Fund Reserve

		Planned	Actual Expenditures			Unspent Amount	Unspent
Program		FY 13-14		FY 13-14		FY 13-14	Percentage
Bicycle and Pedestrian	\$	30,293	\$	9,779	\$	20,514	68%
Local Streets and Roads (Local Transportation)	\$	167,729	\$	3,754	\$	163,975	98%
Totals	: \$	198,022	\$	13,533	\$	184,489	93%



TABLE 1 **BICYCLE AND PEDESTRIAN PROGRAM Measure B Revenues and Expenditures**

Grant Fund

expenditures.

Column M.

This includes Measure B

Bicycle/Pedestrian grant

1 must match with Table 2

Dollar figures entered into Table Column N.

AGENCY NAME :	Alameda County
DATE :	9/17/2014

Y 13-14 IB Direct Local istribution Program evenue S 413,712 he bottom right are and Table 2 (corresponding re accurate reporting. These	FY 13-14 MB Interest Total from Table 1: Total from Table 2: MB Interest: Value is the MB Interest earned	FY 13-14 MB Direct Local Distribution Program Expenditures (Must match Table 2: Column L) \$ 570,543 \$ 570,543	FY 13-14 End of Year MB Fund Balance \$ 351,729
Y 13-14 IB Direct Local istribution Program evenue A13,712 the bottom right are and Table 2 (corresponding) re accurate reporting. These IB Direct Local Distribution rogram Revenue:	FY 13-14 MB Interest \$ 1,877 Total from Table 1: Total from Table 2:	FY 13-14 MB Direct Local Distribution Program Expenditures (Must match Table 2: Column L) \$ 570,543 \$ 570,543 \$ 570,543	FY 13-14 End of Year MB Fund Balance
Alb Direct Local istribution Program evenue 413,712 he bottom right are and Table 2 (corresponding re accurate reporting. These	MB Interest \$ 1,877 Total from Table 1: Total from Table 2: MB Interest:	Distribution Program Expenditures (Must match Table 2: Column L) \$ 570,543 \$ 570,543 \$ 570,543	End of Year MB Fund Balance
he bottom right are and Table 2 (corresponding re accurate reporting. These B Direct Local Distribution rogram Revenue:	Total from Table 1: Total from Table 2: MB Interest:	\$ 570,543 \$ 570,543	\$ 351,729
and Table 2 (corresponding re accurate reporting. These B Direct Local Distribution regram Revenue:	Total from Table 2: MB Interest:	\$ 570,543	
ogram Revenue:		MB Expenditures:	
ogram Revenue:		MB Expenditures:	
alue is the actual MB revenues or FY 13-14.		Value must match the agency's audited financial statement AND total sum of MB Direct Local Distribution Program expenditures calculated on Table 2: Column L.	
e the Box Below to clarify	revenues and expenditures	5.	
ır	FY 13-14.		FY 13-14. total sum of MB Direct Local Distribution Program expenditures calculated on

Column F	Column G	Column H
Other I	Measure B Funds F	Y 13-14
Other MB Expenditures	Other MB from	
Countywide Discretionary	Local Streets and Roads Direct	
Grant Fund	Local Distribution Program	
(Must match Table 2: Column	Expenditures	
M)	(Must match Table 2: Column N)	Total Other MB Expenditures
\$ -	\$ -	\$ -
\$ -	\$ -	
\$ -	\$ -	

Other Measure B Discretionary Other Measure B: Local Streets & Roads

Column G	Column H	Column I	Column J
Measure B Funds F	Y 13-14	Non-Measure B Fur	nds FY 13-14
		List the specific types of non-Measure	B Funding.*
Other MB from Local Streets and Roads Direct Local Distribution Program Expenditures (Must match Table 2: Column N) - \$ \$ -	Total Other MB Expenditures -	Non-MB Funding Source Vehicle Registration Fee Fund** Federal and State/Local	Non-MB Expenditures (Must match Table 2: Column O + P) \$ 804,790
Other Measure B: Local Streets & This includes expenditures from L Local Distribution Program funds projects. Dollar figures entered into Table : e Column N.	ocal Streets and Roads Direct used for Bicycle/Pedestrian		
Do not include Measure B Capital	Project Expenses.		
VERIFICATION CHECK: Values to t	he bottom right are automatically	Total Non-MB:	
	'Column O & P) to ensure accurate	Total Non-MB Table 1:	\$ 804,790
.,		Total Non-MB Table 2:	\$ 804,790

Non-Measure B Funding includes any non-Measure B funding sources such as state, federal, or local funding.

^{**}Report Vehicle Registration Fee (VRF) expenditures for Bike/Pedestrian Programs in this line. Inputted VRF values must match reported VRF expenditures in the VRF Local Streets and Road Compliance Reporting Form (completed separately) i.e. Table 2 (Column L).



BICYCLE AND PEDESTRIAN PROGRAM

Measure B Expenditures and Accomplishments (FY 2013-14)

AGENCY NAME : Alameda County

DATE: 9/17/2014

				Project Descri	iption			Status		[eliverables				Expenditu	res FY 13-14			Approva	ls and Plans
Inde	ex	Column A	Column B	Column C	Column D	Column E	Column F	Column G	Column H	Column I	Column J	Column K*	Column L**	Column M**	Column N**	Column O	Column P	Column Q	Column R	Column S
dex Local o. N	l Project ID Number	Project Category (Drop-down Menu)	Project Phase (Drop-down Menu)	Project Type (Drop-down Menu)	Project Name	Project Description	Project Benefits (describe project's benefit to the implementation area)	Project Status (at the end of FY 13-14) (Drop-down Menu)	Quantity Completed in FY 13-14	Units for Quantity n (Drop-down Menu)	Description (other details about unit or quantity)	Estimated Completed Quantity Funded by Measure B (auto calculates)	MB Bike/Ped Direct Local Distribution Program Expenditures	Other MB Bike/Ped Expenditures Countywide Discretionary Grant	Other MB Bike/Ped Expenditures From LSR Direct Local Distribution Program		Non-MB Funding Expenditures (federal & state grants, city/local funds, etc.)	Total Project Cost (L+M+N+O+P=Q) (auto calculates)	Did the Governing Board Approve this Project? (Drop-down Menu)	Is this Project in a Countywide Bicycle Pedestrian Plan, if s which one? (Drop-down Menu)
1 R	R26243	Pedestrian	Construction	Pedestrian Crossing	163rd & E14th St Traffic Signal	Improve pedestrian	Improve access for	Closed-Out in FY 13-14	0	Intersections		0	\$ 120,520)			\$ 30,333	\$ 150,853	Yes	Both Plans
				Improvements	020514	access	pedestrians													
2 R	R32089	Pedestrian	Construction	Sidewalks and Ramps	Ped Ramps 2206 092013	Pedestrian ramps	Improve access for pedestrians	Closed-Out in FY 13-14	0	Square Feet		0	\$ 15,386				\$ 10,006	\$ 25,392	Yes	Ped Plan
3 R	R32289	Bike and Ped	Project Completion/Closeout	Streetscape / Complete Streets (describe in Column E)	Lewelling Blvd 041713	New sidewalk constructio	<u>'</u>	Closed-Out in FY 13-14	0	Square Feet		0	\$ 685				\$ 31,953	\$ 32,638	Yes	Both Plans
4 R	R23373	Bike and Ped	Construction	Streetscape / Complete Streets (describe in Column E)	Grove Way SW Meekland to Western 2101) 050114	New sidewalk constructio	n Improve access for pedestrians & bicyclists	Closed-Out in FY 13-14	20,160	Square Feet		7400.607315	\$ 424,858	3			\$ 732,498	\$ 1,157,356	Yes	Both Plans
5		Pedestrian	Construction	Sidewalks and Ramps	Sidewalk Repair Program	Sidewalk Repairs	Sidewalk maintenance by property owners to reduce injuries & liabilities		68	Other (describe in Column J)	Properties	68	\$ 8,723	3			\$ -	\$ 8,723	Yes	Neither Plan
6		Bike and Ped	Other	Other (describe in Column E)	Measure B Audit Fees	Annual audit	Audit of fund expenditures	Continuing/Ongoing	1	Other (describe in Column J)	Audit	1	\$ 371				\$ -	\$ 371	Yes	Neither Plan
7																		\$ -		
8																		\$ -		
9																		\$ -		
11																		\$ - \$ -		
12																		\$ -		
13																		\$ -		
L4																		\$ -		
15																		\$ -		
L6																		\$ -		
17																		\$ -		
18 19										+								\$ -		
20																		\$ -		
21																		\$ -		
22																		\$ -		
23																		\$ -		
24																		\$ -		
25					 Show All Comments"). The document is se													Ş -		

* Column K: (Total Measure B Dollars Spent X Total Quantity) / Total Project Cost = Total Measure B-Funded Quantity

** Columns L-N: The dollar figures inputted must be consistent with your agency's Audited Financial Statements.

Bicycle	Scoping, Feasibility, Planning	Bike Parking	Initiated/Planning in FY 13-14	Bike Parking Spaces (indicate # of racks or lockers in Column J)	Yes	Bike Plan
Bike and Ped	Environmental	Bikeways (non-Class I)	Continuing/Ongoing	Intersections	No	Ped Plan
Pedestrian	PS&E	Bridges and Tunnels	Closed-Out in FY 13-14	Lane Miles		Both Plans
	Right-of-Way	Education and Promotion	Closing-Out in FY 14-15	Linear Feet		Neither Pla
	Construction	Master Plan		Number of People/Passengers		
	Maintenance	Multiuse Paths (Class I)		Number of One-way Unduplicated Trips		
	Operations	Pedestrian Crossing Improvements		Square Feet		
	Project Completion/Closeout	Safety Improvements		Vehicles Purchased		
	Other	Sidewalks and Ramps		Other (describe in Column J)		
		Signage and Wayfinding				
		Signals				
		Staffing				
		Streetscape / Complete Streets (describe in Column E)				
		Traffic Calming				
		Other (describe in Column E)				

Cell: C11 **Comment:** Project Category: Bicycle: Bicycle project. Bike/Pedestrian: Bicycle and pedestrian project. Pedestrian: Pedestrian project. Cell: D11 **Comment:** Project Phase: Scoping, Feasibility, Planning: Early capital project phases, such as project scoping, feasibility studies, and planning. Environmental: Preparation of environmental documents, such as those related to the California Environmental Quality Act (CEQA) or the National Environmental Policy Act (NEPA). Right-of-Way: Preparing documentation needed to secure or dispose of property rights for project. Plans, Specifications and Engineering (PS&E): Development of the preliminary engineering and engineering estimates. Construction: Construction of a new capital project, Maintenance: Maintenance, repairs, renovation, or upgrade of existing facility or infrastructure. Operations: Operations such as transit, which may include routine maintenance and procurement, or lease of vehicles/equipment; intelligent transportation systems; corridor system management or program administration. Project Completion/Closeout: Inspection/project acceptance, final invoicing, final reporting, and processes for closing out project. Other: Use if none of the above apply, and define the project phase by selecting Project Type (Column C) and describe the phase under Project Description (Column E). Comment: Project Type: Bike Parking: Bike racks and lockers, bike shelters, attended bike parking facilities, and bike parking infrastructure. Bikeways (non-Class I): Bike lanes (Class II), bike boulevards, side paths, bike routes (Class III), at-grade bike crossings. Includes bikeway maintenance. Bridges and Tunnels: Bicycle-pedestrian crossings above or below grade. Education and Promotion: Marketing, education, information, outreach, promotional campaigns, and programs. Master Plan: Bicycle and/or pedestrian master plan development. Multiuse Paths (Class I): Pathways (Class I) for bicyclists, pedestrians, and other non-motorized modes. Includes maintenance of multiuse paths. Pedestrian Crossing Improvements: At-grade pedestrian crossing improvements such as crosswalks, roadway/geometric changes, or reconfiguration specifically benefiting pedestrians. Safety Improvements: Infrastructure improvements for bicyclists and pedestrians not covered by other project types on the list. Sidewalks and Ramps: New sidewalks, sidewalk maintenance, curb ramps, stairs/ramps for pedestrian and Americans with Disabilities Act access. Signage: Warning, regulatory, way finding, or informational signage. Includes signage maintenance. Signals: New traffic signals or crossing signals for pedestrians and/or bicyclist, signal upgrades, countdown signals, audible signals, and video detection. Staffing: Salary and benefits for staff to support projects, programs, or services. Streetscape / Complete Streets: Improvements that are part of a complete streets or streetscaping improvement project. Describe project in the Project Description and specific accomplished improvements in the deliverables section. Traffic Calming: Infrastructure primarily aimed at slowing down motor vehicle traffic. Other: Use if none of the Project Types apply or for projects that consist of multiple types of improvements. Describe the type under Project Description (Column E). **Cell:** |11 **Comment:** Project Status: Choose project status on June 30, 2014: - Planning in FY 13-14, - Initiated in FY 13-14, - Continuing or Ongoing, or - Closed Out in FY 13-14. **Comment:** Quantity Complete includes itemizations such as square feet, lane miles, linear feet, etc. Cell: K11 **Comment:** Units for Quantity: Select from the drop-down menu and add any details about the unit or quantity in Column J. Bike Parking Spaces: Number of bike parking spaces created. Indicate Number of racks or lockers installed in Column J. Lane Miles: Measurement to describe length of roadway, street improvements, and bicycle facilities. Linear Feet: Measurement to describe sidewalk and pedestrian facilities improvement lengths. Square Feet: Measurement to describe building, floor plan specifications, landscaping, etc. **Comment:** Completed Quantity funded by Measure B: This column auto-calculates based on the following. (Total Measure B Dollars Spent X Total Quantity) / Total Project Cost = Total Measure B-Funded Quantity **Cell**: 011 **Comment:** Report Measure B Bike/Ped Countywide Discretionary Grant Funds here: Cell: P11 Comment: Other MB Bike/Ped If the agency expended Local Streets and Roads Program Direct Local Program Distributions on a Bike/Ped Improvement (jointly funded with MB Bike/Ped Funds) indicate the amount in this column. Figures indicated here should match LSR Table 2's Direct Local Program Distribution Expenditure for that project(s). **Comment:** Governing Board Approval

All Measure B funded projects must have governing board approval i.e. approval as part of a Capital Improvement Program, Budgetary document, grant/resolution, bike/pedestrian plan, etc.

BICYCLE AND PEDESTRIAN PROGRAM Measure B Planned Projects and Fund Reserves

AGENCY NAME : Alameda County DATE: 9/17/2014

repopulated projection

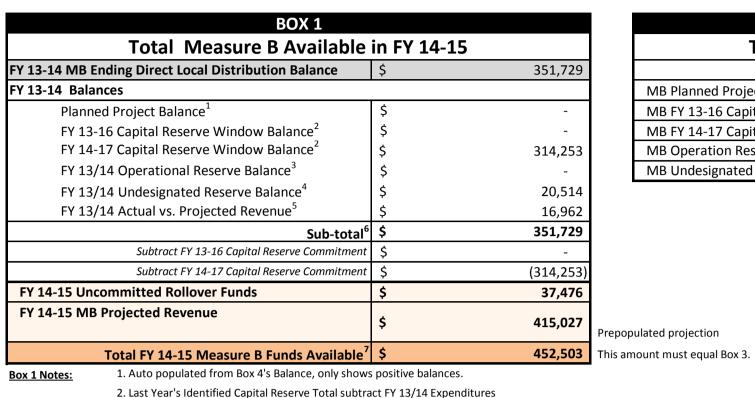
General Directions

- There are FOUR Sections on this worksheet to be completed by the local agency. Complete the EVEN Boxes first, and then the ODD Boxes.
 - 1. In the EVEN Numbered Boxes, enter the FY 13-14 Actual Expenditures that occurred.
- 2. In the ODD Numbered Boxes, allocate the Total Measure B FY 14-15 Funds Available (Box 1, Total in ORANGE) to planned and reserve projects/categories.

Note Box 1-3 are auto populated for reference based on information inputted in Box 4-11

BOX 7a

DASHBOARD SUMMARY - AUTO CALCULATED REFERENCE TABLES



BOX 2 Total Measure B FY 13-14 Planned vs. Actual Expenditures Actual MB Planned Projects MB FY 13-16 Capital Reserve Window 460,919 \$ 460,919 spent MB Capital Fund Reserve Dollars must be explained and reallocated vithin the respective Windows. MB FY 14-17 Capital Reserve Window 414,098 99,845 \$ 314,253 76% MB Operation Reserve MB Undesignated Reserve \$ 30,293 \$ 9,779 \$ **20,514** 68%

BOX 2a

CAPITAL RESERVE TRACKING

REALLOCATION VERIFICATION TOOL

460,919

Expended

FY 13-14

Amount To

Allocate²

99,845 \$ 314,253 \$ 314,253 \$

Amount

Remaining

Allocated³ to Allocate⁴

Original

Allocation¹

FY 14-17 \$ 414,098 \$

460,919

		ВС	X 3						
	Total Me	asure B FY 14-15 Avai	lable Fund Alloca	tion Summa	ary				
Ī	Category	FY 14-15	FY 15-16	FY 16-17	FY 17-18	TOTAL			
I	MB Planned Projects	\$ -				\$ -	Max.	%	Max. %
	MB Capital Reserve	\$ -	\$ 411,000	\$ -	\$ -	\$ 411,000	Allocation	Allocated	Allowed
	MB Operational Reserve	\$ -				\$ -	\$ 207,514	0%	50%
I	MB Undesignated Reserve	\$ 41,503				\$ 41,503	\$ 41,503	10%	10%
ſ	TOTAL Measure B	\$ 41.503	\$ 411.000	\$ -	\$ -	\$ 452,503	Total amount mus	t equal Box 1.	

Box 2a Notes:

1. Original identified is the amount set in prior year's compliance report.

2. Unspent fund balance originally committed to the reserves that must be reallocated within the respective reserve windows.

3. Amount identified by Recipient in the Capital Reserve Box 6 and 7.

4. Remaining amount should be zero to indicate identification of all originally identified Capital Reserve Funds.

5. Alameda CTC may request additional information to determine recipient's compliance with the Timely Use of Funds Policies.


BOX 3a MB FY 14/15 Allocation Verification BOX 1: Available MB Funds S 452,503 BOX 3: Allocated MB Funds \$ Remaining Amount | \$

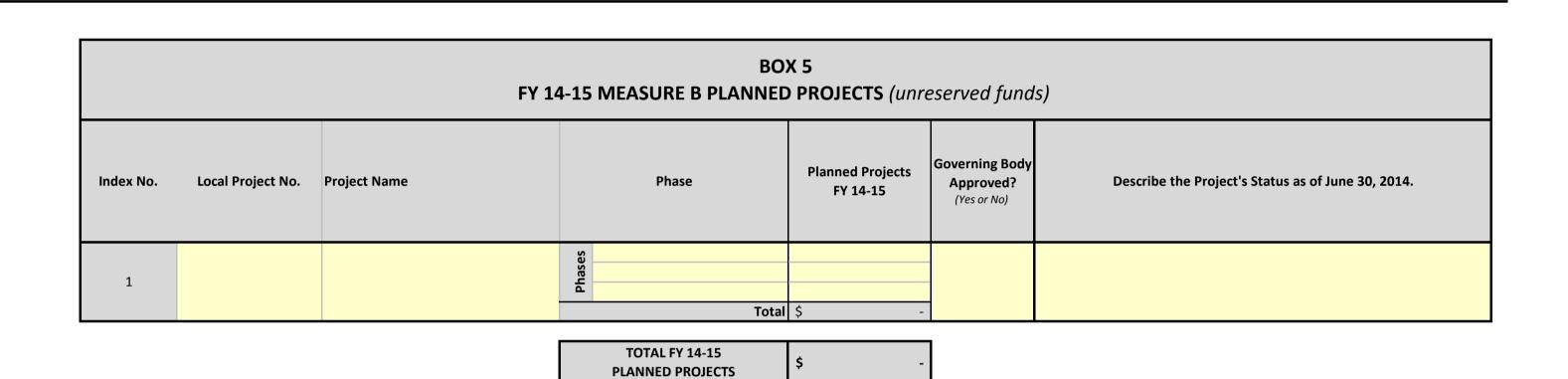
Remaining Amount should reflect ZERO to indicate identification of all available Measure B funds.

2. Last Year's Identified Capital Reserve Total subtract FY 13/14 Expenditures

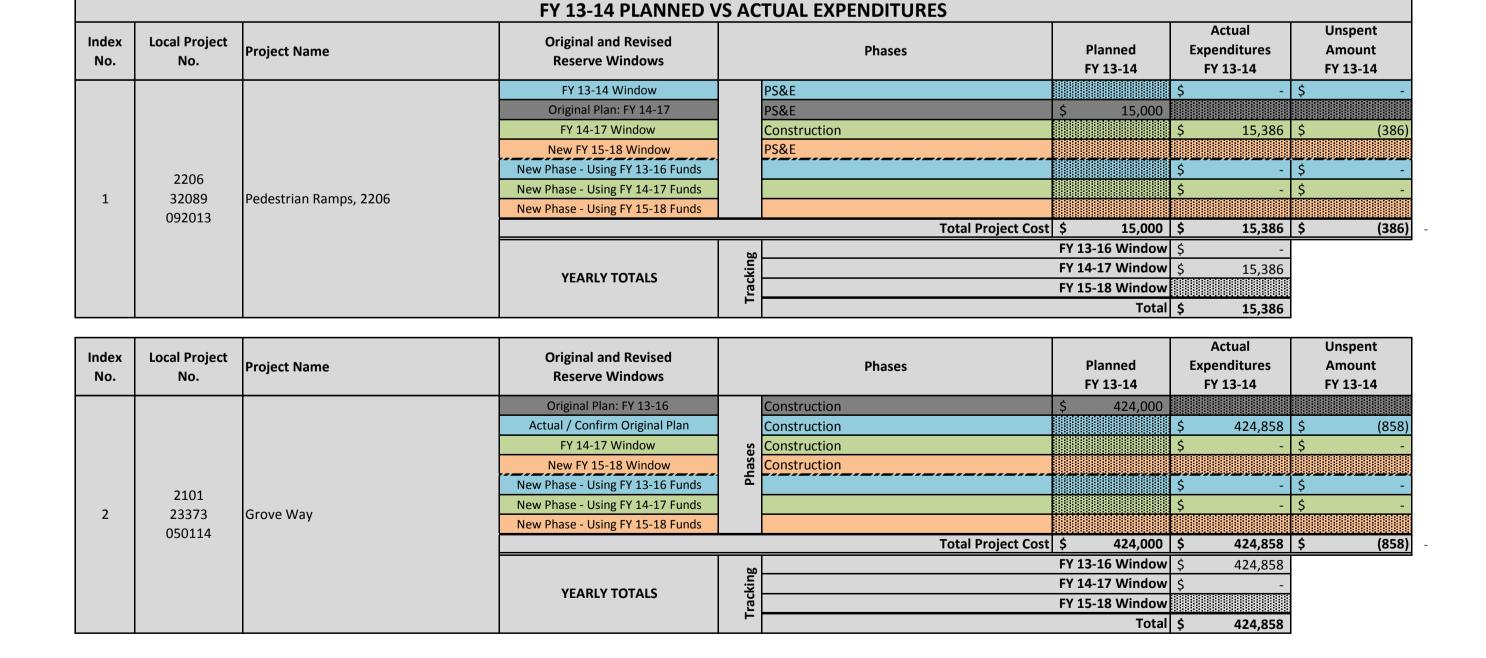
- 3. Auto populated from Box 8's Operation Balance. 4. Auto populated from Box 10's Undesignated Balance.
- 5. Amount is Actual Distributions subtract Last Year's provided Revenue Projections.
- 6. Sub-total Balance should match FY 13-14 MB Ending Balance, noted in the top of Box 1.
- 7. Funds Available to Allocate to planned and reserve (ODD Numbered Boxes) project/categories. This amount should equal the total in Box 3.

SECTION 1: Measure B Planned Projects (unreserved funds)



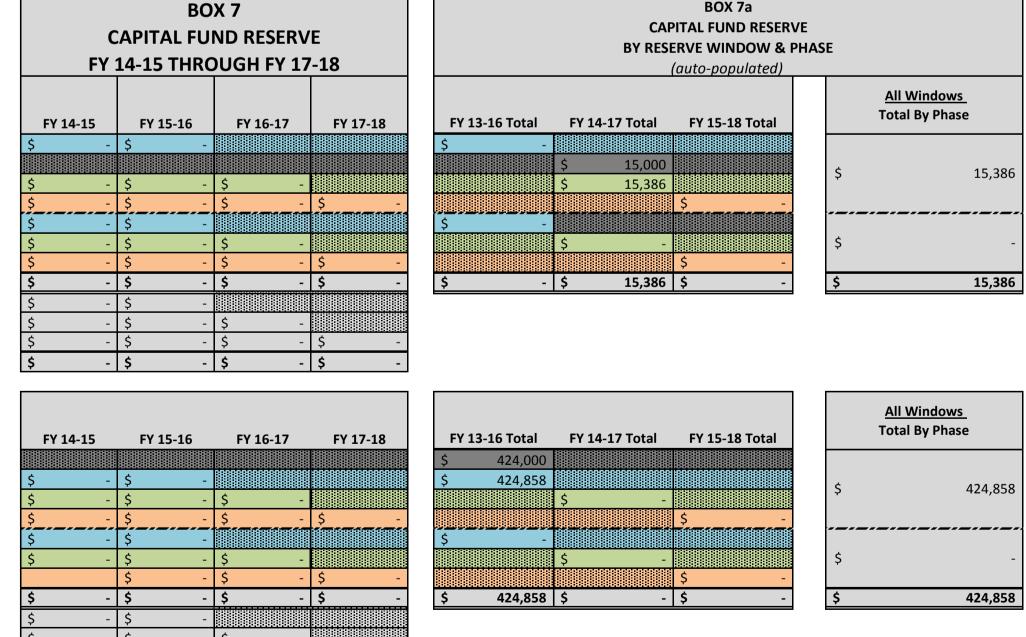


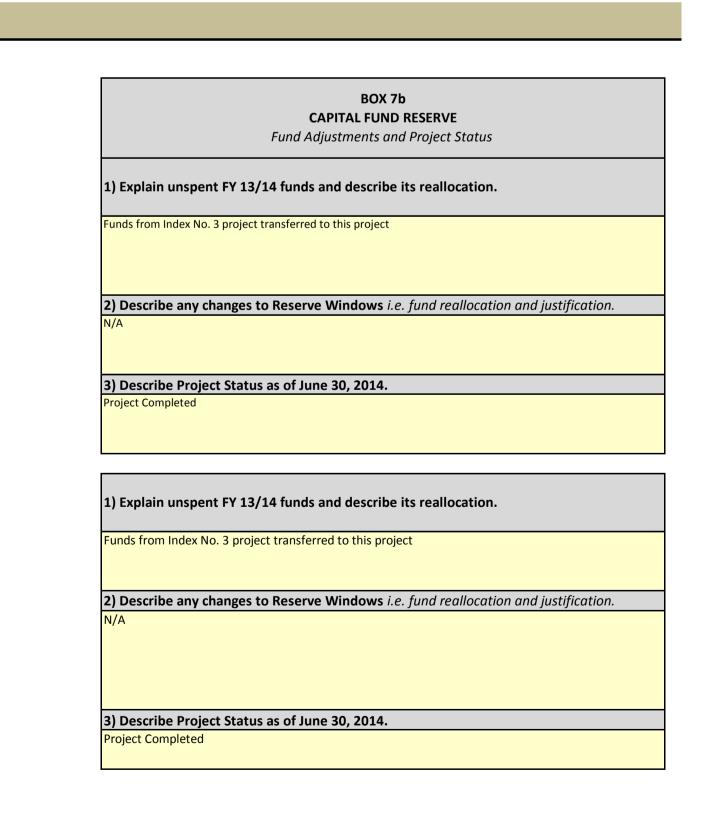
SECTION 2: Measure B Capital Fund Reserve



BOX 6

CAPITAL FUND RESERVE





BICYCLE AND PEDESTRIAN PROGRAM Measure B Planned Projects and Fund Reserves

AGENCY NAME : Alameda County

DATE : 9/17/2014

General Directions

- There are FOUR Sections on this worksheet to be completed by the local agency. Complete the EVEN Boxes first, and then the ODD Boxes.
- 1. In the EVEN Numbered Boxes, enter the FY 13-14 Actual Expenditures that occurred.
- 2. In the ODD Numbered Boxes, allocate the Total Measure B FY 14-15 Funds Available (Box 1, Total in ORANGE) to planned and reserve projects/categories.

Note Box 1-3 are auto populated for reference based on information inputted in Box 4-11

Index No.	2228 26243	Project Name 163rd & E.14th St. Traffic Signal	Reserve Windows Original Plan: FY 13-16 Actual / Confirm Original Plan Original Plan: FY 14-17 Actual / Confirm Original Plan New FY 15-18 Window New Phase - Using FY 13-16 Funds New Phase - Using FY 14-17 Funds	Actual Unspent Amount 13-14 FY 13-14 FY 13-14 36,919 \$ 36,061 \$ 858 208,098 \$ 123,639 \$ \$ - \$ - \$ - \$ -	FY 14-15 FY 15-16 FY 16-17 FY 17-18 \$ -	FY 13-16 Total FY 14-17 Total FY 15-18 Total \$ 36,919	All Windows Total By Phase \$ 120,520 \$ -	1) Explain unspent FY 13/14 funds and describe its reallocation. Project completed with local funds. Funds reallocated to Index No. 1, 2, and 6 projects. 2) Describe any changes to Reserve Windows i.e. fund reallocation and justification. N/A
	020514		YEARLY TOTALS FY 13-10	245,017 \$ 120,520 \$ 124,497 51% 6 Window \$ 36,061 7 Window \$ 84,459 8 Window Total \$ 120,520	\$ - \$ - \$ - \$ - \$ - \$ - \$ - \$ - \$ - \$ -	\$ 36,061 \$ 84,459 \$ -	\$ 120,520	3) Describe Project Status as of June 30, 2014. Project completed.
Index No.	Local Project No.	Project Name	Reserve Windows FY 1	Actual Unspent Inned Expenditures Amount 13-14 FY 13-14 FY 13-14	FY 14-15 FY 15-16 FY 16-17 FY 17-18	FY 13-16 Total FY 14-17 Total FY 15-18 Total	All Windows Total By Phase	1) Explain unspent FY 13/14 funds and describe its reallocation.
4	2125 32064 091413	Stanley	Actual / Confirm Original Plan New FY 15-18 Window New Phase - Using FY 13-16 Funds New Phase - Using FY 14-17 Funds New Phase - Using FY 15-18 Funds Total Project Cost FY 13-10	100,000 \$ - \$ 100,000 \$ - \$ 100,000 \$ - \$ - \$ - \$ - \$ - \$ - \$ - \$ - \$ - \$ -	\$ - \$ - \$ - \$ - \$ - \$ - \$ - \$ - \$ - \$ -	\$ 100,000 \$ - \$ - \$ \$ \$ \$ \$ \$ \$	\$ - \$ - \$	Project completed with local funds. Funds reallocated to Index No. 6 project. 2) Describe any changes to Reserve Windows i.e. fund reallocation and justification. N/A
				7 Window \$ - 8 Window Total \$ -	\$ - \$ - \$ - \$ - \$ - \$ - \$ - \$ - \$ - \$ -			3) Describe Project Status as of June 30, 2014. Project completed
Index No.	Local Project No.	Project Name	Docomio Mindouic	Actual Unspent Inned Expenditures Amount 13-14 FY 13-14 FY 13-14	FY 14-15 FY 15-16 FY 16-17 FY 17-18	FY 13-16 Total FY 14-17 Total FY 15-18 Total	All Windows Total By Phase	1) Explain unspent FY 13/14 funds and describe its reallocation.
5	1960	CVB/Wisteria	FY 13-16 Window Original Plan: FY 14-17 Actual / Confirm Original Plan New FY 15-18 Window New Phase - Using FY 13-16 Funds New Phase - Using FY 14-17 Funds New Phase - Using FY 15-18 Funds New Phase - Using FY 15-18 Funds Total Project Cost \$	\$ - \$ - 91,000 \$ - \$ 91,000 \$ 100%	\$ - \$ - \$ - \$ - \$ - \$ - \$ - \$ - \$ - \$ -	\$ 91,000 \$ - \$ - \$ - \$ - \$ - \$ - \$ - \$ - \$ -	\$ - \$ -	Project paid for with Measure B Local Streets & Roads fund. Funds reallocated to Index No. 6 project. 2) Describe any changes to Reserve Windows i.e. fund reallocation and justification. N/A
			VEARLY TOTALS FY 14-13	6 Window \$ - 7 Window \$ - 8 Window	\$ - \$ - \$ - \$ - \$ - \$ - \$ - \$ - \$ - \$ -			3) Describe Project Status as of June 30, 2014. Under construction
Index No.	Local Project No.	Project Name	Reserve Windows FY 1	Actual nned Expenditures 13-14 FY 13-14	FY 14-15 FY 15-16 FY 16-17 FY 17-18	FY 13-16 Total FY 14-17 Total FY 15-18 Total	All Windows Total By Phase	1) Were FY 13-16 Reserve Window reallocated to this effort, if so from what project and in what amount?
6	2276 23376	Sidewalk Construction	FY 13-16 Window FY 14-17 Window New FY 15-18 Window New Phase - Using FY 13-16 Funds New Phase - Using FY 14-17 Funds New Phase - Using FY 15-18 Funds Total Project Cost \$	\$ - \$ - \$ -	\$ 214,253 \$ 100,000 \$ - \$ - \$ - \$ - \$ - \$ - \$ - \$ - \$ -	\$ 314,253 \$ 178,381 \$ - \$ 314,253 \$ 178,381 \$ - \$ 314,253 \$ 178,381	\$ 492,634 \$ - \$ 492,634	2) Were FY 14-17 Reserve Window Funds reallocated to this effort, if so from what project and in what amount? Funds from Index No. 3, 4 and 5 reallocated to this project.
			VEARLY TOTALS S FY 14-13	6 Window \$ - 7 Window \$ - 8 Window	\$ - \$ - \$ - \$ - \$ - \$ - \$ - \$ - \$ - \$ -			3) Describe Project Status as of June 30, 2014.
Index	Local Project	Project Name	Original and Revised Phases Plan	Total \$ - Actual Inned Expenditures	\$ 214,253 \$ 278,381 \$ - \$ -		All Windows	1) Were FY 13-16 Reserve Window reallocated to this effort, if so from what project and
No.	No.		Docomo Mindouc	13-14 FY 13-14 \$ - \$ -	FY 14-15 FY 15-16 FY 16-17 FY 17-18 \$ - \$ - \$ - \$ -	FY 13-16 Total FY 14-17 Total FY 15-18 Total \$ -	\$ 232,619	in what amount? N/A
7	N/A	2015 Pedestrian Ramps	New FY 15-18 Window New Phase - Using FY 13-16 Funds New Phase - Using FY 14-17 Funds New Phase - Using FY 15-18 Funds Total Project Cost \$	\$ - \$ - - \$ -	\$ - \$ 232,619 \$ - \$ - \$ - \$ - \$ - \$ - \$ - \$ - \$ - \$	\$ 232,619 \$ - \$ - \$ - \$ - \$ 232,619	\$ -	2) Were FY 14-17 Reserve Window Funds reallocated to this effort, if so from what project and in what amount? N/A
			YEARLY TOTALS FY 13-10	6 Window \$ - 7 Window \$ - 8 Window	\$ - \$ - \$ - \$ - \$ - \$ - \$ - \$ - \$ - \$ -			3) Describe Project Status as of June 30, 2014. Scoping
				nned Actual Unspent 875,017 \$ 560,764 \$ 314,253	unspent			
				FY 13-16 Window: Total Funds Used & Identified FY 13-14 \$ 460,919	FY 14-15 FY 15-16 \$ - \$ -	Window One \$ 460,919		
				FY 14-17 Window: Total Funds Used & Identified FY 13-14	FY 14-15 FY 15-16 FY 16-17	Window Two		
				\$ 99,845	\$ 214,253 \$ 100,000 \$ - FY 15-18 Window: Total Funds Used & Identified FY 14-15 FY 15-16 FY 16-17 FY 17-18 \$ - \$ 411,000 \$ - \$ -	\$ 414,098 Window Three \$ 411,000		

BICYCLE AND PEDESTRIAN PROGRAM Measure B Planned Projects and Fund Reserves

AGENCY NAME : Alameda County

DATE : 9/17/2014

General Directions

There are FOUR Sections on this worksheet to be completed by the local agency. Complete the EVEN Boxes first, and then the ODD Boxes.

1. In the EVEN Numbered Boxes, enter the FY 13-14 Actual Expenditures that occurred.

2. In the ODD Numbered Boxes, allocate the Total Measure B FY 14-15 Funds Available (Box 1, Total in ORANGE) to planned and reserve projects/categories.

Note Box 1-3 are auto populated for reference based on information inputted in Box 4-11

SECTION 3: Measure B Operation Fund Reserve

The Operation Fund Reserve may be established to address operational fluctuations. Maximum 50% of annual revenue.

<u>Directions</u>

For previously identified Operation Fund Reserves, funds should be use only after balances in the Planned Projects (Box 4) have been exhausted.

Thereafter, if the agency needs to use this reserve, then report expenses in Box 8 and in Box 4.

To establish a new annual reserve, complete Box 9.

		BOX 8										
MEASURE B OPERATION FUND RESERVE												
FY 13-14 PLANNED VS ACTUAL EXPENDITURES												
	Planned Op Reserve FY 13-14	Actual Expenditures FY 13-14	•	Describe reason for fund balance & any funds reallocated to projects in Box 4.								
FY 13-14 Operation Fund Reserve	\$ -	\$ -	\$ -									
TOTAL FY 13-14 OPERATION FUND RESERVE	\$ -	\$ -	\$ -	Unspent - Percentage								

BOX 9	
FY 14-15 MEASURE B	
OPERATION FUND RESERVE	
FY 14-15 Operation Fund Reserve	\$ -
TOTAL FV 14-15	

TOTAL FY 14-15
OPERATION FUND RESERVE

SECTION 4: Measure B Undesignated Fund Reserve

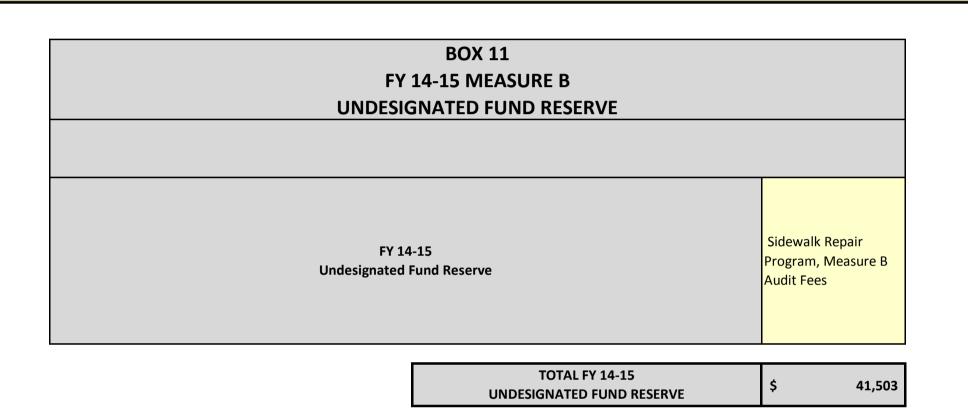
The Undesignated Fund Reserve may be established to address transportation needs. Maximum 10% of annual revenue.

<u>Directions</u>

For previously identified, Undesignated Fund Reserves, funds should be use only after balances in the Planned Projects (Box 4) have been exhausted. Thereafter, if the agency needs to use this reserve, then report expenses in Box 8 and in Box 4.

To establish a new annual reserve, complete Box 11.

BOX 10											
MEASURE B UNDESIGNATED FUND RESERVE											
FY 13-14 PLANNED VS ACTUAL EXPENDITURES											
		Planned designated FY 13-14	Ехр	Actual enditures Y 13-14	Un	•		eason for fund balance & any funds d to projects in Box 4.			
FY 13-14 Undesignated Fund Reserve	\$	30,293	\$	9,779	\$	20,514	Sidewalk Repa and Measure	air Program Construction, Lewelling Blvd B Audit Fees			
TOTAL FY 13-14 UNDESIGNATED FUND RESERVE	\$	30,293	\$	9,779	\$	20,514	68%	Unspent Percentage			





Alameda County

MEASURE B CAPITAL FUND RESERVE EXPENDITURE TRACKING SUMMARY

Bicycle/Pedestrian Program

This Form is automatically populated from Table 3. This is an informational summary of established Capital Fund Reserve Windows, adjustments, and expenditure timelines.

FY 13-16 Capital Fund Reserve Window
Window Expires:

Original Start Amount \$ 2,016,882

	FY 12-13	FY 13-14		FY 14-15		FY 15-16		Total
Last Year's Plan	N/A	\$ 460,919	\$	-	\$	-	\$	460,919
Adjustment	N/A	\$ -	\$	-	\$	-	\$	-
Revised Plan	\$ 1.555.963	\$ 460.919	Ś	-	Ś	-	Ś	460.919

FY 13-16 Window								
Expenditur	Expenditure Summary							
Original Start	\$	2,016,882						
Spent in FY 12/13	\$	(1,555,963)						
Spent in FY 13/14	\$	(460,919)						
Spent in FY 14/15		TBD						
Spent in FY 15/16		TBD						
Remaining	\$	-						

June 30, 2016

(End of FY 15/16)

June 30, 2017

(End of FY 16/17)

FY 14-17 Capital Fund Reserve Window
Window Expires:

Original Start Amount \$ 414,098

		FY 13-14		FY 14-15		FY 15-16		FY 16-17		Total
Last Year's Plan	\$	414,098	\$	-	\$	-	\$	-	\$	414,098
Adjustment	\$	(314,253)	\$	214,253	\$	100,000	\$	-	\$	0
Revised Plan	Ś	99.845	Ś	214.253	Ś	100.000	Ś	-	Ś	414.098

FY 14-17 Window							
Expenditure Summary							
Original Start	\$	414,098					
Spent in FY 13/14	\$	(99,845)					
Spent in FY 14/15		TBD					
Spent in FY 15/16		TBD					
Spent in FY 16/17		TBD					
Remaining	\$	314,253					

FY 15-18 Capital Fund Reserve Window

Window Expires: June 30, 2018
(End of FY 17/18)

Original Start Amount \$ 411,000

FY 14-15 FY 15-16 FY 16-17 FY 17-18 Total

Identified Plan \$ - \$ 411,000 \$ - \$ - \$ 411,000

FY 15-18 Expenditur	
Original Start	\$ 411,000
Spent in FY 14/15	TBD
Spent in FY 15/16	TBD
Spent in FY 16/17	TBD
Spent in FY 17/18	TBD
Remaining	\$ 411,000

ΑL	ALL WINDOW SUMMARY														
Š		FY 12/13	FY 13/14	FY 14/15	FY 15/16	FY 16/17	FY 18/19	FY 19/20	Original Amount		iginal Amount Expended		Remaining		
뒫		F1 12/13	F1 13/14	F1 14/13	F1 13/10	F1 10/17	F1 16/19	F1 13/20	UII	gillai Allioulit		To Date		Balance	
۱į	FY 13-16	-\$1,555,963	-\$460,919	\$	0				\$	2,016,882	\$	(2,016,882)	\$	-	
Ş	FY 14-17		-\$99,845		\$314,253					414,098	\$	(99,845)	\$	314,253	
esel	FY 15-18				\$411	,000				411,000	\$	-	\$	411,000	
~	FY 16-19					Future Potential	Reserve Window			TBD		TBD		TBD	



TABLE 1

LOCAL STREETS AND ROADS PROGRAM **Measure B Revenues and Expenditures**

AGENCY NAME :	Alameda County
DATE :	9/17/2014

Column A	Column B	Column C	Column D	Column E
Measu	ure B Direct Local D	Distribution Progra	m Fund Balance FY	′ 13-14
Beginning	MB	Revenues and Expenditu	ures	Ending
FY 13-14 Beginning of Year MB Fund Balance	FY 13-14 MB Direct Local Distribution Program Revenue	FY 13-14 MB Interest	Program Expenditures	FY 13-14 End of Year MB Fund Balance
\$ 242,568		\$ 8,199	\$ 873,453	\$ 1,904,433
VERIFICATION CHECK: Values to automatically drawn from Table expenditures fund totals) to ensi numbers must match each other	1 and Table 2 <i>(corresponding</i> ure accurate reporting. These	Total from Table 1: Total from Table 2:	·	

Column F	Column G	Column H	Column I
	Other MB from	Other MB from Paratransit	
Other MB from Bike/Ped Direct	Mass Transit Direct Local	Direct Local Distribution	
Local Distribution Program	Distribution Program	Program Expenditures and/or	
Expenditures and/or Grants	Expenditures and/or Grants	Grants	
(Must match Table 2:	(Must match Table 2:	(Must match Table 2:	
Column M)	Column N)	Column O)	Total Other MB Expenditures
\$ -	\$ -	\$ -	\$
\$ -	\$ -	\$ -	
\$ -	\$ -	\$ -	

	Column J	Column K
	Non-Measure B Fun	ds FY 13-14
	List the specific types of non-Measure	B Funding including VRF.*
	Non-MB Funding Source	Non-MB Expenditures (Must match Table 2: Column P+Q)
_	Vehicle Registration Fee Fund**	
	Federal & State/Local	\$ 3,976,184
_		
	Total Non-MB:	\$ 3,976,184
e 2 itures	Total Non-MB Table 1:	· , ,
	Total Non-MB Table 2:	3,370,201
	TOTAL MON-IMB Table 2:	\$ 3,976,184

Column Descriptions

MB Unspent Balance: Value must match the agency's **Program Revenue:** the starting MB balance reported in FY 13-14. If there is a variance, explain in the additional information section

MB Direct Local Distribution MB Interest: audited financial statement for Value is the actual MB revenues on unspent funds. for FY 13-14.

MB Expenditures: Value is the MB Interest earned Value must match the agency audit report figure AND total sum of MB Direct Local **Distribution Program** expenditures calculated on Table 2: Column L.

Other Direct Local Distribution Program Expenditures from Bike/Ped, Mass Transit and

Paratransit Programs and/or grants:

This includes expenditures from these three programs that shared/used LSR funds to implement a jointly funded project(s) i.e. LSR + Bike/Ped Direct Local Program Distribution Funds. Dollar figures entered into Table 1 Column F-H must match with Table 2 Column M-O. Do not include Measure B Capital Project Expenses.

> VERIFICATION CHECK: Values to the bottom right are automatically drawn from Table 1 and Table Sum of Column P and Column Q) to ensure accurate reporting. Table 1's non-Measure B expendit alues must match the sum of Table 2's non-Measure B expenditures.

Additional Information: Use the Box Below to clarify revenues and expenditures.					

 $[\]ensuremath{^{*}}$ Non-Measure B Funding includes any non-Measure B funding sources such as state, federal, or local funding.

^{**}Report Vehicle Registration Fee (VRF) expenditures for Local Streets and Roads in this section. Inputted VRF values must match reported VRF expenditures in the VRF Local Streets and Road Compliance Reporting Form (completed separately) i.e.Table 2 (Column L).



TABLE 2

LOCAL STREETS AND ROADS PROGRAM

Measure B Expenditures and Accomplishments (FY 2013-14)

AGENCY NAME : Alameda County

DATE: 9/17/2014

Project Description			Status Deliverables				Expenditures FY 13-14							Approvals						
	Index	Column A	Column B	Column C	Column D	Column E	Column F	Column G	Column H	Column I	Column J	Column K*	Column L**	Column M**	Column N**	Column O**	Column P***	Column Q***	Column R	Column S
ndex No.	Local Project ID Number	Project Category (Drop-down Menu)	Project Phase (Drop-down Menu)	Project Type (Drop-down Menu)	Project Name	Project Description	Project Benefits (describe project's benefit to the implementation area)	Project Status (at the end of FY 13-14) (Drop-down Menu)	Quantity Completed in FY 13-14	Units for Quantity (Drop-down Menu)	Description (other details about unit or quantity)	Estimated Completed Quantity Funded by Measure B (auto calculates)	MB LSR Direct Local Distribution Program Expenditures	Other MB Expenditures from Bike/Ped Direct Local Distribution Program and/or grants	Other MB Expenditures from Mass Transit Direct Local Distribution Program and/or grants	Other MB Expenditures from Paratransit Direct Local Distribution Program and/or grants	Non-MB Funding Expenditures Vehicle Registration Fee	Expenditures	Total Project Cost (L+M+N+0+P+Q=R) (auto calculates)	Did the Governing Board Approve thi Project? (Drop-down Menu)
1	R23409	Streets and Roads	Construction	Street Resurfacing and	d Overlay 2215 Lark/Plaza Area	Pavement Rehabilitation	Extend pavement life,	Closed Out in FY		0 Square Feet		0	\$ 67,47	7				\$ 85,340	\$ 152,817	Yes
				Maintenance	080213		improve rideability	13-14		•										
2	R23422	Streets and Roads	Construction	Street Resurfacing and		Pavement Rehabilitation	Extend pavement life,	Continuing or		0 Square Feet		0	\$ 1,38	32				\$ 132,345	\$ 133,727	Yes
	R32097 R23426			Maintenance	2251 2253 2257 x x 112014	and ramps	improve rideability, improve access for pedestrians	Ongoing											, , ,	
2	R26205	Streets and Roads	Construction	Pedestrian Crossing	Traffic Signal CV Blvd/Wisteria St	Improve Pedestrian Acces		Continuing or		1 Intersections		0.051344214	\$ 69,00	10				\$ 1,274,871	\$ 1,343,871	Voc
3	K20205	Streets and Roads	Construction	_	1960	improve redestrian Acces	pedestrians	Continuing or		Illitersections		0.051544214	3 69,00	00				3 1,2/4,0/1	\$ 1,545,671	Yes
4	n/2	Other	Other	Improvements Other (describe in	Measure B Audit Fees	Annual Audit Report	Audit of Fund	Ongoing Continuing or		1 Other (describe	Λιιdi+	1	\$ 3,75	. 1					¢ 2.754	Vos
4	n/a	Other	Other	Column E)	iviedsure b Adult rees	Annual Addit Report	Expenditures	Ongoing		in Column J)	Addit	1	\$ 3,73	94					\$ 3,754	Yes
5	n/a	Streets and Roads	Maintenance	Bridges and Tunnels	Bridges Maintenance and	Bridges Maintenance and	Maintenance and	Continuing or		1 Other (describe	Bridge Maintenance	0.227599839	\$ 731,84	.0				\$ 2,483,628	\$ 3,215,468	Yes
6					Operations	Operations	operations of bridges to provide access to the City of Alameda	Ongoing		in Column J)										
7																				
8																			\$ -	
9																			\$ -	
10																			\$ -	
11																			\$ -	
12																			\$ -	
13																			\$ -	
14																			\$ -	
15																			\$ - ¢	
16 17																			۶ - د	
18																			٠ د -	
19																			\$	
20																			\$ -	
21																			\$ -	
22																			\$ -	
23																			\$ -	
24																			\$ -	
25																			\$ -	
Definitie			. / !! .! ! .:		ose "Show All Comments"). The document is se														T	

* Column K: (Total Measure Dollars Spent X Total Quantity) / Total Project Cost = Total MB-Funded Quantity	

Additional Information: Use the Box Below to clarify expenses or to provide additional information.

Pull Down Menu Options						
	Bike only	Scoping, Feasibility, Planning	Bike Parking	Planning in FY 13-14	Bike Parking Spaces	Yes
	Ped only	Environmental	Bikeways and Multiuse Paths	Initiated in FY 13-14	Intersections	No
	Bike/Ped	PS&E	Bridges and Tunnels	Continuing or Ongoing	Lane Miles	
	Mass Transit	Right-of-Way	Education and Promotion	Closed Out in FY 13-14	Linear Feet	
	Paratransit	Construction	Equipment and New Vehicles		Number of People/Passengers	
	Streets and Roads	Maintenance	Operations		Number of One-Way Unduplicated Trips	
	Other	Operations	Pedestrian Crossing Improvements		Square Feet	
		Project Completion/Closeout	Sidewalks and Ramps		Vehicles Purchased	
		Other	Signage		Other (describe in Column J)	

Staffing
Street Resurfacing and Maintenance
Streetscape / Complete Streets (describe in Column E)
Traffic Calming
Welfare to Work Operations

Other (describe in Column E)

Signals

^{**} Columns L-O: The dollar figures inputted must be consistent with your agency's Audited Financial Statements.



TABLE 3 LOCAL STREETS AND ROADS PROGRAM Measure B Planned Projects and Fund Reserves

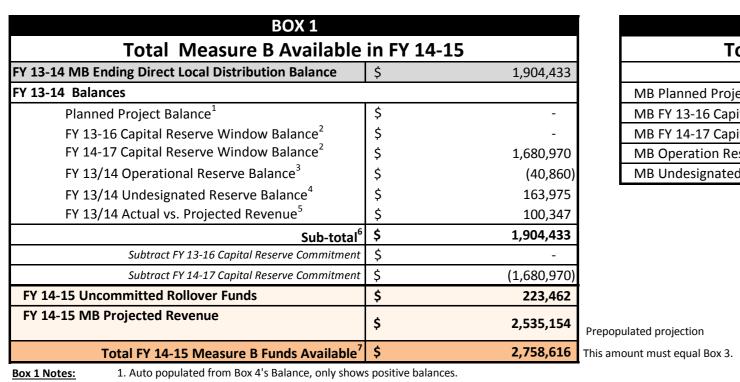
NCY NAME :	Alameda County
DATE:	9/17/2014

General Directions

- There are FOUR Sections on this worksheet to be completed by the local agency. Complete the EVEN Boxes first, and then the ODD Boxes.
- In the EVEN Numbered Boxes, enter the FY 13-14 Actual Expenditures that occurred.
 In the ODD Numbered Boxes, allocate the Total Measure B FY 14-15 Funds Available (Box 1, Total in ORANGE) to planned and reserve projects/categories.

Note Box 1-3 are auto populated for reference based on information inputted in Box 4-11

DASHBOARD SUMMARY - AUTO CALCULATED REFERENCE TABLES



BOX 2 Total Measure B FY 13-14 Planned vs. Actual Expenditures Actual Unspent % Unspent MB Planned Projects MB FY 13-16 Capital Reserve Window Unspent MB Capital Fund Reserve Dollars must be explained and reallocated within the respective Windows. MB FY 14-17 Capital Reserve Window 1,818,830 137,860 **\$ 1,680,970** 92% MB Operation Reserve 690.980 731,840 \$ (40,860) 3,754 **\$ 163,975** 98% MB Undesignated Reserve \$ 167.729

BOX 2a

CAPITAL RESERVE TRACKING
REALLOCATION VERIFICATION TOOL

FY 13-14

FY 14-17 \$ 1,818,830 \$ 137,860 \$ 1,680,970 \$ 1,680,970 \$

Amount To

Amount

Allocated³ to Allocate

\$ 500,000 | \$ 370,000 | \$

Remaining

3. Amount identified by Recipient in the Capital Reserve Box 6 and 7.

4. Remaining amount should be zero to indicate identification of all originally identified Capital Reserve Funds.

5. Alameda CTC may request additional information to determine recipient's compliance with the Timely Use of Funds Policies.


	ВС	X 3						
Total Mea	sure B FY 14-15 Avai	lable Fund Alloc	ation Sumn	nary				
Category	FY 14-15	FY 15-16	FY 16-17	FY 17-18	TOTAL	1		
MB Planned Projects	\$ -				\$ -	Max.	%	Max. %
MB Capital Reserve	\$ 1,300,000	\$ 544,350	\$ -	\$ -	\$ 1,844,350	Allocation	Allocated	Allowed
MB Operational Reserve	\$ 734,167	///////////////////////////////////////		m	\$ 734,167	\$ 1,267,577	29%	50%
MB Undesignated Reserve	\$ 180,099				\$ 180,099	\$ 253,515	7%	10%
TOTAL Measure B	\$ 2,214,266	\$ 544,350	\$ -	\$ -	\$ 2,758,616	Total amount mus	t equal Box 1.	

BOX 3a MB FY 14/15 Allocation Verification Box 2a Notes: 1. Original identified is the amount set in prior year's compliance report. 2. Unspent fund balance originally committed to the reserves that must be reallocated within the respective reserve windows. BOX 3: Allocated MB Funds \$ 2,758,616 BOX 3: Allocated MB Funds \$ 2,758,616 Remaining Amount \$ 0

Remaining Amount should reflect ZERO to indicate identification of all available Measure B funds.

- 2. Last Year's Identified Capital Reserve Total subtract FY 13/14 Expenditures3. Auto populated from Box 8's Operation Balance.
- 4. Auto populated from Box 10's Undesignated Balance.
- 5. Amount is Actual Distributions subtract Last Year's provided Revenue Projections.
- 6. Sub-total Balance should match FY 13-14 MB Ending Balance, noted in the top of Box 1.
- 7. Funds Available to Allocate to planned and reserve (ODD Numbered Boxes) project/categories. This amount should equal the total in Box 3.

SECTION 1: Measure B Planned Projects (unreserved funds)

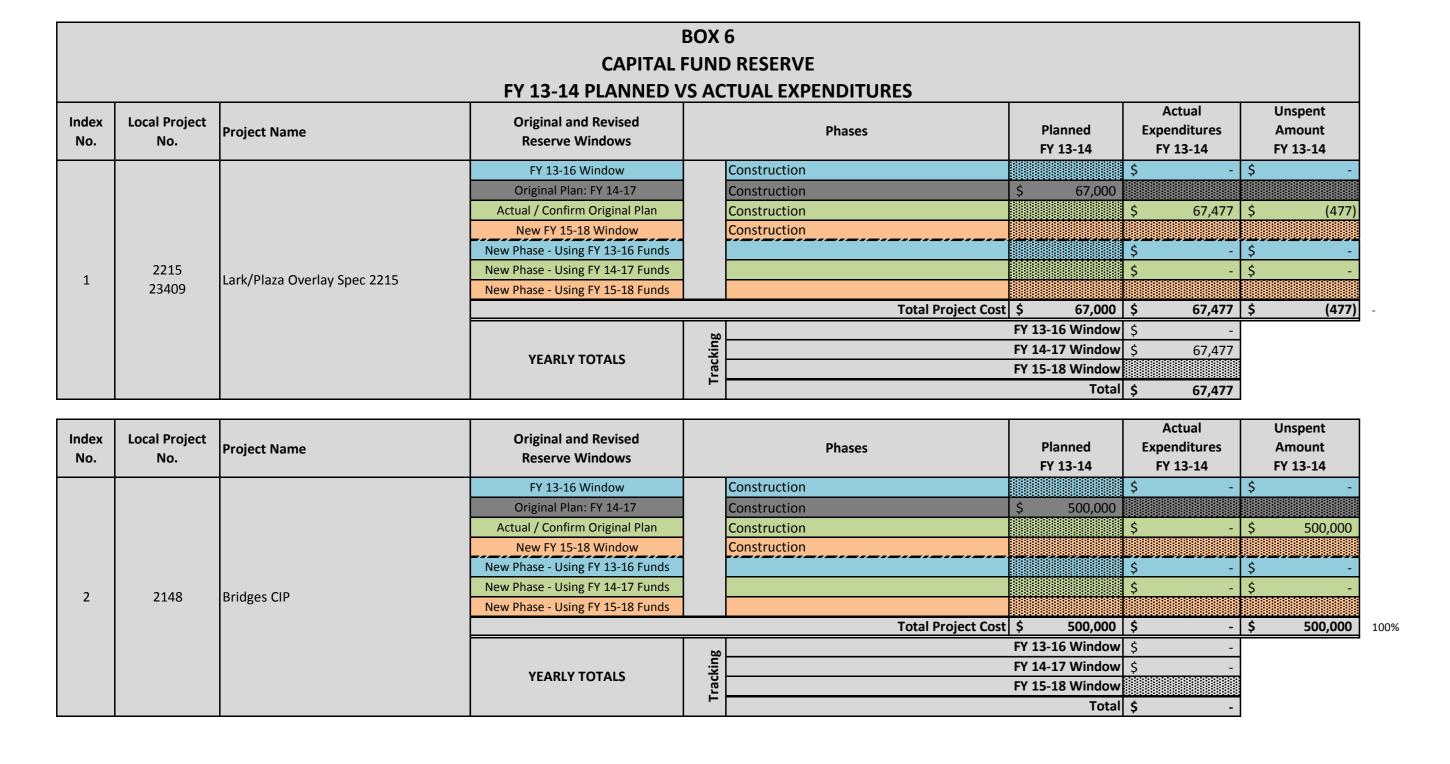


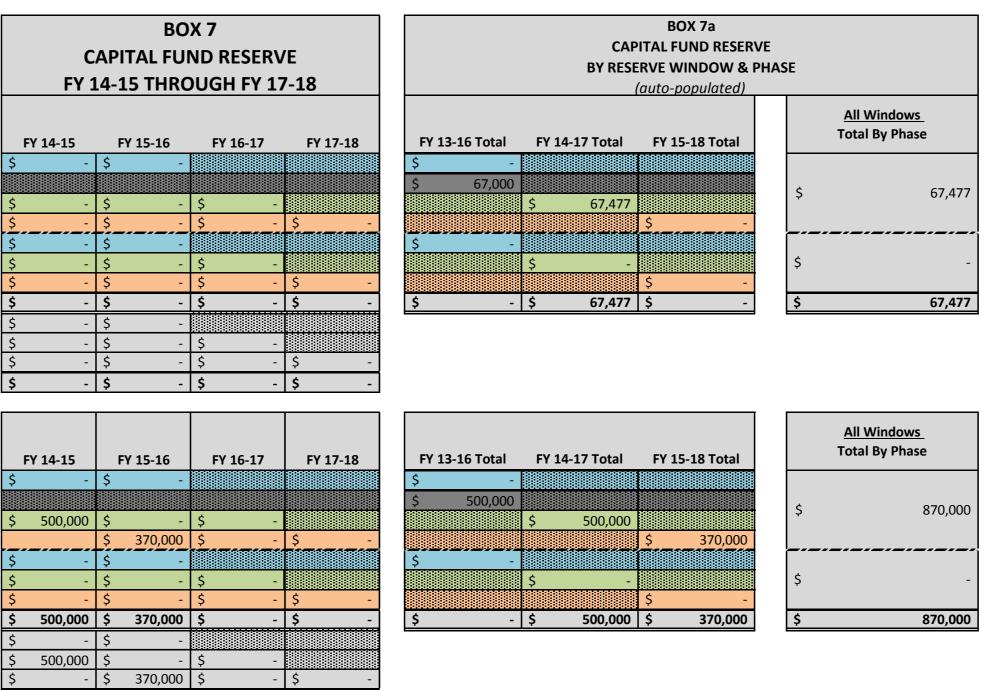
		FY 14	BOX -15 MEASURE B PLANNED		eserved fund	ds)
Index No.	Local Project No.	Project Name	Phase	Planned Projects FY 14-15	Governing Body Approved? (Yes or No)	Describe the Project's Status as of June 30, 2014.
1			- Apases Total	\$ -		

TOTAL FY 14-15

PLANNED PROJECTS

SECTION 2: Measure B Capital Fund Reserve





CAPITAL FUND RESERVE
Fund Adjustments and Project Status
pent FY 13/14 funds and describe its reallocation.
ex 3 project reallocated to this project
y changes to Reserve Windows i.e. fund reallocation and justification.
oject Status as of June 30, 2014.
red
pent FY 13/14 funds and describe its reallocation.
roject to be re-advertised and construction in 2015.
y changes to Reserve Windows i.e. fund reallocation and justification.
project

TABLE 3 LOCAL STREETS AND ROADS PROGRAM Measure B Planned Projects and Fund Reserve

Measure B Planned Projects and Fund Reserves

General Directions

There are FOUR Sections on this worksheet to be completed by the local agency. Complete the EVEN Boxes first, and then the ODD Boxes.

1. In the EVEN Numbered Boxes, enter the FY 13-14 Actual Expenditures that occurred.

2. In the ODD Numbered Boxes, allocate the Total Measure B FY 14-15 Funds Available (Box 1, Total in ORANGE) to planned and reserve projects/categories.

Note Box 1-3 are auto populated for reference based on information inputted in Box 4-11

								Note Box 1-3 are auto populated for reference	basea on information inputted in Box 4-11
Index No.	Local Project No. 2257, 23426 5843 2215, 23409 5349 2251, 23422 5851 2253, 32097 5885 2256, 23425 5907	Project Name 13-14 Pavement Rehabiliation	Original and Revised Reserve Windows FY 13-16 Window Original Plan: FY 14-17 Actual / Confirm Original Plan New FY 15-18 Window New Phase - Using FY 13-16 Funds New Phase - Using FY 14-17 Funds New Phase - Using FY 15-18 Funds YEARLY TOTALS	Construction Construction Construction Construction Total Project Construction	\$ -	\$ - \$ - \$ 298,618 100%	FY 14-15 FY 15-16 FY 16-17 FY 17-18 \$ 751,830 \$ 780,970 \$ - \$ - \$ \$ 600,000 \$ 45,000 \$ - \$ - \$ \$ - \$ - \$ - \$ \$ - \$ - \$ \$ - \$ - \$ - \$ - \$ - \$ - \$ - \$ \$ - \$ - \$ \$ 1,380,970 \$ 45,000 \$ - \$ - \$ \$ 600,000 \$ 45,000 \$ - \$ - \$ \$ 1,380,970 \$ 45,000 \$ - \$ - \$ - \$ \$ 1,380,970 \$ 45,000 \$ - \$ - \$ - \$ \$ 1,380,970 \$ 45,000 \$ - \$ - \$ - \$ - \$	FY 13-16 Total FY 14-17 Total FY 15-18 Total \$	All Windows Total By Phase \$ 1,427,352 \$ - \$ 1,427,352
Index No.	Local Project No.	Project Name	Original and Revised Reserve Windows	Phases	Planned Expenditures FY 13-14 FY 13-14	Unspent Amount FY 13-14	FY 14-15 FY 15-16 FY 16-17 FY 17-18	FY 13-16 Total FY 14-17 Total FY 15-18 Total	All Windows Total By Phase
4	2156 32071	Grant Avenue	FY 13-16 Window Original Plan: FY 14-17 Actual / Confirm Original Plan New FY 15-18 Window New Phase - Using FY 13-16 Funds New Phase - Using FY 14-17 Funds New Phase - Using FY 15-18 Funds YEARLY TOTALS	Construction Construction Construction Total Project Construction	\$ -	\$ 200,000 \$ - \$ - \$ - \$ 200,000	\$ 400,000 \$ - \$ - \$ - \$ - \$ - \$ - \$ - \$ - \$ -	\$ 200,000 \$ 400,000 \$ - \$ \$ - \$ \$ 400,000 \$ - \$	\$ 400,000 \$ - \$ 400,000
Index No.	Local Project No.	Project Name	Original and Revised Reserve Windows	Phases	Actual Planned Expenditures FY 13-14 FY 13-14		FY 14-15 FY 15-16 FY 16-17 FY 17-18	FY 13-16 Total FY 14-17 Total FY 15-18 Total	All Windows Total By Phase
5	1960 26205	Castro Valley Blvd @ Wisteria St Traffic Signal	FY 13-16 Window FY 14-17 Window New FY 15-18 Window New Phase - Using FY 13-16 Funds New Phase - Using FY 14-17 Funds New Phase - Using FY 15-18 Funds YEARLY TOTALS	Construction Total Project Co	\$ -		\$ - \$ - \$ - \$ - \$ - \$ - \$ - \$ - \$ - \$ -	\$ 69,000 \$ - \$ - \$ - \$ - \$ - \$ - \$ - \$ -	\$ 69,000 \$ - \$ 69,000
Index No.	Local Project No.	Project Name	Original and Revised Reserve Windows	Phases	Actual Planned Expenditures FY 13-14 FY 13-14		FY 14-15 FY 15-16 FY 16-17 FY 17-18	FY 13-16 Total FY 14-17 Total FY 15-18 Total	All Windows Total By Phase
6	N/A	14 - 15 Pavement Rehabilitation	FY 13-16 Window FY 14-17 Window New FY 15-18 Window New Phase - Using FY 13-16 Funds New Phase - Using FY 14-17 Funds New Phase - Using FY 15-18 Funds YEARLY TOTALS	Construction Construction Total Project Co	\$ - \$ - \$ - \$ - \$ -		\$ 700,000 \$ 129,350 \$ - \$ - \$ - \$ - \$ - \$ - \$ - \$ - \$ - \$ - \$ 700,000 \$ 129,350 \$ - \$ - \$ 700,000 \$ 129,350 \$ - \$ 700,000 \$ 129,350 \$ - \$ 700,000 \$ 129,350 \$ - \$ - \$ -	\$ - \$ 829,350 \$ - \$ - \$ \$ - \$ - \$ 829,350	\$ 829,350 \$ - \$ 829,350
				Total FY 13-14 Planned vs. Actual Expense CAPITAL FUND RESERVE	Planned Actual \$ 1,067,000 \$ 137,860	Unspent \$ 929,140 87%	unspent		
					FY 13-14 \$ -	Total Funds Used & Identified Total Funds Used & Identified	FY 14-15 FY 15-16 \$ - \$ - \$ - \$ - \$ - \$ - \$ - \$ - \$ - \$	Window One \$ -	

AGENCY NAME : Alameda County

DATE: 9/17/2014

and reallocated to mack I am	d Index 5 projects. Payments made after 7/1/14
	7 mack 5 projects. Fayments made after 771714
2) Describe any changes to R	Reserve Windows i.e. fund reallocation and justification.
Added funds to project	
3) Describe Project Status as	of June 30, 2014.
Under construction	
1) Evaluin uncoent EV 12/1/	funds and describe its reallocation.
1) Explain unspent Ff 13/14	Turius ariu describe its reallocation.
Paynments made after 7/1/14	
ayiments made after 7/1/14	
2) Describe any changes to R	Reserve Windows i.e. fund reallocation and justification.
Added funds to project	ieserve vindows i.e. juna reallocation una justification.
tadea ranas to project	
2) Dossriba Droinst Status as	of lune 20, 2014
3) Describe Project Status as	of June 30, 2014.
3) Describe Project Status as Under construction	of June 30, 2014.
	of June 30, 2014.
	of June 30, 2014.
	of June 30, 2014.

2) Were FY 14-17 Reserve Window Funds reallocated to this effort, if so from what

1) Were FY 13-16 Reserve Window reallocated to this effort, if so from what project and

2) Were FY 14-17 Reserve Window Funds reallocated to this effort, if so from what

project and in what amount?

in what amount?

project and in what amount?

Funds from index 3 project reallocated to this project

3) Describe Project Status as of June 30, 2014.

3) Describe Project Status as of June 30, 2014.

TABLE 3 LOCAL STREETS AND ROADS PROGRAM

Measure B Planned Projects and Fund Reserves

GENCY NAME :	Alameda County
DATE :	9/17/2014

General Directions

There are FOUR Sections on this worksheet to be completed by the local agency. Complete the EVEN Boxes first, and then the ODD Boxes.

1. In the EVEN Numbered Boxes, enter the FY 13-14 Actual Expenditures that occurred.

Note Box 1-3 are auto populated for reference based on information inputted in Box 4-11

2. In the ODD Numbered Boxes, allocate the Total Measure B FY 14-15 Funds Available (Box 1, Total in ORANGE) to planned and reserve projects/categories.

SECTION 3: Measure B Operation Fund Reserve

The Operation Fund Reserve may be established to address operational fluctuations. Maximum 50% of annual revenue.

For previously identified Operation Fund Reserves, funds should be use only after balances in the Planned Projects (Box 4) have been exhausted. Thereafter, if the agency needs to use this reserve, then report expenses in Box 8 and in Box 4.

To establish a new annual reserve, complete Box 9.

BOX 8 MEASURE B OPERATION FUND RESERVE											
Planned Op Reserve FY 13-14 PLANNED VS ACTUAL EXPENDITURES Unspent Amount FY 13-14 Describe reason for fund balance & any funds reallocated to projects in Box 4.											
FY 13-14 Operation Fund Reserve	\$	690,980	\$	731,840	\$		Distribution payments (revenues) were higher than planned. The Bridges operate at a funding deficit so all revenues are spent when received.				
TOTAL FY 13-14 OPERATION FUND RESERVE	\$	690,980	\$	731,840	\$	(40,860)	Unspent - Percentage				

BOX 9 FY 14-15 MEASURE B OPERATION FUND RESERVE	
FY 14-15 Operation Fund Reserve	Bridges Operations

TOTAL FY 14-15	ć	724 167
OPERATION FUND RESERVE	Þ	734,167

SECTION 4: Measure B Undesignated Fund Reserve

The Undesignated Fund Reserve may be established to address transportation needs. Maximum 10% of annual revenue.

For previously identified, Undesignated Fund Reserves, funds should be use only after balances in the Planned Projects (Box 4) have been exhausted. Thereafter, if the agency needs to use this reserve, then report expenses in Box 8 and in Box 4.

To establish a new annual reserve, complete Box 11.

BOX 10											
MEASURE B UNDESIGNATED FUND RESERVE											
FY 13-14 PLANNED VS ACTUAL EXPENDITURES											
	Planned Undesignated FY 13-14	Actual Expenditures FY 13-14	Unspent Amount FY 13-14	Describe reason for fund balance & any funds reallocated to projects in Box 4.							
FY 13-14 Undesignated Fund Reserve	\$ 167,729	\$ 3,754	\$ 163,975	Measure B Audit Fees							
TOTAL FY 13-14 UNDESIGNATED FUND RESERVE	\$ 167,729	\$ 3,754	\$ 163,975	98% Unspent Percentage							

	BOX 11 14-15 MEASURE B SNATED FUND RESERVE	
FY 14 Undesignated F		Maintenance & Operations, Measure B Audit Fees
	TOTAL FY 14-15	\$ 180.099

UNDESIGNATED FUND RESERVE



Alameda County

MEASURE B CAPITAL FUND RESERVE EXPENDITURE TRACKING SUMMARY

Local Streets and Roads Program

This Form is automatically populated from Table 3. This is an informational summary of established Capital Fund Reserve Windows, adjustments, and expenditure timelines.

	Window Expires:	June 30, 2016
FY 13-16 Capital Fund Reserve Window		(End of FY 15/16)

Original Start Amount \$ 3,857,380

	FY 12-13	F	Y 13-14	1	FY 14-15	FY 15-16	Total
Last Year's Plan	N/A	\$	-	\$	-	\$ -	\$ -
Adjustment	N/A	\$	-	\$	-	\$ -	\$ -
Revised Plan	\$ 3,857,380	\$	-	\$	-	\$ -	\$ -

FY 13-16 Window										
Expenditure Summary										
Original Start	\$	3,857,380								
Spent in FY 12/13	\$	(3,857,380)								
Spent in FY 13/14	\$	-								
Spent in FY 14/15		TBD								
Spent in FY 15/16		TBD								
Remaining	\$	-								

FY 14-17 Capital Fund Reserve Window Window Expires: June 30, 2017 (End of FY 16/17)

Original Start Amount \$ 1,818,830

		FY 13-14	FY 14-15	FY 15-16	FY 16-17	Total
Last Year's Plan	\$	1,067,000	\$ 751,830	\$ -	\$ -	\$ 1,818,830
Adjustment	\$	(929,140)	\$ 929,140	\$ -	\$ -	\$ (0)
Revised Plan	Ś	137.860	\$ 1.680.970	\$ -	\$ -	\$ 1.818.830

FY 14-17 Window Expenditure Summary									
Spent in FY 13/14	\$	(137,860)							
Spent in FY 14/15		TBD							
Spent in FY 15/16		TBD							
Spent in FY 16/17		TBD							
Remaining	\$	1,680,970							

EVALUATION CONTRACTOR AND	Window Expires:	June 30, 2018
FY 15-18 Capital Fund Reserve Window		(End of FY 17/18)

Original Start Amount \$ 1,844,350

	FY 14-15		FY 15-16		FY 16-17		ı	FY 17-18	Total			
Identified Plan	\$	1,300,000	\$	544,350	\$	-	\$	-	\$	1,844,350		

FY 15-18 Window									
Expenditure Summary									
Original Start	\$	1,844,350							
Spent in FY 14/15		TBD							
Spent in FY 15/16		TBD							
Spent in FY 16/17		TBD							
Spent in FY 17/18		TBD							
Remaining	\$	1,844,350							

A	ALL WINDOW SUMMARY													
Ž		FY 12/13	FY 13/14	FY 14/15	FY 15/16	FY 16/17	FY 18/19	FY 19/20	Original		Expended		Remaining	
5		F1 12/13	FT 15/14	F1 14/15	F1 15/10	F1 10/17	F1 10/19			Amount		To Date		Balance
۱̈́Ξ	FY 13-16	-\$3,857,380	\$0	\$	60					3,857,380	\$	(3,857,380)	\$	-
e	FY 14-17		-\$137,860		\$1,680,970				\$	1,818,830	\$	(137,860)	\$	1,680,970
Sel	FY 15-18				\$1,84	4,350				1,844,350	\$	-	\$	1,844,350
~	FY 16-19					Future Potential	Reserve Window			TBD		TBD		TBD

